

The Path to Possibilities...

#### MEETING OF THE BOARD OF TRUSTEES

#### <u>Thursday, July 7, 2011 – 3:00 p.m.</u> <u>Isadore A. Shrager Boardroom</u>

#### Table of Contents

(1)	Agenda	Pages 2-3
(2)	Proceedings and Minutes of Decisions and Resolutions Meeting of June 2, 2011	Pages 4-13
(3)	Gifts and Grants	Pages 14-16
(4)	Minutes of the Student Outcomes Committee	Pages 17-130
(5)	Minutes of the Audit Committee	Pages 131-156
(6)	Minutes of the Business Affairs Committee	Pages 157-197

#########

### Community College of Philadelphia

The Path to Possibilities

#### MEETING OF THE BOARD OF TRUSTEES

#### AGENDA

<u>Thursday, July 7, 2011 – 3:00 p.m.</u> Isadore A. Shrager Boardroom

- (1) Executive Session
- (2) Consent Agenda
  - (a) Proceedings and Minutes of Decisions and Resolutions Meeting of June 2, 2011
  - (b) Gifts and Grants
  - (c) 2011-12 Property and Casualty Insurance Renewal Program
  - (d) Food Service Contract
  - (e) Contract Award, Anthony Biddle Contractors: Site Work and Drilled Caissons
  - (f) Change Orders for Bonnell, Mint, and West Buildings and Pavilion Building Projects
  - (g) Finance Audit
  - (h) Fire Science Audit
- (3) Report of the Chair
- (4) Foundation Report
- (5) Report of the President
  - (a) Institutional Effectiveness Data
- (6) New Business

Next Meeting: Thursday, September 1, 2011

3:00 p.m. – Isadore A. Shrager Boardroom M2-1

#### Future Committee Meetings:

Student Outcomes Thursday, July 7, 2011

1:30 p.m. – Room M2-34

Business Affairs Wednesday, September 21, 2011

9:00 a.m. – Isadore A. Shrager Boardroom

Audit Committee Tuesday, September 27, 2011

12:00 noon – Isadore A. Shrager Boardroom

**Upcoming Events:** 

In-Service Week August 29-September 2, 2011

PA Commission for Community September 22-23, 2011

Colleges – All-Trustee Assembly Hershey Lodge – Hershey, Pennsylvania

Foundation Annual Golf Tournament Monday, October 3, 2011

11:30 a.m. – Torresdale Frankford

Country Club

40th Annual ACCT October 12-15, 2011

Leadership Congress Dallas, TX

######################

## COMMUNITY COLLEGE OF PHILADELPHIA Proceedings of the Meeting of the Board of Trustees Thursday, June 2, 2011 – 3:00 p.m.

Present: Ms. Fernandez, presiding; Mr. Bergheiser, Mr. Blatstein, Ms. Cunningham, Ms.

Hernández-Vélez, Ms. Holland, Mr. Lassiter, Representative Roebuck, Ms. Sumners Rush, Ms. Vieira, Mr. Wetzel, Mr. White, Dr. Curtis, Ms. Bauer, Ms. Brown-Sow, Ms. DiGregorio, Ms. Garfinkle-Weitz, Dr. Gay, Dr. Hawk, Dr. Hirsch,

and Ms. Ray

#### (1) Consent Agenda – Board of Trustees

Ms. Fernandez asked for a motion on the following Consent Agenda:

- (a) Proceedings and Minutes of Decisions and Resolutions Meeting of May 5, 2011
- (b) Gifts and Grants
- (c) Proposed 2011-12 Student Activities, Athletics, and Commencement Budget
- (d) Humanities Audit
- (e) Mathematics Audit Update

Ms. Sumners Rush moved, with Mr. Bergheiser seconding, that the Consent Agenda be approved. The motion carried unanimously.

## (2) Report of the Business Affairs Committee of the Board Meeting of May 25, 2011

Mr. White reported that the Business Affairs Committee had met on May 25, 2011 and had a thorough discussion about the 2011-12 budget. He stated that the College was facing a difficult budget decision, and had come to the conclusion that a tuition and fee increase as well as the use of \$2.4 million of carry over funds were needed to balance the budget. Mr. White stated that Dr. Hawk would review the key components of the 2011-12 budget.

At the request of Mr. White, Dr. Hawk presented a slide presentation of the 2011-12 budget. He reviewed the revenue patterns through 2011-12; the major expense assumptions; and the key programmatic initiatives that will be included in the budget plan.

Regarding the use of \$2.4 million of carry over funds, Ms. Holland asked about strategies to replace the carry over funds. Dr. Curtis stated that the College has always implemented a long term financial planning model where we build up carry over funds and use the carry over funds to stabilize the budget during difficult years. Dr. Curtis stated that the College will endeavor to use future years' surpluses to restore any carry over funds used during the last

fiscal year. He stated that staff will continue to manage the budget aggressively during the year in an effort to reduce the use of carry over funds.

In answer to a question regarding the preservation of the core academic and support services to students during tight budget constraints, Dr. Curtis stated that in the budget planning process, staff have kept a primary focus on preserving support for students and improving student outcomes.

After discussion, Mr. White stated that the Business Affairs Committee was recommending that the Board approve the increase in tuition from \$128 to \$138 per credit, the increase in distance learning fee from \$30 to \$35 per course, and the increase in course fees for high cost courses effective September 2011.

Mr. Wetzel moved, with Mr. Bergheiser seconding, that the Board approve the increase in tuition, distance learning fee, and the increase in course fees for high cost courses as outlined above. The motion carried unanimously.

Mr. White stated that the Business Affairs Committee was recommending that the Board approve the 2011-12 budget.

Ms. Hernández Vélez moved, with Ms. Cunningham seconding, that the Board approve the 2011-12 budget. The motion carried unanimously.

#### (3) Nominations of Board Officers for 2011-12

Ms. Cunningham, chair of the Nominating Committee for Board Officers, reported that members of the Board had been duly notified of the nominating period. She stated that she had received six self nominations. Ms. Cunningham stated that the Committee will interview candidates and agree on a slate for Board Officers which will be presented at the September 1, 2011 Board meeting. She stated that the vote for the slate will be by secret ballot.

Ms. Cunningham opened the nominations. She stated that Ms. Dorothy Sumners Rush had nominated herself for Secretary of the Board. A second was needed for the nomination. Mr. Wetzel seconded the nomination.

Ms. Cunningham reported that she had received three self nominations for vice chair of the Board: Mr. Blatstein, which was seconded by Mr. White; Representative Roebuck, which was seconded by Mr. Bergheiser; and Mr. Wetzel, which was seconded by Ms. Sumners Rush.

Ms. Cunningham reported that she had received two self nominations for chair of the Board: Ms. Fernandez, which was seconded by Ms. Hernández Vélez, and Mr. White, which was seconded by Mr. Lassiter.

Ms. Cunningham asked if there were further nominations for Board officers. Hearing none, Ms. Cunningham declared the nominations for Board officers closed.

#### (4) Report of the Chair

#### (4a) Reception Honoring Former Members of the Board

Ms. Fernandez reported that the reception honoring outgoing Trustees took place on May 5, 2011. Ms. Cohen and Ms. Glickman attended. She stated that in honor of the outgoing Trustees—Rhonda Cohen, George Davis, Sallie Glickman, and Marcellette Wise Ellison—and to recognize their generous service and contributions to the College, the Community College Foundation will award a \$500 tuition scholarship to a student who demonstrates community leadership/involvement through membership in a College-sponsored club or organization. The student must also demonstrate academic achievement, with a minimum of 3.25 grade point average.

#### (4b) Commencement

Ms. Fernandez reported that Commencement took place on May 7, 2011. She thanked Ms. Holland, Mr. Honickman, Mr. Lassiter, and Ms. Sumners Rush for attending. She congratulated Dr. Hirsch and his staff on the efficiency of the Commencement Ceremony.

#### (4c) <u>Year-End Activities</u>

Ms. Fernandez thanked the following members of the Board who represented the Board at the following year-end activities: Mr. Johnson at the Nurses Pinning Ceremony, and Ms. Holland at the Academic Awards Ceremony. Both events were held on May 6, 2011.

Ms. Fernandez reported that the Classified/Confidential Luncheon took place on May 11, 2011. She stated that she had the pleasure of representing the Board at the event. Ms. Fernandez stated that the luncheon recognized employees' years of service as well as employee of the month and year.

#### (4d) August Board Meeting

Ms. Fernandez recommended that the August 4, 2011 Board meeting be cancelled. She stated that the next meeting of the Board will be held on September 1, 2011. The Board agreed with the recommendation.

#### (5) <u>Foundation Report</u>

Mr. Wetzel reported that the Foundation Board met on May 12, 2011. He stated that following the meeting, the Foundation hosted a reception recognizing scholarship donors and scholarship recipients.

Mr. Wetzel reported that as of May, \$9.5 million has been raised for the Expanding Possibilities Campaign. He stated that there are a few significant gifts pending, and staff were confident that the \$10 million goal will be achieved.

Mr. Wetzel reported that the Honickman-Downs Challenge to the Board of Trustees and the Foundation Board still needs to be met. Approximately \$50,000 in additional donations has been raised, but need more to meet the \$100,000 goal. Mr. Wetzel encouraged members of the Board who have already made a gift to consider increasing their gift.

Mr. Wetzel reported that a "Party with a Purpose" was co-hosted by Lita and Stanley Cohen and Stephen and Janet Mullin on May 11, 2011. Over 70 people attended to learn about the College and why their support was needed.

Mr. Wetzel reported that as of May 24, 2011, the Annual Fund has raised a total of \$103,159. Five trustees have given gifts to the Annual Fund totaling \$16,300. Mr. Wetzel encouraged members of the Board who have not made their Annual Fund gift to do so as the Annual Fund Campaign ends on June 30, 2011.

Mr. Wetzel reported that the 4<sup>th</sup> Annual Pathways Awards Breakfast is scheduled for June 7, 2011 at 8:00 a.m. at the Union League. This year's recipient of the Bonnell Award is Ms. Jane G. Pepper, past president of the Pennsylvania Horticultural Society.

Mr. Wetzel reported that the Foundation's Golf Tournament is scheduled for October 3, 2011 at the Frankford/Torresdale Country Club.

#### (6) Report of the President

#### (6a) <u>Pell Resolution</u>

Dr. Curtis presented a Resolution (see <u>Annex A</u>) for Board approval outlining advocacy efforts to ensure that the Federal Pell Grant Program for college students remains strong. He stated that the Resolution would be sent to Pennsylvania state senators and the Philadelphia legislative delegation. Dr. Curtis reminded the Board about other efforts underway to keep Pell strong.

After discussion, Mr. Wetzel moved, with Ms. Hernández Vélez seconding, that the Board approve the Resolution. The motion carried unanimously.

#### (6b) Resolution for Richard Downs

Dr. Curtis presented a Resolution (see <u>Annex B</u>) for Board approval recognizing the contributions made to the College by Mr. Richard S. Downs, a member of the College's Foundation Board of Directors. He stated that Mr. Downs is a graduate of the first class of the College, chairs the Audit Committee, and has been involved in raising funds for the College's

capital campaign. Dr. Curtis stated that Mr. Downs is stepping down from the Foundation Board.

Ms. Sumners Rush stated that Mr. Downs is a great person who has been extremely committed to the College and our students.

Ms. Holland moved, with Mr. Lassiter seconding, that the Board approve the Resolution. The motion carried unanimously.

#### (6c) On-Campus Events

Dr. Curtis reported that the Gateway to College Graduation took place on May 19, 2011. He stated that the program is geared to high school dropouts who have a desire to get back on track and earn a high school diploma. Dr. Curtis stated that students not only have a second chance to earn a high school diploma, but participants also earn college credits toward an associate's degree or certificate. He stated that 15 students graduated, and that the event was well attended by family and friends.

Dr. Curtis reported that the Nurses Pinning Ceremony was held on May 6, 2011. Dr. Bonnell, founding president of the College, attended the ceremony. He thanked Mr. Johnson for attending the event.

#### (7) <u>New Business</u>

No new business was discussed.

#### (8) Next Meeting

The next meeting of the Board of Trustees is scheduled for Thursday, July 7, 2011 at 3:00 p.m. in the Isadore A. Shrager Boardroom.

The meeting adjourned at 4:20 p.m.

#### COMMUNITY COLLEGE OF PHILADELPHIA BOARD OF TRUSTEES

#### RESOLUTION

Urging legislators to take all necessary steps to ensure that the federal Pell grant program for college students remains strong, whole and financially sound so that it may continue to help millions of Americans afford college.

WHEREAS, Community colleges educate, train and prepare nearly half of all undergraduates in America, and more than 40 percent of those undergraduates are the first in their generation to have attended college, according to the American Association of Community Colleges; and

WHEREAS, Community College of Philadelphia has served more than 630,000 students since opening its doors in 1965; and

WHEREAS, Studies, such as a June 2010 report by the Georgetown University Center on Education and the Workforce, indicate postsecondary education will be a minimum prerequisite of employers seeking to hire trained personnel, and that "by 2018, we will need 22 million new workers with college degrees;" and

WHEREAS, The federal Pell grant program has for nearly four decades been a reliable source of funding that today is the most substantial source of financial aid for community college students, many of whom would be unable to afford college without it; and

WHEREAS, There were 13,408 Pell grant recipients at Community College of Philadelphia in 2009-2010, with each recipient receiving on average a \$3,040 Pell grant, according to the Pennsylvania Commission for Community Colleges; and

WHEREAS, A total of \$40.76 million in Pell grants were awarded to Community College of Philadelphia students in 2009-2010, according to the Pennsylvania Commission for Community Colleges; and

WHEREAS, A total of \$192 million in Pell grants were awarded to students attending Pennsylvania's 14 community colleges in 2009-2010, according to the Pennsylvania Commission for Community Colleges; now, therefore, be it

RESOLVED, THAT THE BOARD OF TRUSTEES OF COMMUNITY COLLEGE OF PHILADELPHIA, Urges national, state and local legislators to do all in their power to ensure that the federal Pell grant program for college students remains strong, whole and financially sound so that it may continue to help millions of Americans afford college.

Varsovia Fernandez, Chair Board of Trustees

Annex B to Board Proceedings of 6/2/11

#### Special Recognition of Richard S. Downs

WHEREAS, Richard S. Downs enrolled at Community College of Philadelphia in 1965 and was a member of its first graduating class in 1967; and

WHEREAS, Mr. Downs has served as a Community College of Philadelphia faculty member in the Accounting department; and

WHEREAS, Richard S. Downs established the Dr. Edward Anderson Student Scholarship, the College's first scholarship endowment, to honor a Community College of Philadelphia professor who had a profound impact on his life; and

WHEREAS, Richard S. Downs joined the Community College of Philadelphia Foundation Board in 1995 as one of the inaugural members and demonstrated a strong commitment to the Board by consistently advocating on behalf of the College and its students; and

WHEREAS, Mr. Downs has made mentoring students at Community College of Philadelphia a priority; and has devoted an extraordinary amount of time to the College and has sought to advocate, encourage, support, and assist the College in building its educational capacities; and

WHEREAS, Mr. Downs' strong philanthropic leadership earned him the first *Philanthropist Alumni Award* from the Community College of Philadelphia.

THEREFORE BE IT RESOLVED, on this day, Thursday, May 5, 2011, that the Community College of Philadelphia Board of Trustees formally recognizes Richard S. Downs for his dedication and service to Community College of Philadelphia and expresses its thanks, admiration and appreciation.

Varsovia Fernandez, Chair
Board of Trustees

Dorothy Sumners Rush, Secretary
Board of Trustees

# COMMUNITY COLLEGE OF PHILADELPHIA Meeting of the Board of Trustees Thursday, June 2, 2011 – 3:00 p.m. MINUTES OF DECISIONS AND RESOLUTIONS

Present: Ms. Fernandez, presiding; Mr. Bergheiser, Mr. Blatstein, Ms. Cunningham, Ms.

Hernández-Vélez, Ms. Holland, Mr. Lassiter, Representative Roebuck, Ms. Sumners Rush, Ms. Vieira, Mr. Wetzel, Mr. White, Dr. Curtis, Ms. Bauer, Ms. Brown-Sow, Ms. DiGregorio, Ms. Garfinkle-Weitz, Dr. Gay, Dr. Hawk, Dr. Hirsch,

and Ms. Ray

#### (1) Consent Agenda – Board of Trustees

The Board approved the following Consent Agenda:

- (a) Proceedings and Minutes of Decisions and Resolutions Meeting of May 5, 2011
- (b) Gifts and Grants
- (c) Proposed 2011-12 Student Activities, Athletics, and Commencement Budget
- (d) Humanities Audit
- (e) Mathematics Audit Update

## (2) Report of the Business Affairs Committee of the Board Meeting of May 25, 2011

The Business Affairs Committee met on May 25, 2011.

The Board approved the increase in tuition from \$128 to \$138 per credit, the increase in distance learning fee from \$30 to \$35 per course, and the increase in course fees for high cost courses effective September 2011.

The Board approved the 2011-12 budget.

#### (3) Nominations of Board Officers for 2011-12

Nominations for Board officers were conducted. Ms. Dorothy Sumners Rush nominated herself for secretary of the Board. Mr. Wetzel seconded the nomination.

There were three self nominations for vice chair of the Board: Mr. Blatstein, seconded by Mr. White; Representative Roebuck, seconded by Mr. Bergheiser; and Mr. Wetzel, seconded by Ms. Sumners Rush.

There were two self nominations for chair of the Board: Ms. Fernandez, seconded by Ms. Hernández Vélez, and Mr. White, seconded by Mr. Lassiter.

#### (4) Report of the Chair

#### (4a) Reception Honoring Former Members of the Board

The reception honoring outgoing Trustees took place on May 5, 2011.

#### (4b) Commencement

Commencement took place on May 7, 2011.

#### (4c) Year-End Activities

The following members of the Board represented the Board at the following year-end activities: Mr. Johnson at the Nurses Pinning Ceremony, and Ms. Holland at the Academic Awards Ceremony.

The Classified/Confidential Luncheon took place on May 11, 2011.

#### (4d) August Board Meeting

The August 4, 2011 Board meeting is cancelled.

#### (5) Foundation Report

The Foundation Board met on May 12, 2011.

As of May, \$9.5 million has been raised for the Expanding Possibilities Campaign.

The Honickman-Downs Challenge to the Board of Trustees and the Foundation Board still needs to be met. Approximately \$50,000 in additional donations has been raised, but need more to meet the \$100,000 goal.

A "Party with a Purpose" was co-hosted by Lita and Stanley Cohen and Stephen and Janet Mullin on May 11, 2011.

As of May 24, 2011, the Annual Fund has raised a total of \$103,159.

The  $4^{th}$  Annual Pathways Awards Breakfast is scheduled for June 7, 2011 at 8:00 a.m. at the Union League.

The Foundation's Golf Tournament is scheduled for October 3, 2011 at the Frankford/Torresdale Country Club.

#### (6) Report of the President

#### (6a) Pell Resolution

The Board approved a Resolution urging national, state and local legislators to do all in their power to ensure that the Federal Pell Grant Program remains strong.

#### (6b) Resolution for Richard Downs

The Board approved a Resolution recognizing Mr. Richard S. Downs, member of the Foundation Board of Directors, for his commitment and dedication to the College.

#### (6c) On-Campus Events

The Gateway to College Graduation took place on May 19, 2011.

The Nurses Pinning Ceremony took place on May 6, 2011.

#### (7) <u>New Business</u>

No new business was discussed.

#### (8) Next Meeting

The next meeting of the Board of Trustees is scheduled for Thursday, July 7, 2011 at 3:00 p.m. in the Isadore A. Shrager Boardroom.

The meeting adjourned at 4:20 p.m.

Community College of Philadelphia					
		Institutional Advance		_	
	Record of G	rants and Gifts to the	College		
July 2011					
SUMMARY					
	Prior Balance	Current Month	Year-to-Date	Grant Goal	
Total Grant Dollars		\$769,987.00	\$769,987.00	\$ 7,000,000.00	
Total Number of Grants		5	5		
Total Gift Dollars		\$60.19	\$60.19		
Total Number of Gifts		1	1		
Summary by Grant Type:					
Corporation					
Foundation		\$535,000.00			
Federal		\$234,987.00	\$234,987.00		
State					
Local					
Other					
GRANT TOTAL		\$769,987.00	\$769,987.00		
Summary by Gift Type:					
	Prior Balance	Current Month	Year-to-Date		
Gift					
Gift-in-Kind		\$60.19	\$60.19		
GIFT TOTAL		\$60.19	\$60.19		

#### COMMUNITY COLLEGE OF PHILADELPHIA

Office of Institutional Advancement

Monthly Summary of Grants and Gifts to the College

July 2011

#### **Federal Grants**

The United States Department of Transportation has funded the one-year Dwight David Eisenhower Community College Fellowship Program grant for \$25,000. The objective of the Dwight David Eisenhower Community College Fellowship Program is to attract qualified students to the field of transportation and research, and advance transportation workforce development. Funding will provide tuition and/or stipends for five full-time students interested in pursuing a career or furthering their education in the transportation industry. The Fellowship pays part of the students' tuition and facilitates a transportation research project.

U.S. Department of Commerce National Institute of Standards and Technology has funded the 17-month Philadelphia Freedom Rings Laptop Program grant for \$209,987. The College will conduct 200 sections of computer literacy training to a maximum of 4,000 residents of Philadelphia, develop a Train-the-Trainer curriculum, and offer 10 courses of Train-the-Trainer training to a maximum of 150 individuals. This work is part of the Sustainable Broadband Adoption grant received by the Greater Philadelphia Urban Affairs Coalition.

#### **Foundation Grants**

The Ambrose Monell Foundation has funded year two of the two-year Student-Faculty International Fellows Program grant for \$25,000. This grant will continue the Student-Faculty International Fellows Program which supports student scholarship, faculty travel, and professional development under the direction of the College's new Center for International Understanding. Funding will enable the College to increase its study abroad opportunities and also use study abroad to draw students to courses with international content, whether in foreign languages, anthropology, history, political science, literature, or business.

The Foundation to Promote Open Society has funded the two-year Project Achieve grant for \$500,000. The purpose of Project Achieve is to provide intensive and intrusive support to 300 first-time in college at-risk African-American males to assist them in achieving their educational goals through a summer transition program, learning communities, academic support, support coaches, peer mentoring and family engagement.

The Samuel S. Fels Fund has funded the one-year Re-Entry Support Project for \$10,000. Funding will enable the College to supply computer technology to inmates participating in the Cambria College Program. Access to computer training and the ability to use computers to complete coursework will provide students with valuable, marketable skills that will assist them in transitioning to postsecondary education and ultimately employment upon release from incarceration.

#### **Individual Gift**

John Jones, an employee of the College, donated six books to the College Library, valued at \$60.19.

#### COMMUNITY COLLEGE OF PHILADELPHIA

## STUDENT OUTCOMES COMMITTEE OF THE BOARD OF TRUSTEES

#### MINUTES Thursday, June 2, 2011 1:30 p.m. – M2-34

Presiding: Ms. Stacy Holland

**Present:** Ms. Helen Cunningham, Dr. Stephen Curtis, Ms. Varsovia Fernandez,

Dr. Judith Gay, Dr. Samuel Hirsch, Mr. Chad Lassiter, Dr. James

Roebuck, Ms. Dorothy Sumners Rush

Guests: Dr. Linda Hansell, Ms. Marian McGorry, Ms. Kathy Smith, Mr. Wayne

Williams

#### (1) Executive Session

No Executive Session was held.

#### (2) Public Session

(a) Approval of the Minutes of May 5, 2011 The minutes were accepted.

#### (b) Finance Audit (Action Item)

Dr. Gay gave a brief introduction to the Finance Audit. She stated that the audit was one of three that was facilitated by an outside auditor, Dr. Gary Rizzo. Dr. Rizzo is the former Vice President for Academic Affairs at Reading Area Community College. While the audit does not make a single recommendation, Dr. Gay stated that it seems clear that there are strong reasons to discontinue the program, including that students are not employable in the field of finance with an associate's degree. Dr. Gay said the Department Head, Mr. Williams, would elaborate on the information in the audit. Mr. Williams discussed differences between finance, accounting and economics as disciplines. He agreed that jobs in the field require more than an associate's degree. Students who are currently in the finance curriculum can move to either the business curriculum or the business administration curriculum. He also stated that every business student should be exposed to finance and accounting in addition to business courses. Dr. Roebuck asked about efforts to help students understand the relationship between major and possible careers. Mr. Williams and Ms. McGorry mentioned efforts that are occurring to help students make those links, including orientation, advising and the creation of an International Business

Society at the College. Ms. Holland mentioned that there are two ways to help students make the connect ion - the curriculum and career exposure. There was a discussion by Board members about the timing of discontinuing the Finance Program. Ms. Cunningham said students should not enter a program if there are no jobs associated with the degree.

**Action:** The Student Outcomes Committee of the Board agreed to recommend the following to the Board of Trustees:

- 1. Accept the Finance Audit and eliminate the Finance Program effective with the spring 2012 semester.
- 2. There must be a phase out plan for the program.
- 3. Students who applied to the program for fall 2011 must be counseled about their options.

#### (c) Fire Science Audit (Action Item)

Dr. Gay gave an introduction to the Fire Science Program. Fire Science is a small program with no full time faculty. All of the faculty have extensive experience in the field and the program is supported locally. Philadelphia firefighters who complete the program receive credit toward promotion and students can transfer to a bachelor's degree completion program at Holy Family University.

Ms. Fernandez asked whether students are aware of career options in less traditional jobs such as in the nuclear industry. Ms. Smith said that topic and other recommendations in the audit will be discussed with the Advisory Committee at a fall 2011 meeting. Board members discussed ideas to strengthen the program including working with Corporate Solutions, marketing, and refining the Program's enrollment management plan. Mr. Lassiter recommended that the Advisory Committee be expanded. He suggested identifying someone from the U.S. Department of Emergency Preparedness. Dr. Curtis asked whether students have difficulties with attending classes because of their work schedules. Ms.Smith said the Fire Department has been very accommodating. Ms. Sumners Rush stated that the recommendations in the audit and the timeframe are good.

**Action:** The Student Outcomes Committee of the Board agreed (with one abstention) to recommend the following to the Board of Trustees: Accept the Fire Science Audit and recertify the Fire Science Program for five years.

#### (d) Career Services Administrative Audit (Information Item)

Dr. Hirsch provided a brief overview of the Career Services Administrative Audit and highlighted the recommendations.

Ms. Holland asked, based on prior discussions, if Committee members felt there was a need to have administrative audits presented to the Committee since there are no actions for the Committee to take. The Committee agreed that there was no need to present administrative audits in the future.

#### **Next Meeting**

The next meeting of the Student Outcomes Committee is scheduled for **Thursday**, **July 7**, **2011** at **1:30 p.m**. in M2-34.

#### **Attachments**

Minutes of June 2, 2011 Finance Audit Fire Science Audit Career Services Administrative Audit

#### COMMUNITY COLLEGE OF PHILADELPHIA

## STUDENT OUTCOMES COMMITTEE OF THE BOARD OF TRUSTEES

#### MINUTES Thursday, May 5, 2011 1:30 p.m. – M2-34

Presiding: Ms. Stacy Holland

**Present:** Dr. Stephen Curtis, Ms. Varsovia Fernandez, Dr. Judith Gay, Dr. Samuel

Hirsch, Ms. Dorothy Sumners Rush,

**Guests:** Dr. Ron Jackson, Dr. Sharon Thompson, Mr. David Watters, Mr. Brenton

Webber

#### (1) Executive Session

No Executive Session was held.

#### (2) Public Session

(a) Approval of the Minutes of March17, 2011
The minutes were accepted.

## (b) Proposed 2011-12 Student Activities, Athletics, and Commencement Budget (Action Item)

Dr. Hirsch introduced Dr. Ron Jackson, Dean of Students and Mr. David Watters, Assistant Dean of Students/Director of Student Life. Mr. Watters provided an overview of the proposed 20010-11Budget for Student Activities, Athletics, and Commencement. Dr. Hirsch referenced the recently revised College Policies and Procedures Memorandum No. 211 which outlines guidelines for the use of Student Activities funds. The following budget information and explanation were provided:

Revenue Sources (FY12 Proposed)
General College Fee: \$1,638,254
Revenue from Activities: \$165,000
Net Profits from Bookstore/Cafeteria: \$545,568 (11.4% increase over FY11)
Graduation Fee: \$54,000

(FY11 Revised)
(0.22% increase over FY11)
(41% increase over FY11)
(1.05% increase over FY11)

- Net increase of \$129,674 over FY11Approved (5.4%)
- Net increase of \$32,649 over FY11 Revised (1.4%)

#### **Budget Lines**

Percentages	Guidelines	FY11	FY12
<del>-</del>			_
Student Publications	10%	9.7%	10.0%
Campus Programming	15%	14.7%	13.9%
Performing Arts	5%	2.4%	3.2%
Student Support	15%	18.3%	17.9%
Student Lead./Invovl.	15%	15.0%	15.0%
Athletics	35%	35.0%	35.0%
Contingency	<u>5%</u>	<u>5.0%</u>	5.0%
· · · · · ·	100%	100.1%	100.0%

#### Individual Budget Lines

The overall 5.4% increase in the Budget (over Approved FY11) is accomplished by a small increase in the enrollment projections (74 FTEs); a higher return on Auxiliary Profits (Cafeteria losses offset by Bookstore Profits); and higher projection on Activities Fees. The overall 1.4% increase (over Revised FY11) again is due largely to Auxiliary Profits and increase in Student Activities revenue.

There is a decrease in the amount of funds available for the Programming Lines (those lines within the percentage guidelines). This is a result of two issues: 1) moving the funding of First Year Student Success programs out of the percentage guideline structure and increasing the total budget for these programs by 165% in order to fully fund; and 2) a net increase of \$102,900 in the staff salary/fringe benefit costs by moving the funding of two classified positions into this budget. This results in a decrease of approximately 14.5% or \$153,226 for use in programming lines.

In general, no major changes to the budget lines are being proposed. Most individual lines and sections of the budget are being proposed with modest increases which maintain the current structures.

One programmatic line change is being proposed. The "Co-Curricular Cultural and Educational Trips" line is being moved from the "Campus Programming" section to the "Student Support" section. Essentially, the Co-Curricular programming line is replacing the First Year Student Success (New Student Orientation) budget line in that section.

In addition to the increase in First Year Student Success funding mentioned above, two other individual programming lines are being increased: Regional Center Programming in the "Campus Programming" section and the Spoken Word line in the Performing Arts section.

<u>Staff</u> (48.7% of funds; up from 47% in FY11) (Increase of \$102,900)

There is a slight increase\_in the percentage of funds, as compared to current year budget, due to: fringe benefit increases; two classified positions added to budget; and one position salary lowered due to anticipated new hire. The increase in net overall staff salaries reflects the full-year funding of all positions in Student Life and Athletics in this budget. This includes both salaries and full cost of all fringe benefits.

<u>Student Publications</u> (Guideline - 10%; Actual - 10%) (Decrease of \$11,762; 11.6%)

There is minimal impact on current programmatic levels. Level funding for *Vanguard* and slight decreases in three literary magazines and Student Handbook. Discussions have begun with three literary magazines to lower overall cost while maintaining unique character of each publication. Student Handbook is being funded at level of prior years' actual costs. Have elected to maintain version of current handbook and to not rely solely on on-line version. Student input overwhelmingly was to maintain hard-copy book.

<u>Campus Programming</u> (Guideline - 15%; Actual – 13.9%) (Increase of \$10,000)

Increase in funding of Regional Center programming. With the establishment of full-time staff member overseeing programming, increase is warranted to serve all three Centers. Other programming lines level-funded. Co-curricular programming was removed from this section.

Performing Arts (Guideline – 5%; Actual 3.2%) (Increase of \$4,000)

Increase from 2.4% to 3.2% of programmatic budget. The increase reflects the proposed addition of a "Spoken Word" performing arts group. Slight decrease in support for Jazz Band but will have no programmatic impact. The Musical Events line is used to pay for BMI/SESAC/ASCAP royalties.

<u>Student Support</u> (Guideline – 15%; Actual 17.9%) (Decrease of \$3,090)

New Student Orientation, renamed First Year Student Success, is now removed from this section. Only Co-Curricular programming is reduced slightly; all other program lines level funded. "Health & Wellness Programs": This line covers student medical costs associated with P&P 308.

<u>Student Leadership and Involvement</u> (Guideline – 15%; Actual 15%) (Decrease of \$23,012 or 14.6%)

To maintain 15% guideline, budget decrease is necessary. This section funds Student Government Association, Phi Theta Kappa, all clubs and organizations.

Athletics (Guideline 35%; Actual 35%) (Decrease of \$53,694 or 14.6%)

This decrease is the largest overall in whole dollars as this section is 35% of total budget. Virtually all costs associated with a particular sport are charged to their individual accounts – coaches, uniforms, supplies, travel, officials, etc. The largest decreases in Athletics are proposed for "Athletic Equipment," "Co-Ed Intramurals," and "General Athletics Support." These three lines absorbed 61% of the overall reduction. Minor reductions in individual sports' lines will be accommodated.

Contingency (Guideline - 5%; Actual – 5%) (Decrease of \$7,668)

Decrease due to maintain 5% guideline. Also, switched from 50% each to Student Life and Athletics to 65% Student Life and 35% Athletics to mirror percentage guidelines.

#### **Child Care and Commencement**

Maintained current year funding for each budget line.

The Child Care budget is needed as a contingency for any charges that might be needed that are not covered with management contract or are beyond routine institutional costs (housekeeping, maintenance, etc.)

Commencement budget covers most graduation-related expenses and the May ceremony expenses: student cap/gowns, honor cords/ribbons, printing of programs, hall rental and event production costs.

Dr. Curtis and Ms. Holland questioned the higher auxiliary profits. Mr. Watters responded that it is anticipated auxiliary profits will increase due to the expanded food service in the new Pavilion Building. Dr. Curtis commented that there is the potential for the revised 2010-11 budget to be higher at the end of the year. Dr. Hirsch responded that if revenues are higher than anticipated the budget is revised. Ms. Holland asked what happens to the funds if money is left over at the end of the year. Mr. Watters responded that the remaining balance is placed into the quasi-endowment fund.

Ms. Holland recommended that the budget reflect the difference of total revenues and expenditures for comparison purposes. Mr. Watters agreed that that would be helpful and will be incorporated in next year's budget.

**Action:** Ms. Sumners Rush moved and Ms. Fernandez seconded the motion that the Student Outcomes Committee of the Board recommend to the full Board approval of the proposed 2011-12 Budget for Student Activities, Athletics, and Commencement. The motion was unanimously approved.

#### (c) Humanities Audit (Action Item)

The members of the Student Outcomes Committee of the Board reviewed the audit of the Liberal Arts – Humanities Option Audit. Two major issues in the curriculum are low enrollment and persistence. Dr.Thompson stated that to some extent students do not understand Humanities as a degree option; students who are interested in Humanities tend to go into the Honors Program or International Studies.

**Action:** After discussion, the Student Outcomes Committee of the Board agreed to recommend the following to the Board of Trustees:

- 1. Accept the Audit of the Liberal Arts Humanities Option Program.
- 2. Close the program effective 2012-2013.
- 3. Require that a plan for the phase out of the program be developed and implemented such that there is minimal or no negative impact on students.

#### (d) Mathematics Audit Follow-up Report (Action Item)

Members of the Student Outcomes Committee of the Board discussed the required Follow-up Report to the 2010 Mathematics Program Audit with Department Head Brenton Webber. Ms. Holland asked Mr. Webber which of the audit recommendations he considers to be priorities for the department. Mr. Webber identified enrollment management as the first priority. He stated that the program has fewer than two dozen students. The low number of majors is making it difficult to offer Math 263 in particular because it is only required in the major. The second priority is teaching and learning. Mr. Webber stated that he is exploring how to address this recommendation from the audit. Ms. Sumners Rush stated that the Committee expects a complete audit follow-up report by December 2011. Mr. Webber stated that he understands that the audit update submitted is not complete.

**Action:** The Student Outcomes Committee of the Board agreed that they need to have a complete report by December 2011.

#### **Next Meeting**

The next meeting of the Student Outcomes Committee is scheduled for Thursday, **June 2, 2011** at **1:30 p.m**. in M2-34.

#### **Attachments**

Minutes of May 5, 2011 Summary of Proposed 2011-12 Budget – Table VII-A Detailed Proposed 2011-12 Budget – Table VII-B Humanities Audit Mathematics Audit Update

#### Community College of Philadelphia

Academic Program Audit: Finance Program

Division of Business and Technology

Author: Gary E. Rizzo, Ph.D. (Auditor)

Contributors: Linda Hansell, Ph.D., Acting Director, Academic Assessment and Evaluation Marian E. McGorry, Assistant Dean Wayne W. Williams, Department Chair

April 29, 2011

#### **Table of Contents**

I. Executive Summary	3
II. Program	4
III. Faculty	12
IV. Outcomes and Assessment	13
V. Student Profile	14
VI. Resources.	21
VII. Demand and Need for the Program	22
VIII. Operating Costs and Efficiency	24
IX. Findings and Recommendations	25
Appendices	
A. Report of Minority Finance Fellow 2006      B. Comments from Student Evaluations      C. Economic Modeling Specialists, Inc      D. Strategic Plan 2008 – 2012 Strategic Direction I and II	36 44
2. State gie i ian 2000 2012 State gie Direction i and ii	то

#### I. Executive Summary

The Finance Program at the Community College of Philadelphia was initiated in 1969-70 in response to the need for personnel to work in the finance and insurance industries in the Greater Delaware Valley. The goals of the program were to provide both a terminal degree with career options and a transfer option for the student to pursue the baccalaureate. Changes in the field and in business hiring practices have indicated that the current requisite education needed for entry level positions in the finance field is the Baccalaureate degree and not the Associate degree.

The program was audited in 1997 with several recommended changes to courses in terms of titles and content. Since the 1997 audit, changes were made to the program in 2003, 2008 and 2009. Currently four courses are required that relate directly to Finance. However, the program maintains the same goals of terminal degree and transfer.

Data shows that students taking the Finance courses as well as Finance majors are, for the most part, satisfied with their experience. There is, however, stagnant enrollment in majors and in graduates. The program has experienced outside pressures for students to obtain the baccalaureate for entry level positions, and the difficulty of transferring courses to senior level universities for the baccalaureate degree.

The Finance program is just beginning to address course and program assessments to meet the requirements from the Middle States Commission on Higher Education (MSCHE) for better and ongoing assessments.

It is the recommendation of this Auditor that the College consider the following:

- 1. The College delete the Finance Program from its program offerings.
- The College eliminate Finance as a stand-alone AAS degree and makes it a program option/concentration within the Business/Business Administration AA program.
- 3. If the Finance program is to continue as an option in the Business/Business Administration program, revisions must be made to align it more closely with Temple or another regional baccalaureate program. It is recognized that Temple's AACSB accreditation makes this a very difficult, if not a seemingly impossible task.
- 4. The College identify several area 4-year colleges, or colleges in relatively close proximity to CCP that have a Finance program and are not members of AACSB to provide CCP students with more viable transfer options. Failure to take this step decreases the viability of the transfer option and puts both students and the program in serious jeopardy.
- 5. The College develop a credit course in Personal Finance.
- 6. The College offer a proficiency certificate that emphasizes personal finance.
- The program faculty and the Office of Academic Assessment and Evaluation continue assessments at the course, program and institutional level, using this information to support program change, as well as being in compliance with MSCHE.

#### II. Program

#### A. Mission of the Program

The Finance curriculum leads to an Associate in Applied Science (AAS) degree. This curriculum provides a strong business background with special focus on financial analysis. Completion of this curriculum will prepare students for positions as branch bank manager, consumer loan office manager, analyst, statistical assistant in a securities office, or other positions in the banking, security, investment and loan business.

#### B. Major Goals of the Program

The original goal of the Finance Program was to give students sufficient skills to enter the labor force in the Finance field. While the program is an AAS program and not designed for or intended to transfer, students who were registered in the program did transfer to a baccalaureate degree program. The major goals of the program align with the College's mission by ensuring that it addresses heightened curiosity and active interest in Finance. The course sequencing builds upon the student's ability to pursue paths of inquiry since the degree requirement ensures that in addition to the required finance courses, there is exposure to management, marketing, accounting and technology issues built into the curriculum. Study of Finance is quite rigorous and presents intellectual challenges. The completion of the program affords the student the satisfaction of accomplishment upon degree completion. Ultimately, degree recipients are more informed citizens who can positively contribute to the city of Philadelphia and beyond.

The Finance program has the following Student Learning Outcomes. Upon completion of the Finance program, graduates will be able to:

- Demonstrate an understanding of the conceptual framework for why markets exist.
- Demonstrate an understanding of the role of federal regulations and financial institutions in the market.
- Consider and interpret risk in investments and examine the theory of portfolio construction and the efficient markets theory.
- Communicate effectively with customers and other financial professionals orally and in writing.

Assessments of student outcomes have not been completed as of the date of this audit. Learning outcome assessments will take place over the next two years in concert with the institution-wide assessment initiative. Currently, faculty use homework assignments, exams, written assignments and group assignments that incorporate collaborative learning to reinforce the subject matter.

#### C. History of the Finance Program

The Finance Program was initiated in 1969 – 1970 in response to the need for personnel to work in the finance and insurance industries in the Greater Delaware Valley. In addition, students have used the Finance Program to prepare themselves for transfer to other institutions and to continue their education towards a baccalaureate degree. The local and nationwide trend in employment in this field requires an employee to have a baccalaureate degree, or an associate degree working toward a baccalaureate degree. The Finance programs initial audit was completed in 1997, and has undergone several revisions since then (See Section F. Revisions Since Last Audit, p. 9).

The current condition of the Finance program includes a low number of graduates, courses that have inadequate enrollment and core courses that are not required in <a href="mailto:any">any</a> business curriculum. For example, there are four courses required to fulfill the Finance degree requirements:

**Finance 151:Risk Management**: This course is a required course for the Business and Business Administration degrees. Since it is a required course which transfers to virtually all of the schools with which there are articulation (transfer) agreements, the course enrollment has increased over the past three years and reaches the maximum (36) number of seats in all sections offered.

**Finance 191: Financial Management:** The pre-requisite for this course is the introductory accounting course (ACCT 101) so there are many eligible students. Although a required course for the Finance degree, this is not a required course and is not listed as a directed elective for any other degrees at the College; therefore, enrollment is low. This course used to be included in the Management degree option; but since it was removed as a required course, over the past two years only online sections have seen adequate enrollment to justify running the course.

The FIN 191 course in the College's Finance AAS Degree is offered in the 3rd year of most Bachelor Degree programs. Fewer students are selecting the Finance degree as a major and because of that the required course, FIN 191, has experienced a decline in enrollment. Between the Spring 2008 and the Fall 2010 semesters, the average enrollment in the FIN 191 sections that were offered was approximately 15 students. The enrollment decline in FIN 191 was evident beginning the Spring 2008 semester when one of two sections was cancelled because of low enrollment. Although offered consistently each semester through Fall 2010, the only section of FIN 191 offered for Spring 2011 was cancelled due to insufficient enrollment.

**Economics 291: Financial Markets & Institutions**: The pre-requisite for this course is the introductory economics (ECON 181) course so there are many eligible students. Although this is one of two courses listed as a directed elective for the Finance degree, this is not a required course and is not listed as a directed elective for any other degrees at the College; therefore, enrollment is low. This

course has an economics course designation which may be confusing to students and academic advisors.

**Finance 292: Investments**: The pre-requisite for this course is (FIN 191) which is itself low-enrolled, so as a sequenced course there are very few students eligible to take this course. This is the second course listed as a directed elective for the Finance degree. As with ECON 291, this is not a required course and is not listed as a directed elective for any other degrees at the College. Despite student interest in investments, students do not have the pre-requisite requirements and are ineligible to take this course. The course has not run in the past two years because of insufficient enrollment. Consequently, the department has been generating graduation waivers for students who are Finance majors by substituting ACCT 208 – Tax Accounting. However, ACCT 208 does not expose the students to the securities and bond markets.

The Finance degree as a career program degree is difficult for students to obtain. Because the enrollment is low in FIN 191, without an organized student cohort FIN 292 will subsequently have low or lower enrollment decreasing the number of potential graduates. Because the 200-level courses do not transfer to business schools accredited by the premier business school accreditation association, AACSB, the benefit of taking the course at CCP becomes even more problematic. The Business and Business Administration curricula are more popular program majors for students who are able to transfer successfully and take the courses at the transfer institution resulting in a baccalaureate degree. These factors are documented in the CCP Institutional Reports (#205 and 206) dated September 2010, with the outcomes of 2009 graduates. Of the 208 graduates, (5) were Finance majors. This evidence indicates that there is student interest but there needs to be program revision towards relevance.

In January 2006, the Department's Minority Finance Fellow conducted both market research and a student survey. (See Appendix A for Minority Finance Fellow's report.) At that time, employer qualifications regularly listed either a bachelor's degree or bachelor's degree preferred as the minimum qualifications in banking and finance. There were no other local community colleges offering an associate's degree in Finance as a terminal degree. Considering the increased complexity of the financial markets due to globalization and the increased demand for worker skills, it is highly unlikely that employment prospects for graduates with an associate's degree in finance have increased since that time. Despite the conclusions of this report, the Department did not support a recommendation concerning the elimination of the degree program as an offering to students. See Appendix A for the complete survey and report.

The Community College of Philadelphia uses the Economic Modeling Specialists Inc. (EMSI) software to identify market trends about occupations and ascertain the education necessary for the occupation, hourly salaries and other information. The current EMSI data for the Finance field indicates a bachelor's degree is required for the occupation (Appendix C). This data substantiates the Minority Fellow's Report findings and is in accord with the recommendations of this program audit.

#### D. Description of the Curriculum

The Finance curriculum leads to an Associate in Applied Science (AAS) degree. This curriculum provides a strong business background with special focus on financial analysis. Completion of this curriculum will prepare students for positions as branch bank manager, consumer loan office manager, analyst, statistical assistant in a securities office or other positions in the banking, security, investment and loan business.

The required courses in the program consist of 4 courses in Economics, 3 courses in Finance, and 2 courses in Statistics. The student also takes courses in Accounting, Management, Composition and Computer Technology as well as Science, Social Science and Humanities.

Chart I Associate of Applied Science in Finance Sequence of Courses

	Sequence of Courses	_	
Course Number and Name	Prerequisites and Co Requisites	Credits	Gen Ed Requirement
FIRST SEMESTER			
ECON 181 – Principles of		3	
Economics (Macroeconomics)			
ACCT 101 – Financial		4	
Accounting			
ENGL 101 – English		3	ENGL 101
Composition I			
MATH 151 Linear Mathematics	MATH 118 with a "C" or better OR MATH 161 or higher placement	3	Mathematics
or			
MATH 161 – Precalculus I or	MATH 118 with a "C" or better OR MATH 161 or higher placement		
MATH 162 – Precalculus II or	MATH 161 with a "C" or better OR MATH 162 or higher placement		
MATH 171 – Calculus I	MATH 162 with a "C" or better OR MATH 171 or higher placement	3	
MNGT 121 – Introduction to	MATIT 102 with a C of better OK MATIT 1/1 of higher placement	3	
Business		3	
SECOND SEMESTER			
	ENGL 101	3	ENCL 102
ENGL 102 – English Composition II	ENGL 101	3	ENGL 102 _ Info Lit
ACCT 102 – Managerial	ACCT 101 with a grade of "C" or better	3	Into Lit
Accounting	ACCI 101 with a grade of 'C' or better	3	
ECON 182 – Principles of		3	
Economics (Microeconomics)		3	
Social Science Elective		3	Social
Social Science Elective		3	Sciences
FIN 151 Risk Management and		3	Sciences
Insurance		3	
THIRD SEMESTER			
ECON 112 – Statistics I	Made 110 and the male and the	4	
	Math 118 or higher placement MNGT 121	3	
MNGT 141 Principles of	MNG1 121	3	
Management FIN 191 – Financial	ACCT 101	3	
	ACCI 101	3	
Management		2	T. 1 C
CIS 103 – Applied Computer		3	Tech Comp
Technology Humanities Elective		2	II
		3	Humanities
FOURTH SEMESTER			
ECON 114 – Statistics II	ECON 112	3	
ECON 291 – Financial Markets	ECON 181	3	
and Institutions or			
FIN 292 – Investments	FIN 191		

Science Elective		3 or 4	
General Elective		3	
General Elective		3	
	CREDITS NEEDED TO GRADUATE:	62	

#### **General Education Requirements**

All General Education requirements are met through required courses except for the **Writing Intensive** requirement, the **Interpretive Studies** requirement and **American/Global Diversity** requirement. Therefore, in order to graduate, students in this program must choose one course that is designated **Writing Intensive**, one course that is designated **Mretican/Global Diversity**. The same course may be used to fulfill several requirements.

#### E. Internal Program Coherence

The Finance Program was last reviewed in 1997. At that time the student was required to take the following courses and today the courses remain required:

- ECON 181 Principles of Economics (Macroeconomics)
- ECON 182 Principles of Economics (Microeconomics)
- ECON 112 Statistics I
- ECON 114 Statistics II

Both Economics and Statistics were seen as necessary courses for a complete understanding of Finance and for data analysis and statistical applications to solve problems. In addition to this solid quantitative foundation, the following Finance courses were required prior to the 1997 audit:

- FIN 151 Insurance
- FIN 190 Consumer Ethics
- FIN 191 Financial Management
- FIN 252 Property and Liability Insurance
- FIN 293 Investments

Since the 1997 Audit, several changes were made to the program. Instead of the five courses identified above, only three finance courses and one additional economics course are now required.

**FIN 151 Risk Management and Insurance -** This course is designed to provide the student with an introduction to risk and methods of insurance. The objective of this course is to enable the student to develop an understanding of the many types of exposure to loss, the alternative methods of treating such exposures, and the role of insurance in personal and business affairs. Consideration is given to the legal framework surrounding the insurance mechanism. In addition, the regulation of insurance is discussed.

**FIN 191 Financial Management** - Principles and practices of business finance with emphasis on problem areas such as capital budgeting, profit determination and distribution, expansion, reorganization and liquidation, and the use of funds. Offered in the spring at night and in the fall during the day.

Prerequisite: ACCT 101.

ECON 291 Financial Markets and Institutions (formerly Money & Banking) The course introduces students to the history and general principles of money and banking and the importance of the commercial banking system in the money and credit structure. Students will study development of the Federal Reserve System and its instruments of credit control, and causes and effects of the changing value of money and availability of credit.

Prerequisite: ECON 181.

**FIN 292 Investments -** This course examines the practices of investing in equity securities and bond instruments that trade on the major stock exchange and commodity markets. The operations of the financial marketplace and the impact of price movement on financial products are discussed. Also included is the application of investment strategy to the assembly of capital through the Initial Public Offering process. This course assists the student in understanding the risks and rewards associated with investment choices.

Prerequisite: FIN 191.

The above four required courses in the Finance Program are consistent with the recommendation that the Finance program continue to offer current and timely courses for students with the focus on preparing students for transfer into a baccalaureate program. The above courses transfer successfully to many four year colleges and prepare the students for further study in the Finance field. However, it must be stated again that since the 200-level courses do not transfer to business schools accredited by the premier business school accreditation association, there are few benefits for students to take these courses at CCP.

#### F. Revisions Since Last Audit

In 2003 the program was revised to:

- Require students to take Insurance (FIN 151) as a program core course.
- Expand the directed electives to require students to complete Money and Banking (ECON 291) or Stock Marketing (FIN 292).
- Eliminate the Management elective from the directed elective courses.
- Give students a keyboard option of Keyboarding and Skill Development (OA 102) or Keyboarding on Computers (OA 141).
- Require Calculus (MATH 171).
- Require CIS 103 as the Computer Information Systems elective.
- Change the course sequencing to provide requisite skills earlier in the program.

In 2008 minor revisions to program courses included:

- FIN 151 title changed from Insurance to Risk Management and Insurance.
- FIN 292 title changed from Stock Markets to Investments.

 ECON 291 title changed from Money and Banking to Financial Markets and Institutions.

In 2009 the Finance Program underwent further revisions including:

- Eliminated the OA 141 or OA 102 requirement, recognizing CIS 103 is sufficient preparation for the workplace and also satisfies the Technological Competency Requirement.
- Changed the English elective to a Humanities elective.
- Changed the Science/Math elective to a Science elective.
- Eliminated English 112 as an alternative to English 102.
- Changed one of the two Social Science electives to a general elective.
- FIN 191 Course textbook adoption changed from a textbook that emphasized complex calculations to a textbook that emphasized core concepts Financial Management by Block & Hirt.

These changes have strengthened the program and student skill development while broadening the student opportunity to choose appropriate electives for transfer and for interest.

<u>Chart II</u> Comparison of Finance Courses Required for Degree Completion:

COMMUNITY COLLEGE OF	TEMPLE UNIVERSITY
PHILADELPHIA	
Associate's degree	Bachelor's degree
FIN 151 – Risk Management and	RISK 2101 - Required as a core course for all
Insurance	business students, including finance majors
FIN 191 – Financial Management	FIN 3501 - Required as a core course for all
	business students, including finance majors
ECON 291 – Financial Markets &	FIN 3502 – Financial Markets ( junior year)
Institutions	
FIN 292 – Investments	FIN 3507 – Investments (senior year)
No equivalent offered	FIN 3503 – Corporate Finance
No equivalent offered	FIN 3551 or 3552 – International Finance
No equivalent offered	FIN 4596 – Sr. Seminar in Financial
	Management
No equivalent offered	Requires two additional finance electives from
	the following:
No equivalent offered	Advanced Corporate Finance
No equivalent offered	Management of Financial Institutions
No equivalent offered	Derivatives & Financial Risk Management
No equivalent offered	Money & Fixed Income Markets
No equivalent offered	Real Estate Investment & Finance
No equivalent offered	Entrepreneurial Finance

**NOTE:** Only FIN 151 and FIN 291 of the four Finance courses required by CCP potentially parallel the course offerings at Temple University, and these two courses are required for all business majors at Temple and not just Finance majors. In addition, and even more striking

is the absence of any concentrated Finance courses, other than FIN 151 (RISK 2101) and ECON 291 (FIN 3105) in the first two years of study at Temple. It is a concern that the remaining two required Finance courses at CCP (FIN 191 and FIN 292) may not transfer to Temple as they are considered junior level courses at Temple University.

#### G. Curricular Innovations and Departmental Organizational Changes

Effective August 31, 2009, the Economics and Accounting Department was reorganized and renamed the Business Administration Department. The Department was expanded to include the Automotive Technology and Culinary Arts and Hospitality Management curricula. The changes to the Department did not impact or change the Finance program.

#### H. Future Directions in the Field/Program

One of the contemporary issues facing the field of finance includes the integration of ethics. Throughout the financial history of the country, financial innovation has worked for the betterment of society, however, in recent years, greed and self-interested profiteering has been the focus. Prior to the 1997 audit, FIN 190 – Consumer Ethics was a required course for all Finance majors. However, following the recommendations of the 1997 audit, FIN 190 was eliminated as a program requirement. The recent changes in the Finance field, the recent debacle of Wall Street and the banking industry, and other national and global events necessitate that a Financial Ethics or Business Ethics course be reinstated in the curriculum. The focus of the recommended ethics course should be on ethics in business and distinct from a consumer ethics course. This recommendation is corroborated by the Finance faculty and the program chairperson.

In addition, contemporary financial academicians are exploring the nexus of politics and finance, which is the under-pinning of capitalism, as an important consideration of study.

A third trend is globalization, and a fourth is the integration of technology including online banking, which is causing many of the entry-level positions such as customer service representative which were available to be eliminated. This trend is also apparent in the automation of electronic stock trading processes which are being adopted across global financial markets.

Development of a personal finance course, such as what is currently being offered at Bucks County Community College (ACCT 110), should be considered. This credit course, offered college-wide, could serve as a general elective for students of every discipline. It could also become the anchor course for a four-course sequence Finance Proficiency Certificate. According to The Jump\$tart Coalition for Personal Financial Literacy, "most Americans have extremely low levels of financial literacy...despite its importance". In the past decade, the government has started many initiatives to address this issue. In 2003, the U.S. Treasury Department created the Office of Financial Literacy and, in 2004 the Office of Financial Education was established through the PA Department of Education.

According to an article that appeared in the Wall Street Journal on June 19, 2010, titled, "Is there any cure for financial illiteracy?" by *Karen Blumenthal*, "Given the challenges for adults, it isn't any wonder that many young people finish high school with little understanding of inflation or insurance—or know that debit cards have fewer protections than credit cards. Only three states mandate personal-finance courses, though 18 others require that some instruction be included in other classes."

#### III. Faculty

#### **Profile of the Faculty**

One full-time faculty member and one adjunct faculty member comprise the Finance faculty. These faculty members are supplemented with other Business Administration Department faculty members who teach several sections of the Finance courses.

#### **Professional Development**

- The full-time faculty member is currently serving on or has previously served on the following committees:
  - o Co-Chair Learning Outcomes (communication)
  - AACU Learning Outcomes Assessment training participant Univ. of PA (July, 2009)
  - o Advisory Committee member Business Administration Dept.
  - o Student advising as required by full-time appointment
  - o Increased enrollment in FIN 151 course over past four years
  - Active securities and insurance licensing annual completion of required continuing education (NADS) and PA Department of insurance
  - o Member, Mayor's Tax Task Force City of Philadelphia
  - Member, City of Philadelphia Department of Revenue Advisory Committee
  - Member, Advisory Board Campaign for Working Families
  - 2010 Participant, Economy League of Greater Philadelphia World Class Philadelphia
- Faculty have worked with publishers to customize the text for FIN 151 and adopted new text for FIN 191

Comment [CCP1]: What does this mean?

#### **Faculty Qualifications and Expertise**

A review of the qualifications of the faculty indicate that they hold appropriate degrees and credentials, and participate in professional development activities commensurate with the College requirements for faculty.

#### **Faculty Support of Curriculum**

In 2006, a Minority Fellow was appointed in the Economics and Accounting Department. The project assigned to the Minority Fellow was to conduct a survey of the CCP finance majors, research finance curricula at neighboring colleges and make inquiries with local employers regarding the viability of an associate's degree in Finance in the job marketplace. The Minority Fellow drew the following conclusions in the Final Report:

Considering that all of the respondents self-selected finance as a major, a clear opportunity exists to introduce the myriad of career opportunities to the students through the coordination of the CCP curriculum with industry professionals and institutions. Self-selection and a general lack of knowledge about the evolution and requirements of the industry suggest a need for academic advising to those registered as Finance students. The restrictive nature of many of the area's undergraduate institutions regarding transfer from our Finance degree program may also suggest that a revision from an A.A.S. degree in Finance to a(n) A.A.S. degree in Business Administration with a Certificate in Finance may prove more valuable to the prospective future CCP graduate. Clearly finance is a critical component of study in business and our faculty and administration have clearly made the courses relevant to the students. Lastly, it is suggested that inter-group interaction amongst these self-selected majors be encouraged to increase networking opportunities while enrolled at CCP.

The complete results of this investigation can be found in the appendix to this document (Appendix A).

In addition, in the development of the Business and Business Administration transfer degrees, the faculty also recommended that FIN 151: Risk Management and Insurance be included as a required course. To address the anticipated increase in the number of students, the department recruited faculty that had the ability and qualifications to teach this course as well as the managerial accounting course. A full time faculty member was hired with the intent to ensure that additional FIN 151 course sections could be offered in response to the changes to the Business and Business Administration degrees.

#### IV. Outcomes and Assessment

#### Graduates

The number of Finance program graduates has remained fairly small. Over the last five years, there has been an average of 8.8 graduates. The maximum number of graduates came in 2006 at 13.

Table 1 Number of Program Graduates

2006	2007	2008	2009	2010
13	10	10	3	8

#### V. Student Profile

#### A. Demographics

The Finance program enrolls a diverse student body. Enrollment data drawn from the College's Institutional Research website indicates that Finance students are predominantly between the ages of 22-29 enrolled part-time at the College.

The Finance program has enrolled an average of 90.6 students over the last 10 semesters. The largest enrollment was in Spring 2009 with 105 students.

#### Table 2 Credit Headcount

	Fall 2005	Spring 2006	Fall 2006	Spring 2007	Fall 2007	Spring 2008	Fall 2008	Spring 2009	Fall 2009	Spring 2010
Program	84	88	83	85	94	88	84	105	101	94
College-	16,236	16,978	16,871	17,019	17,334	17,661	17,327	18,023	19,047	19,965
wide										

#### Table 3 Credit FTE Headcount

	Fall 2005	Spring 2006	Fall 2006	Spring 2007	Fall 2007	Spring 2008	Fall 2008	Spring 2009	Fall 2009	Spring 2010
Program	53	57	57	56	63	61	64	76	73	64
College-	11,017	11,329	11,523	11,296	11,881	11,823	11,883	12,128	13,361	13,784
wide										

#### Table 4 Enrollments - Spring 2009

Subject	Total Subject % to Max	Term Max Enrl	Spring 2009 Sect	Spring 2009 Max Enrl 2nd	Spring 2009 CENSUS Enri	Spring 2009 Avg Class Size	Spring 2009 % to Max
Finance	68.75%	36	4	144	99	24.75	68.75%
	Total		4	144	99	24.75	

#### Table 5 Enrollments - Spring 2008

Subject	Total Subject % to Max	Term Max Enrl	Spring 2008 Sect	Spring 2008 Max Enrl 2nd	Spring 2008 CENSUS Enrl	Spring 2008 Avg Class Size	Spring 2008 % to Max
Finance	77.78%	36	3	108	84	28.00	77.78%
	Total		3	108	84	28.00	

The above two tables (4 and 5) suggest that the enrollments in the Finance program have increased by 15 students from the Spring 2008 to Spring 2009 Census date, the latest date for which we have data. This increase in numbers allowed for an increase of one section from 3 to 4, causing the Average Class Size to be reduced from 28.00 to 24.75. What is not clear from the data is whether or not these students are Finance majors or are Business or related majors taking Finance courses. It can be stated that from 2008 to 2009, Spring to Spring enrollments there was an acceptable increase in the Finance courses offered.

The Finance program has consistently enrolled slightly more male students than female students (Table 6). Compared to the College as a whole, the Finance program is enrolling 21.8% fewer female students over the last nine semesters.

Table 6
Program Enrollment by Gender as Compared to College-wide Enrollment (Percent)

Gender		Spring 2006	Fall 2006	Spring 2007	Fall 2007	Spring 2008	Fall 2008	Spring 2009	Fall 2009	Spring 2010
Female	Program	52.3	45.8	45.9	46.8	40.9	36.9	37.1	48.5	44.7
	College	66.5	66.5	66.8	66.6	66.4	66.3	65.8	65.3	65.3
Male	Program	47.7	53.0	52.9	51.1	59.1	61.9	61.9	50.5	55.3
	College	32.2	32.3	32.1	32.3	32.7	32.9	33.1	33.8	33.9
Unknow	Program	0	1.2	1.2	2.1	0	1.2	1.0	1.0	0
	College	1.2	1.2	1.1	1.1	.9	.9	1.1	.9	.8

The tables below (Table 7 and Table 8) indicate that Black students represent the largest racial/ethnic group in the Finance program. The racial/ethnic makeup of the Finance program is similar to that of the College as a whole.

Table 7
Program Enrollment by Racial/Ethnic Background

Race	Spring 2006	Fall 2006	Spring 2007	Fall 2007	Spring 2008	Fall 2008	Spring 2009	Fall 2009	Spring 2010
Amer Indian or Alaskan Native	0	0	0	0	0	0	0	0	0
Asian	8	11	10	6	8	10	9	11	5
Black, Non- Hispanic	39	38	38	53	39	36	49	44	45
Hispanic	2	4	4	3	5	3	6	6	4
Other	6	8	8	6	6	4	5	5	7
Unknown	6	4	4	9	10	10	11	11	10
White, Non- Hispanic	27	18	21	17	20	21	25	24	23

Table 8
Program Enrollment by Racial/Ethnic Background as Compared to College-Wide Distribution (percent)

Race		Spring 2006	Fall 2006	Spring 2007	Fall 2007	Spring 2008	Fall 2008	Spring 2009	Fall 2009	Spring 2010
Amer	Program	0	0	0	0	0	0	0	0	0
Indian or										
Alaskan	College	.6	.5	.4	.5	.4	.4	.4	.4	.3
Native										
Asian	Program	9.1	13.3	11.8	6.4	9.1	11.9	8.6	10.9	5.3
	College	7.3	7.7	8.1	8.2	7.8	7.2	7.0	6.8	6.7
Black,	Program	44.3	45.8	44.7	56.4	44.3	42.9	46.7	43.6	47.9
Non-	College	47.8	46.9	47.4	46.8	47.6	46.4	46.9	46.8	47.6
Hispanic										
Hispanic	Program	2.3	4.8	4.7	3.2	5.7	3.6	5.7	5.9	4.3
	College	5.8	6.1	6.2	6.5	6.4	7.0	6.6	6.9	7.2
Other	Program	6.8	9.6	9.4	6.4	6.8	4.8	4.8	5.0	7.4
	College	4.8	4.6	4.6	4.2	4.4	4.1	3.9	4.2	4.4
Unknown	Program	6.8	4.8	4.7	9.6	11.4	11.9	10.5	10.9	10.6
	College	6.5	6.8	6.9	7.8	7.9	9.0	9.9	9.9	9.7
White,	Program	30.7	21.7	24.7	18.1	22.7	25.0	23.8	23.8	24.5
Non-	College	27.3	27.4	26.3	26	25.4	25.9	25.3	25.1	24.1
Hispanic										

On average, the Finance program consists of 40.9% of students between the ages of 22-29. Compared to the College, the Finance program is enrolling nearly 8% more students in this age group over the last 10 semesters.

Table 9
Enrollment by Age as Compared to College-wide Enrollment (Percent)

Years		Fall 2005	Spring 2006	Fall 2006	Spring 2007	Fall 2007	Spring 2008	Fall 2008	Spring 2009	Fall 2009	Spring 2010
16-21	Program	25.0	13.6	26.5	14.1	24.5	21.6	36.9	26.7	22.8	20.2
	College	33.8	28.3	35.8	30.0	36.9	30.7	36.6	29.7	35.5	26.9
22-29	Program	40.5	48.9	32.5	45.9	42.6	39.8	29.8	38.1	48.5	42.6
	College	30.2	33.6	30.0	34.2	30.3	35.1	30.7	36.1	33.0	37.3
30-39	Program	17.9	20.5	22.9	22.4	20.2	25.0	20.2	23.8	15.8	21.3
	College	17.2	18.1	16.2	17.4	15.9	16.8	15.9	17.4	16.2	17.8
40+	Program	13.1	14.8	14.5	15.3	10.6	11.4	10.7	9.5	9.9	12.8
	College	14.6	15.6	14.2	14.9	13.8	14.6	14.3	14.6	13.7	14.0
Unknown	Program	3.6	2.3	3.6	2.4	2.1	2.3	2.4	1.9	3.0	3.2
	College	4.1	4.4	3.8	3.6	3.1	2.8	2.5	2.2	1.6	1.3

Nearly two thirds of the Finance program consists of part-time students, currently. There has been a slight decrease in the number of part-time students enrolled in the program. The ratio of full-time to part-time students is comparable to that of the College as a whole.

Table 10
Program Full-time/Part-Time Enrollments as Compared to College-wide Enrollments
(Percent)

		Fall 2005	Spring 2006	Fall 2006	Spring 2007	Fall 2007	Spring 2008	Fall 2008	Spring 2009	Fall 2009	Spring 2010
FT	Program	25.0	26.1	30.1	27.1	28.7	31.8	41.7	39.0	40.6	34.0
	College	31.8	30.0	33.3	29.0	32.8	29.2	32.7	30.0	35.3	32.2
PT	Program	75.0	73.9	69.9	72.9	71.3	68.2	58.3	61.0	59.4	66.0
	College	68.2	70.0	66.7	71.0	67.2	70.8	67.3	70.0	64.7	67.8

#### **B.** Retention Data

Table 11 below indicates that over the last five years, the average percentage of students enrolled in the Finance program in the Fall semester who returned to the same program in the Spring is 59%, which is lower than the average for the College as a whole (65%.) Over the same period, Finance students were more likely to return to a different program and more likely to leave the College than students in the College as a whole.

Table 11
Returning Students - Same Program or Different Program in Subsequent Spring
Semester (Percentage)

		Fall 2005	Fall 2006	Fall 2007	Fall 2008	Fall 2009
Returned	Program	58.3	63.9	51.1	69.0	53.5
Same	College	65.6	64.3	64.2	64.6	68.4
Program						
Returned	Program	4.8	7.2	10.6	2.4	8.9
Different	College	3.6	4.1	5.2	5.1	4
Program						
Graduated	Program	1.2	6.0	1.1	0	4.0
Fall	College	1.9	1.7	2.1	1.8	1.9
Did not return	Program	35.7	22.9	37.2	28.6	33.7
Spring	College	28.9	29.9	28.6	28.5	25.6

Table 12 below indicates that on average over the last five years, less than one-third (31%) of students enrolled in the Finance program in the Fall semester returned in the subsequent Fall semester. This is slightly less than the average for the College as a whole, which averages 36.5% over the same period. On average over the last five years, almost half (47.4%) of the students enrolled in the Finance program in the Fall semester did not return to the College in the following Fall, which is the same as for the College as a whole (47.6%).

Table 12 Returning Students - Same Program or Different Program in Subsequent Fall Semester (Percentage)

		Fall 2005	Fall 2006	Fall 2007	Fall 2008	Fall 2009
Returned	Program	27.4	28.9	26.6	41.7	34.3
Same	College	36.0	36.0	35.0	37.1	38.5
Program						
Returned	Program	14.3	15.7	10.6	11.9	12.7
Different	College	7.2	7.5	8.2	8.5	7.6
Program						
Graduated	Program	9.5	10.8	5.3	3.6	9.8
	College	7.7	8.1	8.1	8.3	8.0
Did not return	Program	48.8	44.6	57.4	42.9	43.1
Fall	College	49.1	48.3	48.8	46.1	45.8

#### C. Academic Performance

The average percent of college-level credits completed by Finance students is 88.9% over the last nine semesters. The average GPA over the last nine semesters is a 2.7, which is comparable to the College as a whole. The Finance program has significantly fewer students on academic probation than the College as a whole. At departure, many students experience either long-term or short-term success.

Table 13
Course Completion and Average GPA

		Spring 2006	Fall 2006	Spring 2007	Fall 2007	Spring 2008	Fall 2008	Spring 2009	Fall 2009	Spring 2010
% of	Program	92.2	92.1	84.8	83.4	86.6	93.2	90.5	86.4	91.2
college- level credits attempted/ completed	College	88.9	88.7	87.1	88.5	87.6	89.4	88.2	87.1	86.7
Average	Program	2.9	2.75	2.46	2.52	2.57	2.87	2.7	2.56	2.81
GPA	College	2.64	2.62	2.59	2.64	2.61	2.67	2.65	2.60	2.59

Table 14 Academic Standing (percent)

	Academic Standing (percent)											
		Fall 2005	Spring 2006	Fall 2006	Spring 2007	Fall 2007	Spring 2008	Fall 2008	Spring 2009	Fall 2009	Spring 2010	
Good	Program	90.5	89.8	91.6	83.5	81.9	78.4	83.3	84.8	84.2	88.3	
Standing	College	90.8	88.1	88.8	86.2	83.8	82.2	85	83.0	85.6	83.2	
Dropped	Program	2.4	3.4	2.4	1.2	3.2	6.8	0	6.7	3.0	0	
insufficient	College	2.6	3.8	3.0	4.3	3.4	5.5	3.7	5.7	1.2	1.7	
progress/												
poor												
scholarship												
Probation -	Program	0	1.1	1.2	1.2	4.3	2.2	1.2	2.0	3.0	1.1	
FT/PT/ Prov.	College	6.5	8.2	8.1	9.5	12.7	12.2	11.2	11.5	13.3	15.1	

Table 15 Success at Departure (percent)

Status		Fall 2005	Spring 2006	Fall 2006	Spring 2007	Fall 2007	Spring 2008
Graduated	Program	3.7	14.3	16.7	8.8	3.2	11.1
	College	5.8	12.1	5.2	13.9	6.5	14.0
Long term	Program	48.1	50.0	16.7	35.3	41.9	41.7
success	College	38.3	38.4	35.5	35.3	33.6	35.6
Short term success	Program	18.5	7.1	27.8	11.8	12.9	13.9
	College	17.4	16.9	18.1	16.4	19.0	17.1
Unsuccessful	Program	29.6	28.6	38.9	44.1	41.9	33.3
	College	38.4	32.6	41.1	34.4	40.9	33.4

- Long term success is defined as departure with a GPA of 2.0 or greater and 12 or more cumulative hours earned.
- Short Term success is defined as departure with GPA of 2.0 or greater with 11 or fewer cumulative hours earned.
- Unsuccessful is defined as all departing students not otherwise classified including students who never completed a college-level course.

#### **D.** Summary of Student Surveys

629 total surveys were mailed or emailed (Survey Monkey) to current students, graduated students and former students in the Finance Program. Of the 629 surveys sent, 87 were emailed to current students via Survey Monkey, 425 were mailed to former students, and 117 were either mailed or emailed to graduated students. As of the writing of this review, 20 surveys were returned:

- 11 current students
- 4 graduated students
- 5 former students (did not graduate)

Responses of the 20 returned surveys are detailed below. Student written responses to the open- ended questions can be found in Appendix E. The return rate of surveys for all students was 3.1% and therefore care should be taken when interpreting the data. Of the 20 returned surveys, several students did not answer all survey questions. Therefore, the response rate for some of the questions was lower than the total survey response rate of 3.1%. This lower response rate to certain questions exacerbates the above caution when interpreting the data.

#### **Student Survey Results**

Eleven current Finance majors returned the survey. This represents 12.6% of the total surveys distributed to current students. Of the 11 responses received full time and part time attendance is almost evenly split with 6 attending CCP full time and 5 attending

CCP part-time. The majority of students enrolled desired to earn an Associate degree (7) and transfer to a four-year college (8). In terms of preparation for transfer, current students thought that the preparation they received was either good (5) or Fair (5). No student felt that the preparation received was *Excellent* or *Not Helpful*. Five of the current students felt that the Finance program was helpful in obtaining a job in their desired field, while 2 responded to this question as either *fair* or *not helpful*. While 6 of the student responses indicated that the Finance program was not helpful in getting their current job, it must be understood that 5 responded that they held their current job prior to entering the Finance program at CCP, and that 3 of 4 responses indicated the Finance did help them do their job better. Six responded that they are satisfied with the instruction they are receiving, but only 2 of 9 were satisfied with the support they were receiving from the program faculty.

Below are examples of student comments concerning the strengths of the Finance program, and what needs to be changed or added to improve the program. Full comments are available in AppendixB.

#### 1. Strengths

- Accounting and Stats class
- Good teachers and instructions (sic) that prepare of future job
- Seems like the Finance teachers care more. They do not want to just teach it, but they want u (sic) to understand it. They want the student to ask questions and they themselves ask questions

#### 2. Changed/Added

- Remove management classes
- More evening classes/courses on the roster each semester
- Some teachers are taking advantages (sic) on online classes, they make you pay for the book and also the website acces (sic) code. Then I (sic) think if we as student could practice more in the finance field like going to some office or administration to see how things really work such as accountant office, management etc...

Surveys from program graduates represent a 3.4% rate of return for this cohort. Three of the 4 graduated students indicated that they fully accomplished the educational objective they set for themselves at CCP, while the remaining student indicated the self-imposed objectives were partially met. Of the 4 students responding, 2 indicated that they wanted to achieve an Associate degree and transfer to a four-year college, and 1 wanted to achieve the Associate degree and improve his/her position in the current job held. All three did receive the Associate degree, and 2 transferred and successfully completed the Bachelor's degree. The remaining graduate who did not indicate transfer did improve his/her position at the current job held. The one student who indicated his goals were partially met did improve skills for the job currently held. Of the 3 that did transfer, CCP preparation for academic demands at the four-year school was rated as either excellent or good. Three of the 4 graduates were satisfied with the instruction they received at CCP, and all 4 indicated that they were satisfied with the support they received from the

program faculty. Two graduated students who transferred to a four-year college indicated that the college accepted all of their CCP courses, with one student indicating that he did not remember exactly but thought they did. One student did not transfer.

Surveys from former (non-returning) students represent a 0.94% rate of return for this cohort. Former students indicated that they enrolled in the Finance program to obtain an Associate degree for transfer or for improving job skills. Reasons given for not continuing in the program include conflict with family responsibilities, conflict with work responsibilities, relocating and academic difficulties. While in attendance, 4 of the 5 responded that they were satisfied with the instruction received. The 1 student responding "no" to this question indicated that the problem was taking their first program course on line "...and I am more of a hands on person". Four of the 5 former students were satisfied with the support they received from the program faculty, and no suggestions were made to either improve or change the Finance program.

#### VI. Resources

#### **Facilities and Equipment**

There is no specific equipment dedicated to the Finance curriculum. Courses are taught in the same classrooms used by other faculty members.

#### **How Well Current Facilities Support Program Needs**

The courses taught are classroom lecture style as well as in an online format. The instructors use available technology, including smart podiums, allowing for the integration of the internet in course instruction. *MyCCP* provides the instructors with the ability to post both PowerPoint presentations supplied by publishers, as well as web links to current events.

#### What Future Needs Can Be Identified

As discussed above, development of a personal finance course should be considered. However, this should not entail any additional resources.

#### **Technology**

Currently, there is no direct investment in technology for the discipline. Finance programs at baccalaureate institutions now employ the use of stock-ticker systems including LED tickers, and LED walls. However, this is not a recommended investment for a community college to pursue to advance technology at the Associate degree level.

#### Other Resources

Customized text and online resources from publishers are provided to students.

#### VII. Demand and Need for the Program

Dramatic national and international changes have occurred in the labor job market since the Finance Program was last reviewed in 1997. Even in the best of times, it is difficult to predict employment in any given sector, or any given geographic area. The financial industry, as were all labor markets, was profoundly affected by the changes that occurred on Wall Street and the resulting effect these changes had on the overall economy of the United States.

Initially, the intent of the CCP Finance program was to prepare individuals for entry-level positions in the banking industry. At that time there was an expressed need for Associate-degreed prepared individuals. However, a shift has occurred that resulted in automating and downsizing of staff in local and national banks. In addition, most banks prefer to provide their own in-house training for starting positions, and look to Baccalaureate or Master's prepared individuals for higher level positions. The future of Finance appears to be in the direction of Personal Finance and Personal Finance Counselors, and in Corporate Finance.

The US Bureau of Labor Statistics reports that the outlook for jobs in the finance sector (Sector 52) will grow by 8% in the decade of 2008 - 2018. Employment growth is expected to be as fast as average for all occupations, with some specific jobs in this sector being higher than others. However, all applicants will likely face keen competition, with those possessing a master's degree and certification having the best opportunities.

According to the Occupational Outlook Handbook "Almost every firm, government agency, and other type of organization employ one or more financial managers. Financial managers oversee the preparation of financial reports, direct investment activities, and implement cash management strategies. Managers also develop strategies and implement the long-term goals of their organizations. The duties of financial managers vary with their specific titles, which can include Financial Manager, Financial Analyst, Controller, Treasurer or Finance Officer, Credit Manager, Cash Manger, Risk and Insurance Manager, and Manager of International Banking."

"Regulatory changes and the expansion and globalization of finance and companies will increase the need for financial expertise and drive job growth. As the economy recovers from the recent Wall Street debacle and continues to slowly expand, both the growth of established companies and the creation of new businesses will spur the demand for financial managers. Employment of branch bank managers is expected to increase because banks are creating new branches. However, mergers, acquisitions and corporate downsizing are likely to restrict the employment growth of financial managers to some extent" (OOH).

Table 16
Projections for Job Growth - National Employment Matrix

Title	SOC Code	Employment 2008	Projected Employment 2018	Change 2008 – 2018 Number	Change 2008 – 2018 Percent
Financial					
Manager	11-3031	539,300	580,500	41,200	8
Financial					
Analysts	13-2051	250,600	300,300	49,600	20
Insurance					
Agents	4103021	434,800	486,400	51,600	12
Personal					
Financial	13-2052	208,400	271,200	62,800	30
Advisors					
Securities					
Commodities					_
Financial	41-3031	4317,200	346,700	29,600	9
Services Sales					
Agents					
Real Estate	44 0004	400 400	404.000	40.000	
Brokers	41-9021	123,400	134,000	10,600	9
Real Estate Sales	44.0000	004.400	450.000	00 700	40
Agents	41-9022	394,400	458,200	63,700	16

Locally, the Philadelphia job market for Financial Analysts is on the decline due to the sluggish economy. Real Estate workers, which are included in Sector 52 by the BLS, are experiencing a similar job market loss due to the decline in housing sales. According to the July 2010 report of the Quarterly Census of Employment and Wages of the United States Bureau of Labor Statistics, the Finance and Insurance industry dropped 498 jobs from July 2008 to July 2009. Real Estate positions dropped 703 jobs during the same time period.

An Associate Degree in Finance could provide opportunities for entry level positions such as a Loan Officer, a Credit Analyst, or a Financial Planner (\$26,800), to higher paying jobs as a Financial Analyst (\$61,900), Investment Advisor (\$62,700) or Stock Broker (\$69,200). (US Department of Labor <a href="https://www.bls.gov">www.bls.gov</a>).

Organizations start new Associate degree employees at an entry level where salaries will be between \$26,536 and \$33,691.

Without exception, opportunities for job seekers without the Bachelor's degree or higher are very limited.

Another way to look at "Need" for the Finance Program is to review "Demand" data. According to Table 17 below, there are a steady number of students declaring Finance as a major. However, the number of students graduating as Finance majors has declined with an unaccounted for dip in graduates in the Spring of 2009, which could be a reaction to the economic difficulties that emanate from Wall Street.

#### Table 17 Headcount & Graduates Fall 2005 – Spring 2010

	Fall 2005	Spring 2006	Fall 2006	Spring 2007	Fall 2007	Spring 2008	Fall 2008	Spring 2009	Fall 2009	Spring 2010
Head count	84	88	83	85	94	88	84	105	101	94
Graduates		13		10		10		3		

Based on the limited job opportunities for a graduate with an Associate Degree, the need for a Bachelor's Degreeto obtain employment, and the few graduates from the Finance program, an AAS Degree in Finance may no longer be viable. The students who would select the Finance AAS Degree program may benefit from selecting a program at the College that would prepare them for transfer to a baccalaureate program and success in the labor market.

#### VIII. Operating Costs and Efficiency

With regard to Operating Costs and Efficiency, there are no dedicated assets or budgeted dollars dedicated specifically to the Finance program. Costs are shared resources that are a part of the Business Administration Department budget. Without a separate budget or specific line item within the Department budget, it is difficult to tease out meaningful operating costs.

Cost to Operate – The College produces data on department and program costs on an annual basis. These costs are based on all course offerings (main campus, regional centers, distance education and other off campus sites). Costs are shown as cost per credit hour and as direct cost per FTE. The definition of direct cost is all expenses charged against the instructional cost center plus an allocation of fringe benefits

BUSINESS & TECHNOLOGY		# of FTEs	
CURRICULUM	DIRECT COST 2008-09	2008-09	DIRECT COST per FTE 2008-09
FINANCE	\$254.060	84.5	\$3.006.62

# FINANCE REVENUE AND EXPENSE PATTERNS ANNUAL MAJOR FTES AND AVERAGE DIRECT MAJOR COSTS FISCAL YEAR 2008-09

Year	2008-9	2007-8	2006-7	2005-6	2004-5	2003-4	2002-3
Direct	\$254,060	\$218,880	\$201,908	\$178,866	\$184,232	\$188,370	\$177,107
Costs							
# of FTE's	84.5	73.4	69.9	67.9	74.5	80.6	78.5
Direct Costs/FTE	\$3,006.62	\$2,983.03	\$2,889.55	\$2,635.43	\$2,474.29	\$2,336.38	\$2,256.14
COSIS/FIE							

The above table shows that while the number of FTE's has increased from 2002 to 2009, there has been an increase in both the Direct Costs and Direct Costs/FTE. The increase in Direct Costs since 2002-03 is consistent with the increase in both FTE's and Direct Costs/FTE. In

comparison to other Business and Business related programs, the Finance program is efficient and costs significantly less to run.

# FINANCE REVENUE AND EXPENSE PATTERNS TOTAL PROGRAM COSTING FISCAL YEAR 2008-2009 WITH COMPARISON TO PRIOR FISCAL YEARS

Curriculum	# of FTE's	Total Operating	2008- 2009	2007- 2008	2006- 0007	2005- 2006	2004- 2005	2003- 2004	2002- 2003
FINANCE	84.5	\$592,828	\$7015.72	\$6924.61	\$6550.11	\$3124.46	\$5377.42	\$5137.72	\$4898.29

The cost per FTE has continued to increase since 2002-03 resulting in the most recent (2008-09) amount of \$7,015 (Total operating/# of FTE's). There is an unaccounted for decrease of \$2,252.96 in the cost per FTE in 2005-06 when compared to 2004-05. Current data available does not indicate why this significant decrease occurred. The following year (2006-07) shows an increase of \$3,425.65, approximately \$1,200 more than the drop between 2004-05 and 2005-06.

#### IX. Findings and Recommendations

The Finance curriculum leads to an Associate in Applied Science (AAS) degree. This curriculum provides a strong business background with special focus on financial analysis. Completion of this curriculum will prepare students for positions as branch bank manager, consumer loan office manager, analysts, statistical assistant in a securities office or other positions in the banking, security, investment and loan business.

The goal of the Finance Program is to provide the student with sufficient skills to enter the labor force in the Finance field.

A committed and dedicated faculty is a strength of the program, as are the specific Finance, Statistics and Economics courses upon which the program is based. Faculty academic background and experience is appropriate for program instruction and the courses which serve as the spine of the Finance program are essential for understanding the field. The content of the courses and the rigor demanded by the faculty allow for a strong preparation.

However, the Auditor found several specific areas that need closer examination and strengthening if the program is to continue to achieve its stated mission and goals. When the program was first developed and with its initial implementation, there were reasons to believe that the twin goals of immediate job placement and of transfer to seek a baccalaureate degree were highly prized, functional and appropriate. However, since the inception of the program several studies were performed which support the national focus on the baccalaureate degree at the requisite entry point for those seeking a career in finance.

While there is some interest by students to pursue the Finance program at CCP, the number of new majors and the number of graduates continues to be few. This could be a concern to the faculty in the program and to the College at large. Should the College continue to support a program with limited enrollments?

In addition, a review of the Finance program at a major university in the Philadelphia area (Temple University) shows relatively few transferable courses that can be taken at CCP for the baccalaureate. It is suggested that this may contribute to the low number of majors and graduates. One of the program's most pressing weaknesses is found in Strategic Direction II with regard to recruitment and student retention.

Course sequencing, while appearing to be logical and appropriate, suffers with few majors in the early course (FIN 191) that could affect whether subsequent and sophomore level courses have sufficient enrollments to run. This is problematic to both the majors who need these courses and the College as it addresses effective use of resources.

The Finance degree as a career program degree is difficult for students to obtain. Because the enrollment is low in FIN 191, and without an organized student cohort, then the sequential course listing of FIN 292 will subsequently have low or lower enrollment, therefore decreasing the number of potential graduates. Because the 200-level courses do not transfer to business schools accredited by the premier business school accreditation association, AACSB, the benefit of taking the courses at CCP becomes even more problematic.

The emergence of a restructured business/business administration curriculum makes these majors more attractive for students who can successfully transfer and take the courses at the transfer institution resulting in a baccalaureate degree. This raises the question as to whether or not Finance should cease to exist as an AAS degree program, or become an option in the Business or Business Administration program. This would eliminate the terminal degree status of the program while allowing greater flexibility for transfer.

With the national press for greater accountability and the emphasis of the Middle States Commission on Higher Education (MSCHE) for assessment at all levels, it is incumbent to review and refine Student Learning Outcomes as well as program outcomes and provide measurable assessments of the effectiveness of the program in meeting these outcomes if the College is to continue offering the Finance Program in any format. In response to the Strategic Direction I in the 2008-2012 Strategic Plan for the College, the Finance curriculum is currently being evaluated for better program, course and classroom assessment.

Thus, the Finance Program at CCP is at a major crossroads, faced with significant challenges and decisions that will affect the future direction of the program. Indeed, these challenges need to be seriously addressed and decisions need to be made that affect the very existence of the program.

The Finance Program at CCP is experiencing many pressures as defined in this audit with the most salient being:

- Low enrollments in Finance courses
- Confusion over whether certain courses are Economics or Finance courses
- Finance courses not being required by other Business majors
- Preferred hiring of Baccalaureate degreed applicants by the business sector
- Transfer requirements imposed on AACSB accredited 4-year colleges
- Increasing interest by students in online education

These and other pressures will have a major impact on the decisions that need to be made.

The defining question then becomes which direction should the CCP Finance Program take:

- Continue as an AAS program with both terminal and transfer goals
- Change the program to an AA orientation so as to become transfer only
- Eliminate the AAS designation and create a Finance option within the Business Administration degree
- Eliminate the Finance program

#### Recommendations

Based on the findings and observations of this audit report for the Finance program, the Auditor makes the following seven recommendations:

It is the recommendation of this Auditor that the College consider the following:

- 1. The College delete the Finance Program from its program offerings.
- The College eliminate Finance as a stand-alone AAS degree and makes it a program option/concentration within the Business/Business Administration AA program.
- 3. If the Finance program is to continue as an option in the Business/Business Administration program, revisions must be made to align it more closely with Temple or another regional baccalaureate program. It is recognized that Temple's AACSB accreditation makes this a very difficult, if not a seemingly impossible task.
- 4. The College identify several area 4-year colleges, or colleges in relatively close proximity to CCP that have a Finance program and are not members of AACSB to provide CCP students with more viable transfer options. Failure to take this step decreases the viability of the transfer option and puts both students and the program in serious jeopardy.
- 5. The College develop a credit course in Personal Finance.
- 6. The College offer a proficiency certificate that emphasizes personal finance.
- The program faculty and the Office of Academic Assessment and Evaluation continue assessments at the course, program and institutional level, using this information to support program change, as well as being in compliance with MSCHE.

### **APPENDIX A**

Report of Minority Faculty Fellow 2006

May 5, 2006

Dr. Judith Gay, Vice President Academic Affairs Community College of Philadelphia 17<sup>th</sup>& Spring Garden Streets Mint Building: M2-34 Philadelphia, PA 19130

Dear Dr. Gay:

Please find enclosed a copy of the report of my research findings as the Minority Fellow of Finance in the Economics and Accounting Department. I was instructed to send a copy of this report to you by Ardencie Hall-Karambe with the intention of describing my experience as a Minority Fellow as well as provide a copy of my research findings.

As an adjunct member of the Economics and Accounting Department for the past two years, I must report a very positive experience. In the last semester alone, with the support of Alan Davis, the Department Chair, I have been given the opportunity, to work as a Fellow in the Department and, to participate in the interviewing process for two full-time vacancies within the Department. Departmental encouragement and guidance throughout the process contributed to the completion of the project despite obstacles in participation from students. Other faculty members also shared perspective on past research studies, specifically, Professors C. Tremblay and J. B. Johnson.

Ardencie Hall-Karambe who served as the Minority Fellow Chair met with me at the project's inception and facilitated the administrative process. She also ensured that I participated in the Minority Fellow Panel Discussion: Closing the Gap on April 7, 2006 which allowed me greater exposure to the administration, including yourself, as well as interaction with other fellows in other departments.

Overall, my experience as a Minority Fellow has been paramount in helping me increase my depth of understanding about the college and it has helped me to identify ways, in which, as a prospective faculty member, I can effectively contribute to the overall academic environment. I would like to express my sincere gratitude to those hard-working individuals who took the

additional time required to help me with this project. Those persons have been named. Thank you for the opportunity.

Sincerely,

Wayne W. Williams, Finance Fellow - Spring, 2006

cc Ardencie Hall-Karambe Alan Davis

## Community College of Philadelphia Finance Fellow Project – Spring, 2006

Presented to: Alan Davis, Department Chair, Economics & Accounting Arndecie Hall-Karambe, Minority Fellows Committee Chair

Prepared by: Wayne W. Williams, Minority Fellow – Finance

May 5, 2006

<u>Project Description</u>: To identify students who are Finance majors and registered in our Finance Curriculum to learn what their goals are and how we can better meet their needs while at Community College of Philadelphia.

<u>Project Outcomes</u>: The findings of this project will be reviewed and will guide future curriculum and/or course revisions and scheduling.

**Process**: Survey the Finance majors enrolled in the Spring 2006 semester to determine:

- How the student became a Finance major
- What their goal/s are while attending CCP
- Where would the student prefer to take their Finance courses
- When would the student prefer to take their Finance classes
- What their goal/s is/are upon graduation

With the assistance of the Economics and Accounting Department Chair, Alan Davis, a survey letter was developed and mailed to each student that was currently registered as a Finance major as of Spring, 2006. Of the (41) members of the group who received a letter, a sampling of (5) respondents, or 12% of the population was received. In addition, (3) students were personally interviewed. The total population sampling of (8), or 20%, is used to evaluate the established criteria. The objective to coordinate a Finance Roundtable discussion was not achieved and should be considered for greater participation and more accurate, conclusive findings.

However, there are some revealing data which should help the administration identify the goals and objectives of the Finance curriculum at Community College of Philadelphia (CCP). Compared to other community colleges<sup>1</sup>, CCP is the only institution offering a two-year degree in Finance. While there is an on-line program available through DeVry University, their curriculum requires in-class presence. Hence, it can be concluded that CCP may represent one of the only options for a two-year degree in Finance in the Delaware Valley. There is an apparent shift in curriculums at these other institutions that emphasizes Entrepreneurship as an alternation major in Business Administration.

Additionally, there have been some changes in the financial services industry, and within academia, which could affect our Finance majors such as the requirement of a four-year baccalaureate degree to acquire professional certifications such as the Certified Financial Planner<sup>2</sup>. Internet job searches have revealed that many employers offering entry-level corporate employment opportunities may require a bachelor's degree as the minimum requirement. In an interview with a current student majoring in Finance at CCP, he stated, "I plan to switch my major to Business Administration before I reach thirty credits, because Temple won't accept my credits as a Finance major."

<sup>&</sup>lt;sup>1</sup> There is no Finance Program as a major available at: Bucks County Community College, Montgomery County Community College, Burlington County Community College, Delaware County Community College and Peirce College.

<sup>&</sup>lt;sup>2</sup>Beginning in 2007, in addition to fulfilling the education requirement, a bachelor's degree in any discipline will be required in order to attain CFP certification. The college degree requirement is a condition of initial certification; it is not a requirement to be eligible to take the CFP® Certification Examination and does not have to occur before sitting for the exam or fulfilling the work experience. A bachelor's degree in any major from a regionally accredited U.S. college or university will be accepted, and evidence (photocopy of degree) will be required at the final stage of initial certification.

The data acquired from the survey respondents is revealing in many ways to their academic intention. All of the survey respondents answered that they self-selected Finance as their major and that they intended to complete the degree program at CCP. Despite not being encouraged to major in finance, the respondents clearly show that they have a keen interest in the study of finance. Sixty percent of the respondents stated that they plan to continue their finance studies at a four-year college. Of those who intend to complete their four-year degrees, they intend to complete their studies at either LaSalle University or Temple University, which are both area schools. One interviewee stated that he intended to transfer upon completion of the Finance curriculum at CCP to Drexel University.

The forty percent of the respondents, who intend to seek employment in the financial services industry upon completion of their CCP degree requirements, stated that they would pursue opportunities in banking or as a financial analyst. Employment opportunity for those with a two-year degree is shrinking due to increasing educational and work experience requirements in the industry. For example, employment as an entry-level Financial Analyst requires a bachelor's degree at some of the area's largest financial services employers<sup>3</sup>. However, there are many alternative career opportunities in the risk management sector of the financial services industry that students with an associate degree could pursue. Many of the higher-paying positions may require professional licensing and have a commission-based compensation package that our graduates would qualify to pursue. Because the students have self-directed their course of study in Finance, it is important that there be direct intervention through career counseling to capitalize upon the value of the Finance curriculum offered at CCP.

The retention rate amongst the respondents is high since none of the respondents answered that they chose finance as a major with the sole intent of earning credits in the area just to determine if the major was "right for me". The majority of the students chose weekdays versus weekends, which was the least preferred time, as the preferred time for taking courses. Those interviewed stated that they held part-time employment that allowed for them to take daytime courses. One interviewee was an employee of Wachovia bank and stated that he was eligible for up to \$5,000.00 of employer-based annual reimbursement of tuition. While this made his education affordable at CCP, he was concerned that he would have financial obstacles once he transferred to Temple University. Like CCP, both LaSalle University and Temple University offered the majority of their finance courses as part of their daytime course curriculum. However, forty percent of the survey respondents stated that they would like finance courses to be offered in the evenings and one such respondent stated that weekend classes was their primary preference for finance course offerings. Those students who prefer evening and weekend course offerings imply that they have full-time employment or lifestyle obligations that make the evenings and weekend course offerings more conducive to their respective schedules.

Of the four campuses, the Main Campus was statistically the most preferred and convenient location for the population studied. Second was the Northeast Regional Campus. Only one student indicated that they were interested in taking the courses on-line which may be more reflective of the CCP student population seem resistant to the integration of technology in their education versus in-class instruction. With regard to technology, I find it personally compelling that only one student respondent provided a CCP email address when given the option of

<sup>&</sup>lt;sup>3</sup> Job Searches at the following corporate web sites: <a href="www.wachovia.com">www.wachovia.com</a> (Wachovia), <a href="www.vanguard.com">www.vanguard.com</a> (Vanguard), <a href="www.prudential.com">www.prudential.com</a> (Prudential)

providing a personal email address and/or a CCP email address despite participating in a CCP research project. Alternatively, all respondents provided a personal email address. Obviously there is an inherent value to the in-class instruction within the finance curriculum that is a testament to the efforts of the faculty providing instruction in this area. The majority of courses currently offered in Finance seem properly scheduled during daytime hours on Main Campus.

The minority of respondents actually took finance courses required to complete the degree despite pursuing this course of study. The required finance courses to complete the degree includes: (1) FIN 151 – Insurance and, (2) FIN 191 – Financial Management which are equivalent to many of the first level courses offered at undergraduate institutions that our students are interested in matriculating into. Of those who did take courses in finance, the comments were very positive. Comments included, "Yes, I liked the wide variety of information taught and discussed which broadens my business and economic focus and interest and in other business areas like accounting and administration." Another student replied, "every course I have taken, I learned more and more information about the finance industry".

#### CONCLUSION

The purpose of this study was to understand the goals of CCP finance majors and to identify ways that the College can assist these students. Upon interviewing those registered with finance as their major, I found that none of the students were comfortably capable of verbally articulating the difference between accounting, economics or finance as an area of discipline, despite each program having a clearly different description. In addition, inquiry discovered that none of those interviewed had a role model or a mentor in the area of finance.

Considering that all of the respondents self-selected finance as a major, a clear opportunity exists to introduce the myriad of career opportunities to the students through the coordination of the CCP curriculum with industry professionals and institutions. Self-selection and a general lack of knowledge about the evolution and requirements of the industry suggest a need for academic advising to those registered as Finance students. The restrictive nature of many of the area's undergraduate institutions regarding transfer from our Finance degree program may also suggest that a revision from an A.A.S. degree in Finance to a A.A.S. degree in Business Administration with a Certificate in Finance may prove more valuable to the prospective future CCP graduate. Clearly finance is a critical component of study in business and our faculty and administration have clearly made the courses relevant to the students. Lastly, it is suggested that inter-group interaction amongst these self-selected majors be encouraged to increase networking opportunities while enrolled at CCP.

April 3, 2006

Dear Finance Major:

You are receiving this letter because you are currently registered as a Finance major here at the Community College of Philadelphia. In order to ensure that we are meeting the expectations of our Finance students, we are requesting your participation in a short survey which will help us gauge a few important considerations in the development of the Finance curriculum.

The survey listed on the back of this letter will take approximately five minutes to complete. Please complete the survey questionnaire, place in the self-addressed envelope and mail it back by Friday, April 14, 2006. Alternatively, if it is easier for you to do, bring the completed form to the Main Campus, Bonnell Building – Room B2-22 (Division of Business & Technology).

We are planning a roundtable discussion for Finance majors on Thursday, April 20, 2006 on the Main campus to discuss the results and to facilitate live discussion about the Finance curriculum here at the Community College of Philadelphia. If you are interested in attending, please RSVP via email to: Wayne Williams at wwilliams@ccp.edu.

Thank you for taking the time to complete the survey. Your perspective is invaluable.

Sincerely,

Wayne W. Williams, Finance Fellow

## COMMUNITY COLLEGE OF PHILADELPHIA FINANCE MAJORS QUESTIONAIRE – Spring 2006

Which of the following choices, best describes your goal upon graduation from CCP:

- a). Transfer to a four-year school
- b). Seek employment in the financial services industry

If you answe	red (a) to the prior question, which four-year school(s) are you considering?
If you answe	red (b) to the prior question, what position or company interests you?
How did you	become a Finance major at Community College of Philadelphia?
a).	Self-selected the program.
b).	Placed into the program by a counselor and/or advisor.
What was yo	ur goal in majoring in Finance?
a).	Complete the degree program at CCP.
b).	Earn credits in the subject area to determine if this is the right major for me.
When should	courses in Finance be offered?
a).	weekdays
b).	weeknights
c).	weekends
Where shoul	d courses in Finance be held? Choose top (2) choices:
a).	Main Campus
b).	Northeast Regional Center
c).	Northwest Regional Center
d).	West Regional Center
e).	On-line
Have you tak	ten any courses in your major? If so, which courses have you completed?
Did you enjo	by the course? If so, what did you like about the course. If not, why not?
Do you use a	different email address than the one provided by CCP? If so, what is it?
What is your	CCP Email address:@
ccp.edu <b>INST</b> self-addressed	RUCTIONS: Thank you for your participation. Please enclose the completed survey in the l envelope or return to the Business & Technology Office (B2-22) in the Bonnell Building Williams by April 21, 2006.

### **APPENDIX B**

Comments from Student Surveys

- Graduates
- Current Students
- Former Students

**NOTE:** Surveys for all three cohorts were collected via US Mail and electronically through Survey Monkey. To view the complete reports for all cohorts please contact the Office of Academic Assessment and Evaluation. Appendix F contains the student responses for all cohorts, collected in both formats for the open-ended questions only. Not every individual who responded to the questionnaires responded to all the questions.

#### **Graduates:**

- Q. Which of the following reasons were important to you when you enrolled in the Finance Program at CCP?
  - To obtain "dual" degrees in Accounting and Finance
- Q. Did you accomplish the educational objectives that you set for yourself at Community College of Philadelphia?
  - That helps to move to the position of Inventory Control Specialist and we achieve the goal of 99% against 1.2 million cases counted.
- Q. Name of the most recently attended college:
  - Kennedy-Westrern (sic) University
  - Drexel University
  - CCP
  - Rosemont College
  - Peirce College
- Q. If transferred to another college, how well did the Finance Program prepare for the academic demands at the college to which you transferred?
  - Kennedy-Western offered an online degree program for a combined BS and MS degree. Credits received at CCP were applied to both programs.
  - Overall it is good and I really appreciate all courses.
  - Once enrolled in my Finance and certain management courses some of the material helped prepare me for my business courses.
- Q. Were you satisfied with the support our received for the program faculty? Give examples.
  - Instructor availability.
  - They helped choose my courses in a timely manner.
  - Advice for employment
  - Professor feedback and one-on-one time if needed.
  - Guidance Counselor was excellent in helping me to pick and schedule classes
- Q. What do you think/feel are the strengths of the CCP Finance Program?
  - The program laid a definite foundation for risk management and a good introduction to Financial Management. I entered the program with interests in Real Estate and Accounting and gained a useful perspective in these areas.
  - They give the essentials by using the same curriculum as 4-year colleges.
     That's why CCP is excellent by taking all courses you need for a 4-year college.
  - Good courses when offered.
  - Open door to an accounting career

- Q. What do you think/feel needs to be changed or added to the Finance Program in order to improve the Program?
  - We need to add more Accounting courses and maybe some courses in logistics and transportation part of warehousing and inventory.
  - Other courses more frequently.
  - I felt that Accounting I prof needed to learn better teaching skills in addition to the macroeconomics prof he gave tons of notes and some of the hardest exams while he never really explained the materials we copied the notes while he slept.
- Q. What is your current job title and what type of work you do in your primary job?
  - Consultant (self employed)
  - Assistant Controller
  - Inventory Control Specialist Have to keep accuracy level at 99% at all times. Control of damages/scrap/warehouse of 800,000 sq. ft. and almost 2,000,000 cases of hygiene products, incontinences and diapers.
  - Junior Accountant process check, account reconcilement.
  - Bank Teller Account for deposits & withdrawals, other activities as assigned.
  - Clerk Typist III Judge Assistant
- Q. Was your enrollment in the Finance Program helpful to you in getting this job?
  - No, Still at current job as when I enrolled in the Program
- Q. Were you employed in this job prior to enrolling in the Finance Program at CCP?
  - No
  - No
  - No, Finance Program helps to understand the concept of the inventory accuracy and customer satisfaction.
  - No, I'm from another culture. I had to be able to prove that I might function in an English banking environment.
  - Yes.
  - No
- Q. What courses or topics could have been added to the Finance curriculum that would have been more useful to you in performing your current job?
  - It is important to know Microsoft Office applications such as advanced courses in Excel and Access the use of spreadsheets xxxxxx in Access. Very demanded (sic).
  - None
- Q. How many hours per week on average do you work at this job?
  - 20
  - 40
  - 35

- 45 50
- 37.5
- 40

#### **Current Students**

- Q. Which of the following reasons were important to you when you enrolled in the Finance Program at CCP?
  - Get general knowledge of finance
- Q. How well is the CCP Finance Program preparing you for transfer to another college?
  - The classes I have taken at the main and the NW campus has been a good experience most of the time. Now that I'm closer to the end I'm finding that a lot of classes aren't available when I need them, and that is beginning to be a little frustrating. Because of this I've been forced to take two classes online and both times the experience was not a god one. The professors are really not interested, they don't respond to emails and if/when they do it's too late. It really seems as if it's just an easy way to collect a paycheck for them.
  - I haven't started the Finance Program. It has been my dream to do this
    course as major and I will do my best to be one of your best students
    because it is something that I want to master. I put everything before God.
  - Currently i'm (sic) in my first semester, things are going well so far, so i
     (sic) don't have much to comment on just yet, although i'm (sic) sure it
     would be a positive one.
  - Most of the credits are transferrable to different schools.
  - Actually, I haven't take (sic) a lot of major courses yet.
  - As a Finance Major, the Finance courses i (sic) am taking really grab my
    interest. I prefer the teachers that teach the Finance courses opposed to
    those who teach the other general education courses.
- Q. How well is the CCP Finance Program preparing you for obtaining a job in your desired field?
  - Teachers do not seem very engaged at all in some online courses. They
    make reference to books they never asked students to read. They utilize
    presentations that contain outdated or incorrect data, often confusing
    students about reading material and exam expectations.
  - A lot of courses are very informative.
  - Currently i'm (sic) in my first semester, things are going well so far, so i
     (sic) don't have much to comment on just yet, although i'm (sic) sure it
     would be a positive one.
  - There are no contracts in force with employers looking to hire graduates of the program.
  - Actually, I haven't taken a lot of major courses yet.

- I am not too far into my Finance courses. I completed my general
  education curses first and I am focusing on the finance courses now. So
  far so good.
- Q. Do you think you are accomplishing the educational objectives that you set for yourself at Community College of Philadelphia?
  - I came into CCP with the mind frame that this is just the beginning of my future. Starting at CCP I realize that I really do appreciate education and that will get me where I need to be.
  - Too early to make a comment just yet. Although I am sure it will be a
    positive one.
  - Would like to have completed it faster.
- Q. What do you think are the strengths of the Finance Program?
  - Accounting and Stat classes
  - I have only taken two courses.
  - Finance is a major part of everyday life and having this program will allow many people who can not afford to go straight to a university, or affraid (sic) to start at a university an opportunity.
  - Its contents in terms of given courses.
  - Too early to make a comment just yet. Although I am sure it will be a
    positive one.
  - The courses encompass a variety of the things.
  - Good teachers and instructions that prepare people for future job.
  - Seems like the Finance teachers care more. They do not want to just teach
    it, but they want u (sic) to understand it. They want the student to ask
    questions and they themselves ask questions.
  - Not bad.
- Q. What do you think needs to be changed or added to the Finance Program in order to improve the program?
  - Remove management classes.
  - It seems to me that the college just send (sic) everybody to the 098 courses without regards of college level writing preparation. They see a foreign student or a person who has been out of college for a while and they just assume the person needs the curse. They should a better job of weeding out people out of unnecessary courses.
  - More evening classes/courses on the roster each semester.
  - Some teachers are taking advantages on online classes. They make you
    pay for the book and also the website acces (sic) code. Then i (sic) think
    we as student (sic) could practice more in the finance field like going to
    some office or administration to see how things really work such as
    accountant office, management etc...

- I'm not sure. I haven't attended another college so I can't draw on any pro's and con's at this time.
- Add back the finance course that were removed as an option to the student on a particular study (sic).
- Help me learn more skills about finding a job.
- Added (sic) more mathematics courses.
- Q. Are you satisfied with the instruction you are receiving? If no, why not?
  - At 75%
  - I would like for my instructors to issue to (sic) book/s for the course and not teach from their own personal experiences. Very hard to follow for home work reasons!!!
  - Because the professors seem to get disgruntled when their advise/opinion is not used by the student.
- Q. Are you satisfied with the support you are receiving from the program faculty? If yes, please give examples of the type of support you are receiving.
  - Nobody is ever available to pick up the phone. For people who work is a
    pain in the neck to have to make an extra trip to the college just to get a
    question answered.
  - Mr. Lindsay Sinclair and Ms. Diane Kae have been very supportive and informative. Keep up the good work!!! During me (sic) enrollment process they were there with me all the way. Without them my enrollment in ccp (sic) probably wouldn't have been a smooth transition as it has been. Again, keep up the good work!
  - It is hard for your thoughts to be heard when the faculty are not only coworkers but friends outside of the school environment.
  - For example, my one teacher helped everyone in the class understand the major they should be taking if planning to go to a four year College (Core to core agreements, etc...).
- Q. Are you satisfied with the support you are receiving from the program faculty? If no, please give examples of the type of support you are receiving.
  - Tutoring
  - Pick up the phones ;-)
  - I have to be honest and say that not all, but many of the faculty at CCP can be rude and/or not very helpful. Through out the years at CCP I have had to find my own way many times.
  - I need the faculty to get involved more.
  - I haven't turn to the faculty for help and I don't know where to get help.
- Q. What is your current job title and what type of work do you do in you primary job?
  - I am the Executive Assistant for the CEO of a financial company.
  - Claims analyst Mortgage Insurance/Default and Foreclosures
  - I'm self employed. I provide transportation to people.

- Tutor
- Waiter
- Q. How could your Community College of Philadelphia education be more useful to you in performing your job?
  - It is not applicable.
  - To just continue to provide courses.
- Q. How many hours per week on average do you work in this job?
  - 40 hours per week
  - 45
  - 45
  - 2 hours
  - 30 40

#### **Former Students**

- Q. Which of the following reasons were important to you when you initially enrolled in the Finance program at CCP?
  - I currently work as a Payroll Booker and want to further my education and become Payroll Administrator and then an Accountant.
- Q. What factors led you to leave the Program before completing it?
  - I didn't leave. My company gives us a set amount a year for tuition reimbursement
  - I'm still in the program. I need to take the fall off for my children.
  - · Relocated.
- Q. Which of the following describe what you have done since leaving CCP?
  - I am still working and plan on returning in the winter to retake Macroeconomics 181.
  - Obtained an Associates degree.
- Q. What do you think are the strength of the Finance Program?
  - I haven't been in the program long so I really don't know at this point in time
  - The Finance Program really helps because it's a struggle to pay for education the economy.
  - It is a good major for someone like me.
  - Can't remember. Has been a long time.
- Q. Were you satisfied with the instruction your received?
  - No. Reason being is because I took my first finance class online and I am more of a hands-on person.

- Q. Were you satisfied with the support you received from the program faculty? If yes, please give an example of the type of support you received.
  - The faculty helped with choosing my classes and was there for me at all times.
  - Always very helpful. Didn't mind explaining things further.
- Q. What do you think needs to be changed or added to the Finance Program in order to improve the program?
  - I was satisfied. I don't know what needs to be improved.
  - I don't think so.
  - Can't remember.

#### **Data Sources and Calculations**

#### **Industry Data**

In order to capture a complete picture of industry employment, EMSI basically combines covered employment data from Quarterly Census of Employment and Wages (QCEW) produced by the Department of Labor with total employment data in Regional Economic Information System (REIS) published by the Bureau of Economic Analysis (BEA), augmented with County Business Patterns (CBP) and Non-employer Statistics (NES) published by the U.S. Census Bureau. Projections are based on the latest available EMSI industry data, 15-year past local trends in each industry, growth rates in statewide and (where available) sub-state area industry projections published by individual state agencies, and (in part) growth rates in national projections from the Bureau of Labor Statistics.

#### **Occupation Data**

Organizing regional employment information by occupation provides a workforce-oriented view of the regional economy. EMSI's occupation data are based on EMSI's industry data and regional staffing patterns taken from the Occupational Employment Statistics program (U.S. Bureau of Labor Statistics). Wage information is partially derived from the American Community Survey. The occupation-to-program (SOC-to-CIP) crosswalk is based on one from the U.S. Department of Education, with customizations by EMSI.

#### **Educational Attainment Data**

EMSI's educational attainment numbers are based on Census 1990, Census 2000, the Current Population Survey, and EMSI's demographic data. By combining these sources, EMSI interpolates for missing years and projects data at the county level. Educational attainment data cover only the population aged 25 years or more and indicate the highest level achieved.

#### **State Data Sources**

This report uses state data from the following agencies: Pennsylvania Department of Labor and Industry, Center for Workforce Information and Analysis.

Region: Phila area
County Areas: Bucks, Pennsylvania (42017), Delaware, Pennsylvania (42045), Montgomery, Pennsylvania (42091), Philadelphia, Pennsylvania (42101)



SOC Cod	e Description	2011 Jobs 20	20 Jobs	Change %	Change C	)penings	Openings	Openings ur	ly Wage Education Level
13-2051	Financial analysts	7,934	9,254	1,320	17%	2,567	32%	285	\$26.33 Bachelor's degree
13-2052	Personal financial advisors	14,292	18,666	4,374	31%	5,678	40%	631	\$14.08 Bachelor's degree
13-2053	Insurance underwriters	1,854	1,704	(150)	(8%)	514	28%	57	\$29.13 Bachelor's degree
13-2061	Financial examiners	335	431	96	29%	151	45%	17	\$39.74 Bachelor's degree
	Total	24,415	30,055	5,640	23%	8,911	36%	990	\$19.68

Source: EMSI Complete Employment - 4th Quarter 2010

Region Info Region: Philadelphia, Pennsylvania (42101)



SOC Code	Description	2011 Jobs 20	20 Jobs	Change	% Change O	penings O	penings	Annual Openings	2010 Education Level Median Hourly Wage
13-2051	Financial analysts	2,334	2,654	320	14%	692	30%	77	\$33.93 Bachelor's degree
13-2052	Personal financial advisors	2,361	2,911	550	23%	770	33%	86	\$21.74 Bachelor's degree
13-2053	Insurance underwriters	624	506	(118)	(19%)	171	27%	19	\$32.16 Bachelor's degree
13-2061	Financial examiners	204	270	66	32%	100	49%	11	\$38.26 Bachelor's degree
	Total	5,523	6,340	817	15%	1,733	31%	193	\$28.76

Source: EMSI Complete Employment - 4th Quarter 2010

APPENDIX D	
Strategic Plan 2008 – 2012 Strategic Direction I and II	

# Strategic Directions, Goals and Planned Outcomes

#### STRATEGIC DIRECTION I:

Enhancing quality and accountability through improved organizational unit effectiveness; better program, course and classroom assessments; strengthened general education; achieving parity in student outcomes; and responding effectively to external accountability expectations.

### **Strategic Goals**

- The College will enhance quality, innovation and effectiveness in the delivery of academic, administrative and student support services.
- The College will establish a more student-centered culture.
- The College will identify and implement improved strategies to support course and program assessment and renewal.
- Building upon current efforts, a college-wide approach to assess student learning at the classroom level will be developed and implemented.
- The College will ensure that a viable general education experience is offered that meets the educational needs of students.
- The College will increase the academic success of students, placing particular emphasis
  on the success of student groups that have been underserved by higher education.
- The College will work to refine current and develop new accountability standards and
  effectiveness indicators that meet the expectations of external stakeholders and are
  supportive of a comprehensive Community College mission.

#### **Planned Outcomes**

- Ongoing use of organizational unit assessment information to improve unit efficiency and effectiveness.
- Adoption of promising business and educational practices that are successfully used at peer institutions.
- Demonstrated improvement in classroom-based student success measures.
- Documented increase in student satisfaction with all aspects of their college experience.
- Effective use of classroom-based assessments by faculty to improve teaching methods and student learning outcomes.
- Comprehensive implementation and assessment of new general educational requirements.
- Usage of effectiveness indicators to meet external stakeholders' accountability expectations for the College.
- Improved student outcomes for all student groups, including short-term student persistence, success in gatekeeper courses and graduation levels.

#### STRATEGIC DIRECTION II:

Ensuring effective enrollment management by improving the College's image; enhancing marketing efforts; strengthening recruitment and retention of students; and expanding program delivery services.

#### **Strategic Goals**

- The College will maintain, build upon and grow the image campaign and messaging strategy that reflects the mission and supports the College's achievement of programmatic and financial success.
- The College will review, refine and implement comprehensive marketing strategies that
  utilize targeted approaches tied directly to the College's mission, recruitment strategies
  across multiple target audiences, new strategic initiatives, awareness building and imageenhancement goals.
- The College will enhance and create new systemic support structures designed to
  encourage student enrollment, student academic success and persistence at the College
  until their educational goals are achieved.
- The College will develop new and enhance existing partnership programs with the School
  District of Philadelphia and other Philadelphia schools, designed to promote students'
  subsequent enrollment and success in higher education in general, and at the College
  specifically.
- The College will strengthen current and create new flexible course and program delivery options.

#### **Planned Outcomes**

- Improved College image among key stakeholders.
- Enhanced governmental and foundation financial support for the College.
- Growth in individual private gift-giving.
- Achievement of College-wide and program-level enrollment targets.
- · Achievement of annual student persistence targets.
- Growth in degrees awarded annually.
- Annual improvements in student persistence and academic success levels.
- Redesigned academic and student support services for all credit and noncredit students.
- Demonstrated improvement in the percentage of credit and noncredit students who achieve their
  educational goals for enrolling at the College.
- Expanded program opportunities including short-term certificate programs, additional accelerated program options and increased distance learning opportunities.
- Increased student satisfaction with the availability of course and delivery options at the College.
- Successful partnership programs expanded in size to more closely align with scale of need, where feasible.
- Introduction of new partnership programs reflectingpriority needs of region.

# Community College of Philadelphia

# Academic Program Audit: Fire Science Program

Division of Liberal Studies

Authors: Tom Garrity Linda Hansell

Date: May 16, 2010

# **Table of Contents**

I. Executive Summary	2
II. Program	3
III. Faculty	10
IV. Outcomes and Assessment	13
V. Resources	21
VI. Demand and Need for the program	21
VII. Operating Costs and Efficiency	22
VIII. Findings and Recommendations	23
IX. Appendices	25
Appendix A: Fire Science Brochure	25
Appendix B: Fire Science Advisory Committee Members 2010-2011	27
Appendix C: Student Survey Results	28
Appendix D: International Fire Science Accreditation Congress List of Accredited Programs	47

#### I. Executive Summary

The Fire Science Program at Community College of Philadelphia began in 1971. It resides in the Social Sciences Department of the Division of Liberal Studies. The Fire Science Program is designed to serve the needs of Philadelphia firefighters desiring to progress in expertise and rank. It also prepares high school graduates and those seeking a career change to become firefighters or to enter the growing fields of fire safety and public safety administration.

The Fire Science curriculum integrates material specific to firefighting and prevention with general education courses. To graduate with the Associate in Applied Science (A.A.S.) degree in Fire Science, a student must complete a minimum of 62 credits as prescribed and attain a minimum grade point average of 2.0 ("C" average).

There are no full-time faculty members in the Fire Science Program. All faculty members are fire service professionals who bring a wealth of experience into the classroom. There is an active Fire Science Advisory Committee, whose membership includes the Fire Commissioner of the Philadelphia Department, the Deputy Commissioner, the Deputy Chief of the Philadelphia Fire Academy, the President of the Philadelphia Firefighter's Union, a nationally recognized fire investigator, a safety specialist, and a student.

Strengths of the program include the quality of the teaching faculty, the strength of the course content, the high level of academic achievement of students in the program, the high level of student satisfaction with the program, and cost effectiveness. In addition, the program provides very important services to the City of Philadelphia by educating firefighters and aspiring firefighters and by preparing students for leadership positions in the Fire Service and related fields such as pre-fire planning, emergency management, risk management, building inspections, fire investigation, and code enforcement. Philadelphia firefighters who earn the A.A.S. Degree in Fire Science receive a half-point addition to their final score on every promotional examination they pass.

There is a formal articulation agreement between the College's Fire Science Program and Holy Family University's Bachelor's degree program in Fire Science and Public Safety Administration.

Recommendations in this audit focus on developing an enrollment management plan that works towards increasing the number of students in the program and the number of students who graduate from the program, the use of alternative instructional delivery formats, diversification of the instructors, investigating new technologies that could enhance instruction, exploring certifications that correspond with appropriate Fire Science courses, and increasing curricular and extra-curricular connections and collaborations between the Fire Science program and other programs at the College.

#### II. Program

#### Mission of the program

The mission of the Fire Science program is to prepare students for leadership positions in the fire service or in a related field such as code enforcement, building inspections, prefire planning or risk management.

#### Major goals of the program

The goals of the Fire Science program are to provide students with an understanding of how fire departments, fire prevention codes, fire investigations and fire-prevention public education programs work together to protect the community from the ravages of fire. Students use a systematic process to analyze, plan for and manage commonly encountered fire emergencies such as structure fires, with an understanding of how hazardous materials and building construction will influence fire suppression, firefighter safety and emergency scene management.

The Student Learning Outcomes for the Fire Science Program state that upon completion of the program, graduates will be able to:

- Demonstrate skills needed for leadership in the fire service or a position in a related field such as code enforcement, pre-fire planning, building inspection, risk management or emergency planning.
- Demonstrate their understanding of fireground strategy and tactics, the occupational risks firefighters face and the health and safety management strategies available to reduce injuries.
- Articulate the requirements for fire detection and suppression systems in various types of buildings.
- Prepare a pre-fire plan for a building using computer-assisted design software to draw floor and site plans.
- Articulate their understanding of the scientific approach to fire investigation as well as the important role that fire investigation and fire prevention programs play in reducing a community's risk of fire.
- Demonstrate their understanding of building construction and hazardous materials.

#### How the Fire Science Program's Goals Support the College's Mission

The Fire Science Program's mission to prepare students for a leadership position in the fire service or in a related field aligns well with the College's Mission to "provide a coherent foundation for college transfer, employment, and life-long learning" and to prepare students "to be informed and concerned citizens."

The College's Vision Statement also lists as an ideal having "strong and mutually beneficial partnerships with ... community organizations and governmental agencies that model effective community-based educational programs." The Fire Science Program embodies this ideal through its relationship with three key stakeholders: The

Philadelphia Fire Department, the local Sprinkler Fitters Union, and Holy Family University.

The Philadelphia Fire Department (PFD) has been a Fire Science Program stakeholder since the inception of the program and remains an important advocate and advisor today. The Philadelphia Fire Commissioner, his Deputy Commissioner of Administrative Services, the Director of the Fire Academy and the President of the International Association of Firefighters, Local #22 are all members of the Fire Science Program Advisory Committee. In addition, the PFD provides tuition reimbursement to its uniformed members for successfully completing courses required for the Fire Science degree, and Philadelphia firefighters who earn the A.A.S. Degree in Fire Science receive a half-point addition to their final score on every promotional examination they pass.

The Local Sprinkler Fitters Union, located near the Northeast Regional Center (NERC), allows the *Detection and Suppression Systems* class to use its lab. This saves the College money and space, creates a quality learning experience for the student, as well as strengthens the partnership between the College and an organization that potentially could provide employment for our students.

The renewal in June 2008 of the articulation agreement with Holy Family University that allows CCP students to transfer a maximum of 75 credits reaffirms the value of the A.A.S. Degree in Fire Science to Holy Family University.

#### **History of the Program**

The Fire Science Program started in 1971 with the mission of providing a continuing education opportunity for firefighters and individuals working in a related field, as well as pre-employment education for students wishing to become firefighters. The Philadelphia Fire Department has played an integral part in the birth and development of the program. From the start of the program, all instructors have been full-time professionals in fire service or related careers who teach part-time.

Holy Family College (now a university) instituted a baccalaureate degree program in Fire Science to accommodate firefighters wishing to continue their education in fire science after graduating from Community College of Philadelphia. In 1991, the enrollments in both the Fire Science Program at CCP and the Fire Science Program at Holy Family were very low. The then-Fire Commissioner agreed to provide the following incentives/supports to keep the programs operational:

- 1. Limited tuition reimbursement for firefighters taking courses at Community College of Philadelphia and Holy Family College
- 2. A subject matter expert/PFD liaison to evaluate the Fire Science curriculum at both colleges In conjunction with the evaluation, the PFD Liaison received permission from PFD to offer CCP Fire Science courses at the Philadelphia Fire Academy and at the Fire Administration Building. This change in location for the offering of Fire Science courses combined with tuition reimbursement and the refinement of a Philadelphia Fire

Department policy to allow firefighters to more easily schedule work tours to attend college classes led to increased enrollment. By the spring of 1995 there were 58 students in three class sections. Fire Science courses continue to be offered by the College at the Philadelphia Fire Academy (in addition to the Main campus and NERC).

In 1995, three new courses were added to the Fire Science curriculum to reflect new developments in the field of Fire Science:

- **FSCI 281: Fire Investigation**: This course acquaints students with the theories of fire investigation. Methodology of fire investigation and motives of arsonists are discussed, as are the formulation and testing of a hypothesis with regard to the origin and cause of a fire.
- FSCI 291: Computer-Assisted Pre-Fire Planning: In this course, students create, maintain and enact pre-fire plans for a variety of building occupancies and facilities. Students use Computer Assisted Design (CAD) technology, specifically a CAD program called the Fire Zone, to draw or revise a building site plan and floor plans, as well as to plot the location of important building fire protection features such as standpipe connections, sprinkler valves and smoke zones.
- FSCI 181: Building Construction for the Fire Service: This course provides firefighters with an understanding of building systems and building materials (including newer, light-weight materials). Understanding how a structure is constructed and how it supports its load is important to firefighters when the building is involved in fire. This course introduces students to construction terminology, methods, systems and materials.

#### **Description of the curriculum**

The Fire Science Program is open to all interested students. To earn the Associate in Applied Science Degree in Fire Science, the student must complete 30 credits in required Fire Science courses, six credits in English composition, eight credits in Natural Science, six credits in social science, three credits in mathematics, six credits in humanities and three technological competency credits.

**FIRE SCIENCE COURSE SEQUENCE** Course Number, Name, Prereq. & Coreq. Credits Gen Ed Req.

#### FIRST SEMESTER

FSCI 104 – Fire Prevention and Building Codes

ENGL 101 - English Composition I

SCI 111 – Emergency Scene Management

MATH 118 - Intermediate Algebra or higher

MATH 117

MATH 117

MATH 117

MATH 118 - Introduction to Occupational Health and Safety for Firefighters 3 credits

#### SECOND SEMESTER

ENGL 102- English Composition IIENGL 1013 credits ENGL 102, Info LitFSCI 181- Building Construction for the Fire Service3 creditsCHEM 110- Introductory Chemistry4 credits Natural Science

3 credits FSCI 271 – Hazardous Materials

CIS 103 – Applied Computer Technology 3 credits Tech Comp

#### THIRD SEMESTER

Social Science Elective 3 credits Social Sciences

FSCI 172 – Fire Detection and Suppression Systems 3 credits FSCI 221 – Fire Prevention and Protection 3 credits

Foreign Language (first of two semester sequence) 3 credits Humanities Am/Global Diversity 4 credits Natural Science

PHYS 105 – Survey of Physics

#### FOURTH SEMESTER

3 credits Social Sciences Social Science Elective

FSCI 281 – Fire Investigation 3 credits FSCI 241 – Fire Administration 3 credits FSCI 291 – Computer Assisted Pre-Fire Planning 3 credits

Foreign Language (second of two semester sequence) 3 credits Humanities

To qualify for the Associate in Applied Science (A.A.S.) degree in Fire Science, a student must complete a minimum of 62 credits as prescribed and attain a minimum grade point average of 2.0 ("C" average). All General Education requirements are met through required courses (as indicated above) except for the Writing Intensive requirement and the **Interpretive Studies** requirement. Therefore, in order to graduate, students in this program must choose one course that is designated Writing Intensive and one course that is designated **Interpretive Studies**. The same course may be used to fulfill both requirements. (See Appendix A for the Fire Science Program brochure.)

#### **Internal program coherence**

The Fire Science curriculum is designed in a logical sequence and directs the student to enroll in specific courses each semester.

#### Revisions to the curriculum since the last audit

In 2004, the College conducted the most recent audit of the Fire Science program. The audit found that students in the Fire Science Program performed well in both fire science and general education courses. A reported strength of the program was a knowledgeable and concerned faculty. The audit found that the core Fire Science courses offered comply with the Fire and Emergency Services Higher Education (FESHE) model curriculum and may even position Fire Science graduates "ahead of the curve" in Fire Science education. The Audit concluded with four recommendations for changes to the Fire Science curriculum:

- 1. The program faculty will develop a plan for using alternative delivery formats to meet the needs of current and prospective students
- 2. The Program Coordinator and the Department Head should meet with the appropriate representatives at Holy Family University to review the articulation agreement
- 3. Review and revise the Fire Science program curriculum to address the curricular issues raised in this audit, specifically the issue of directed electives

- that have not run in recent semesters and have not been documented in accordance with Act 335 guidelines
- 4. Publish a five-year fire science course schedule

Recommendations two through four above were implemented. The first recommendation, regarding alternative delivery formats for Fire Science courses has not been implemented. The topic of an alternative format for Fire Science courses was discussed at the 2006 Fire Science Advisory Committee meeting. Differing opinions were offered and no action was taken by the faculty. To date, all Fire Science courses are offered in the traditional class room format. As it has been five years since the Advisory Committee addressed this issue, and as students continue to request on-line courses, it is recommended by this auditor that the issue of alternative delivery formats be revisited and that distance education courses or hybrid courses be developed. (See Findings and Recommendations, p. 24)

In April of 2005 a proposal for minor curriculum revisions was done that suggested four changes to the Fire Science Curriculum:

- 1) Change the directed elective choices for the required management course. Students will still have the option to select a management directed elective, but they will choose from three management courses that do NOT have a pre-requisite management course requirement. Students will select one management course from either Management 121: Introduction to Business (currently being revised); Management 261: Introduction to the Law and the Legal System; or Management 262: Business Law.
- 2) Eliminate the prerequisite of Chemistry 110 for FSCI 271: Hazardous Materials
- 3) Eliminate FSCI 111: Emergency Scene Management as a pre-requisite for FSCI 291: Computer Assisted Pre-Fire Planning
- 4) Require two semesters of a foreign language

In 2009, a course revision eliminated the Management course requirement and was replaced with the requirement to complete CIS 103: Applied Computer Technology. Course addenda/amendments for Fire Science 271: Hazardous Materials and Fire Science 291: Computer-Assisted Pre-Fire Planning were also done, and the College approved the curriculum revisions.

#### **Curricular Innovations and Departmental Organizational Changes**

In 2006, the program moved from the Department of Design Technology to the Social Sciences Department. This move was done to foster collaboration and connections between the Fire Science Program and other programs at the College that educate students for positions as civil servants such as police officers, justice workers, and programs that may use overlapping technology, such as Geographic Information Systems (GIS).

#### **Future Directions in the Field/Program**

There are several trends in the field of Fire Science today. The first is the alignment of the Fire Science curriculum with the Fire and Emergency Services Higher Education Conference (FESHE) model curriculum. At the FESHE conference in 2000, the National Fire Science Degree Programs Committee (NFSDPC) identified six core associate-level fire science courses and eight other non-core associate-level fire science courses for a model Fire Science associate degree curriculum. According to the U.S Fire Administration, the purpose for designing a model Fire Science curriculum is "problem-free student transfer between schools and crosswalks for those students who apply their academic course work in preparation for NFPA and EMS standards and certification."

The College's Fire Science Program Director attended the FESHE conference and was part of a committee that designed the model Fire Science curriculum. He reported that CCP's curriculum aligns well and perhaps improves on the FESHE model curriculum. CCP courses are held at the National Fire Academy and the Emergency Management Institute, and in addition, several students have completed the Executive Fire Officer Program. The College's dual admissions and articulation agreement with Holy Family University allows CCP students to transfer all of their credits to a regionally accredited Bachelor's degree program.

The second trend is Fire Science program accreditation through the International Fire Service Accreditation Congress (IFSAC). The International Fire Service Accreditation Congress (IFSAC) is a peer driven, self-governing system that accredits both fire service certification programs and higher education fire-related degree programs. As of April 2010, IFSAC had accredited 21 associate degree programs (including the program at Montgomery County Community College) and four bachelor degree programs.

To have a program accredited by IFSAC, the college or university must apply for accreditation and, if accepted, complete an in-depth self-study of the program and institution. The Fire Science Advisory Board has discussed the pros and cons of accreditation for the College's Fire Science program and has concluded, based on the accreditation process and the cost associated with accreditation (\$1,400 per year membership fee to belong to IFSAC, a \$500 application fee for accreditation, and an estimated cost of \$5,000 to \$7,000 for the team visit required every five years), that accreditation of the College's program is not necessary at this time. The added value of accreditation is unclear, and it is expensive. The Advisory Board concluded that if the College did not have a policy in place to audit its own programs every five years, IFSAC accreditation might be worthwhile, but with the College's own quinquennial audit of the Fire Science program, IFSAC accreditation would be redundant without offering additional value at this time.

There are several technologies changing the world of pre-fire planning. Pre-fire planning software allows firefighters to develop electronic pre-fire plans for structures in their city and store them on remote servers. Fire companies across the city can access the plans

(using the internet) on Mobile Data Computers that are mounted in the fire truck. Fire companies can share their pre-fire plans with other fire departments so that firefighters responding to other cities or towns can view the plan for the building while responding. This software allows first responders to integrate digital photos, satellite imagery, pictometry and GIS technology into the plan. Further research is warranted to ascertain the costs and benefits of acquiring this software for use in the Fire Science Program (See Findings and Recommendations, p. 24)

Another trend today in various industries, including fire service, is to use simulation software for training. Using sophisticated computer programs to simulate an emergency allows students to learn from their mistakes without the loss of life or property. Simulation technology would be an enhancement for FSCI 111: Emergency Scene Management. In this course, students use emergency scene management tools such as the Command Sequence to develop an action plan for hypothetical structure fires. The instructor uses digital photos with simulated smoke added to the photo to provide the scenario. With simulation technology the instructor could present a more realistic scenario that would allow a technician to increase fire and smoke condition with time and to decrease the fire and smoke to simulate extinguishment. This technology is expensive and requires extensive technical support, both to create the scenarios and to keep the program up and running during class. Further research is warranted to ascertain the costs and benefits of acquiring this software for use in the Fire Science Program. (See Findings and Recommendations, p. 24)

The Fire and Emergency Services Training Network (FETN) is a fee-based service that supplies video for fire service training. The Philadelphia Fire Department subscribed to FETN, and since most of CCP instructors are active or retired members of the Philadelphia Fire Department, they had access to this video library. FETN is now online and password protected. This service has value for several CCP courses and is a service that the college should consider. The cost is approximately \$1,300.00 per year with an additional fee of \$60.00 per year for each instructor requesting access.

Other possible future directions for the program include:

- Offering additional courses each year. (See Student Survey results, p. 19, and Findings and Recommendations, p. 24.)
- o Exploring the feasibility of offering fire service certifications that correspond with appropriate Fire Science courses. (See Findings and Recommendations, p. 24.)
- o Increasing curricular and extra-curricular connections and collaborations between the Fire Science program and other programs at the College. (See Findings and Recommendations, p. 24.)

#### III. Faculty

#### **Profile of the Faculty**

All eight Fire Science faculty are part-time faculty members, including the program director. All have (or had) extensive careers in the fire service, a related field, or both. Several faculty members also teach at other colleges and universities.

**GARRITY, THOMAS J.** Fire Science Program Director and Adjunct Instructor, *FSCI 111: Emergency Scene Management*. B.A. History, LaSalle University; M.S., Public Safety Administration, St. Joseph's University; Graduate, Executive Fire Officer Program, National Fire Academy.

Tom served for 36 years with the Philadelphia Fire Department attaining every civil-service rank with assignments in both staff (Fire Investigation and Fire Prevention) and field (suppression) positions. He served 17 years as a Deputy Chief with the responsibility for fire and EMS response for one-half of the City of Philadelphia and in this capacity responded to multiple alarm fires, hazardous material incidents, mass casualty incidents, floods, explosions and collapsed buildings. He served for three years as the Chief Officer responsible for fire prevention programs and public information for the Philadelphia Fire Department.

During his third year as the Chief of the Fire Prevention Division, the City experienced the fewest number of fire deaths recorded to date. He authored articles in fire services journals and is co-author, along with epidemiologist from the National Cancer Institute, of the largest and most comprehensive retrospective cohort analysis of firefighter cancer mortality ever conducted.

He presently serves as the Deputy Director of Fire Programs for Montgomery County, PA and in this capacity is the Director of the Montgomery County Fire Academy. He serves on Fire Science Program Advisory Committees at Bucks County Community College, Montgomery County Community College and the A. Philip Randolph Skills Academy High School (School District of Philadelphia) Fire Cadet Program.

He remains the Education Coordinator of the Philadelphia Fire Department and advises the PFD on matters of tuition reimbursement. As the Deputy Director of Fire Programs for Montgomery County, he is a member of the State Fire Commissioner's Committee to explore funding opportunities for Educational Training Agencies involved in firefighter training.

**BAILEY, RICHARD A**. Instructor, *FSCI 104: Philadelphia/International Fire Code*. Chief Bailey is a Deputy Chief in the Philadelphia Fire Department serving as the Chief Fire Code Official for the Philadelphia Fire Department and Chief of the Department's Fire Code Unit, responsible for maintaining and updating the City's fire

code. He is a Certified Fire Safety Specialist, Fire Inspector II and Certified Fire Inspector in PA and NJ. Chief Bailey holds a Bachelor of Science in Fire Science from the University of Maryland.

BATEMAN, THEODORE C.; Instructor, FSCI 142: Introduction to Occupational Health & Safety for Firefighters and FSCI 172: Fire Detection and Suppression Systems. Mr. Bateman served as a Battalion Chief in the Philadelphia Fire Department and is the former Chief of the University of Pennsylvania's Fire and Life Safety Division. He holds an A.A.S. in Fire Science Technology from the Community College of Philadelphia, a B.A. in Fire Science and Public Safety Administration from Holy Family University and a M.S. in Public Safety Administration from St. Joseph's University. Chief Bateman is a graduate of the National Fire Academy's Executive Fire Office Program. In his 29 years serving in the Philadelphia Fire Department, he served in some of the busiest fire stations in the City as well as in the Code Unit, the Safety Office and the Fire Marshal's Office with 15 years experience as a Battalion Chief.

HOJNICKI, EDWARD JR. Instructor, FSCI 281: Fire Investigation. Chief Hojnicki is a Battalion Chief with the Wilmington Fire Department and a life member with the Minquadale Volunteer Fire Company. He served for 10 years on the Wilmington FD Arson Task Force and was the first certified fire investigator in the State of Delaware. Chief Hojnicki earned a Masters Degree in Public Safety from St. Joseph's University, a B. S. in Fire Science Management from the University of Maryland, College Park and an A.A.S. Degree in Fire Technology, Safety Management and Emergency Management from Delaware Technical Community College. He serves as a volunteer Personal Development Coach with the University of Delaware Football Team and is a State Certified Fire Instructor II for the Delaware State Fire School with over 2000 hours of advanced training.

**JAKUBOWSKI, GREG:** Instructor, FSCI 181: Building Construction for the Fire Service. Greg holds a B.S. in Fire Protection Engineering from the University of Maryland and an M.S. in Public Safety from St. Joseph's University. Greg is an experienced firefighter and command officer with over 32 years experience and currently serves as Chief of the Lingohocken Fire Co. in Central Bucks County, PA. He is a licensed fire protection engineer in Pennsylvania and New Jersey, a certified safety professional (CSP) and a Fellow in the Society of Fire Protection Engineers. Greg has taught fire and safety courses at several area colleges and universities, and writes a Tactics column for FireRescue magazine. He has presented at numerous national conferences and taught emergency response programs in numerous states and over 10 countries on 5 continents.

**MARCHISELLO, ROBERT**. Instructor, *FSCI 271: Hazardous Materials*. Chief Marchisello recently retired as a Deputy Chief in 2010 after 37 years service with the Philadelphia Fire Department. He served as Captain of the hazardous materials unit for nine years before being promoted to Battalion Chief. As a Battalion Chief, he served over three years in the hazardous materials administrative unit that oversees

all hazardous materials issues that impact the Philadelphia Fire Department. For over seven years, he served as a Battalion Chief in hazardous materials operations, responding citywide to all hazardous materials incidents. Promoted to Deputy Chief and assigned to cover the southern half of the city, he responded as incident commander to all major emergencies and handled administrative issues. His degrees include an Associate Degree in Fire Science from Community College of Philadelphia, a Bachelor's Degree from Temple University in Mechanical Engineering and a Master's Degree in Environmental Health, Industrial Hygiene. He also is a Pro-Board Certified Hazardous Materials Technician, has taught the Chemistry of Hazardous at the National Fire Academy and is an adjunct instructor at Bucks County Community College in the Fire Science Program.

MCNULTY, WILLIAM J. Instructor, FSCI 221: Fire Prevention and Protection and FSCI 241: Fire Department Administration. Commissioner McNulty is the former Deputy Commissioner of Administrative Services for the Philadelphia Fire Department and in this capacity oversaw information technology, personnel, budget & fiscal, buildings and served as senior advisor to the Fire Commissioner in all aspects of the fire service except fire ground strategy and tactics. He is currently a consultant in emergency services and municipal government issues with MFR Consultants in Philadelphia. He holds a degree in English literature from La Salle University and attended the Wharton School MGA Program for Public Administration.

WOODARD, ROBERT . Instructor, FSCI 291: Computer-Assisted Pre-Fire Planning. Mr. Woodard earned a Bachelor of Science in Civil Engineering degree from the Worcester Polytechnic Institute, Worcester, MA. He is a registered Professional Engineer (Fire Protection Engineering) in the Commonwealth of Pennsylvania, the State of New Hampshire, the Commonwealth of Virginia, the State of Delaware, the State of New Jersey and the State of New York. Mr. Woodard has over 25 years of demonstrated expertise in fire protection engineering and property loss control with premier consulting and property insurers. As a loss control account manager, he developed and monitored engineering service plans for international and national accounts. He has performed numerous risk improvement surveys and engineering reports of large properties and industrial facilities using computer assisted design technologies.

Professional development of the Fire Science faculty occurs as part of their ongoing training and experience in the fire service. Thomas J. Garrity, the Director of the program attended the 2010 International Fire Service Accreditation Congress in Oklahoma City. Theodore Bateman attends the Executive Fire Officer Symposium at the National Fire Academy each year. All support the program by making time to teach and to mentor students. The part-time director of the Fire Science program is the Director of the Montgomery County Fire Academy and notifies his faculty members of seminars and courses that are offered at the Montgomery County Fire Academy that pertain to their area of expertise. In November of 2010, several faculty

members attended the seminar on emergency scene management presented by Dr. Richard B. Gassaway at the Montgomery County Fire Academy.

#### IV. Outcomes and Assessment

#### **Graduates**

The number of Fire Science graduates has remained quite small. The average number of graduates over the last five years is 2. Six students will graduate from the program in May 2011.

One reason the graduation rate is low is that many students in the program are already employed as firefighters and therefore do not need a degree in order to get a job, and many of them take specific courses in order to prepare for a promotional examination within the fire department.

Number of program graduates

2006	2007	2008	2009	2010	2011
1	1	4	3	1	6

#### **Student Profile**

The number of students enrolled in the Fire Science program has remained fairly steady over the last 10 semesters. An average of 44 students were enrolled over the last 10 semesters. The largest enrollment came in Fall 2007 at 51 students, and the smallest came in Fall 2005 and Spring 2007 at 37.

Enrollment data from the College's Institutional Research website indicates that Fire Science students are predominantly male students age 30 or over who are attending the College part-time.

#### Credit Headcount

	Fall 2005	Spring 2006	Fall 2006	Spring 2007	Fall 2007	Spring 2008	Fall 2008	Spring 2009	Fall 2009	Spring 2010
Program	37	44	38	37	51	44	45	47	48	49
College-	16,236	16,978	16,871	17,019	17,334	17,661	17,327	18,023	19,047	19,965
wide										

#### Credit FTE headcount

	Fall 2005	Spring 2006	Fall 2006	Spring 2007	Fall <b>2007</b>	Spring 2008	Fall 2008	Spring 2009	Fall 2009	Spring 2010
Program	15	18	17	14	21	20	21	21	27	27
College-	11,017	11,329	11,523	11,296	11,881	11,823	11,883	12,128	13,361	13,784
wide										

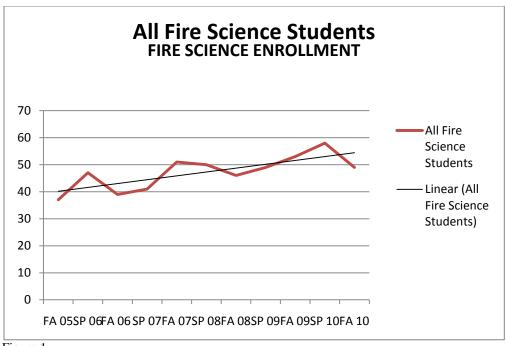


Figure 1

In the past, most students were uniformed members of the Philadelphia Fire Department, but today the Fire Science program is attracting students who are not firefighters and this sub-cohort appears to be responsible for the program's growth (Figure 2).

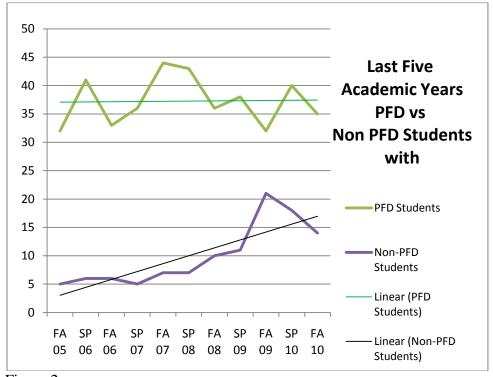


Figure 2.

The following table indicates that Fire Science students are predominantly male. The Fire Science program is enrolling over two and a half times more male students than the College as whole.

Program Enrollment by Gender as Compared to College-wide Enrollment (Percent)

Gender		Spring 2006	Fall 2006	Spring 2007	Fall 2007	Spring 2008	Fall 2008	Spring 2009	Fall 2009	Spring 2010
Female	Program	9.1	13.2	16.2	7.8	9.1	13.3	12.8	6.3	6.1
	College	66.5	66.5	66.8	66.6	66.4	66.3	65.8	65.3	65.3
Male	Program	88.6	81.6	78.4	90.2	88.6	84.4	85.1	91.7	91.8
	College	32.2	32.3	32.1	32.3	32.7	32.9	33.1	33.8	33.9
Unknown	Program	2.3	5.3	5.4	2.0	2.3	2.2	2.1	2.1	2.0
	College	1.2	1.2	1.1	1.1	.9	.9	1.1	.9	.8

The following tables indicate that White students represent the largest racial/ethnic group in the Fire Science program, followed by Black students. Compared to the College as a whole, the Fire Science program is enrolling nearly twice the number of White students.

Program Enrollment by Racial/Ethnic Background

Race	Spring 2006	Fall 2006	Spring 2007	Fall 2007	Spring 2008	Fall 2008	Spring 2009	Fall 2009	Spring 2010
Amer Indian or	0	0	0	0	0	0	0	0	0
Alaskan Native									
Asian	0	1	1	0	0	0	0	0	0
Black, Non-	15	10	12	13	10	8	12	15	12
Hispanic									
Hispanic	4	5	5	8	7	8	6	3	4
Other	0	0	0	0	1	0	0	2	2
Unknown	3	3	2	4	4	2	3	6	7
White, Non-	22	19	17	26	22	27	26	22	24
Hispanic									

Program Enrollment by Racial/Ethnic Background as Compared to College-Wide Distribution (percent)

Race		Fall 2005	Spring 2006	Fall 2006	Spring 2007	Fall 2007	Spring 2008	Fall 2008	Spring 2009	Fall 2009	Spring 2010
Amer	Program	0.0	0.0	0.0	0.0	0.0	0.0	0.0	0.0	0.0	0.0
Indian or											
Alaskan	College	.5	.6	.5	.4	.5	.4	.4	.4	.4	.3
Native											
Asian	Program	0.0	0.0	2.6	2.7	0.0	0.0	0.0	0.0	0.0	0.0
	College	7.4	7.3	7.7	8.1	8.2	7.8	7.2	7.0	6.8	6.7
Black,	Program	35.1	34.1	26.3	32.4	25.5	22.7	17.8	25.5	31.3	24.5
Non-	College	46.7	47.8	46.9	47.4	46.8	47.6	46.4	46.9	46.8	47.6
Hispanic											
Hispanic	Program	8.1	9.1	13.2	13.5	15.7	15.9	17.8	12.8	6.3	8.2
	College	5.9	5.8	6.1	6.2	6.5	6.4	7.0	6.6	6.9	7.2
Other	Program	0.0	0.0	0.0	0.0	0.0	2.3	0.0	0.0	4.2	4.1
	College	5.0	4.8	4.6	4.6	4.2	4.4	4.1	3.9	4.2	4.4
Unknown	Program	5.4	6.8	7.9	5.4	7.8	9.1	4.4	6.4	12.5	14.3
	College	6.1	6.5	6.8	6.9	7.8	7.9	9.0	9.9	9.9	9.7
White,	Program	51.4	50.0	50.0	45.9	51.0	50.0	60.0	55.3	45.8	49.0
Non-	College	28.4	27.3	27.4	26.3	26	25.4	25.9	25.3	25.1	24.1
Hispanic											

The table below indicates that the majority of students are age 30 or over. When compared to the College as a whole, the Fire Science program is enrolling up to 30% more students 30 and older than the College as a whole in some semesters. However, there is a definite trend in which the program is enrolling a higher percentage of younger students. The percentage of students age 16-21 and age 22-29 has more than doubled from Fall 2005 to Spring 2010, while the percentage of students age 30 or over has decreased from a high of 91.8% in Spring of 2007 to 49% in Spring 2010. This change is consistent with the program enrolling more students who are not currently employed as firefighters, but who are interested in pursuing a career in Fire Science.

Enrollment by Age as Compared to College-wide Enrollment (Percent)

Years		Fall 2005	Spring 2006	Fall <b>2006</b>	Spring 2007	Fall 2007	Spring 2008	Fall 2008	Spring 2009	Fall 2009	Spring 2010
16-21	Program	5.4	4.5	0.0	0.0	9.8	6.8	17.8	12.8	25.0	12.2
	College	33.8	28.3	35.8	30.0	36.9	30.7	36.6	29.7	35.5	26.9
22-29	Program	16.2	11.4	21.1	5.4	7.8	18.2	17.8	19.1	20.8	36.7
	College	30.2	33.6	30.0	34.2	30.3	35.1	30.7	36.1	33.0	37.3
30-39	Program	37.8	43.2	42.1	48.6	41.2	29.5	28.9	27.7	25.0	20.4
	College	17.2	18.1	16.2	17.4	15.9	16.8	15.9	17.4	16.2	17.8
40+	Program	40.5	36.4	34.2	43.2	39.2	43.2	35.6	38.3	27.1	28.6
	College	14.6	15.6	14.2	14.9	13.8	14.6	14.3	14.6	13.7	14.0
Unknown	Program	0.0	4.5	2.6	2.7	2.0	2.3	0.0	2.1	2.1	2.0
	College	4.1	4.4	3.8	3.6	3.1	2.8	2.5	2.2	1.6	1.3

The majority (an average of 90.2%) of Fire Science students are attending the College part-time. On average, the Fire Science program is enrolling 21.9% more part-time students than the College as a whole.

Program Full-time/Part-Time Enrollments as Compared to College-wide Enrollments (Percent)

		Fall	Spring								
		2005	2006	2006	2007	2007	2008	2008	2009	2009	2010
FT	Program	8.1	4.5	2.6	2.7	7.8	4.5	13.3	10.6	25.0	18.4
	College	31.8	30.0	33.3	29.0	32.8	29.2	32.7	30.0	35.3	32.2
PT	Program	91.9	95.5	97.4	97.3	92.2	95.5	86.7	89.4	75.0	81.6
	College	68.2	70.0	66.7	71.0	67.2	70.8	67.3	70.0	64.7	67.8

#### **Retention Data**

Most Fire Science students enrolled in the Fall semester return to the same program the subsequent Spring semesters. On average over the last five years, Fire Science students are more likely to return to the same program than students of the College as a whole.

Students who returned to the Same Program or a different program in the subsequent Spring Semester (Percentage)

		Fall 2005	Fall 2006	Fall 2007	Fall 2008	Fall 2009
Returned	Program	75.7	68.4	58.8	75.6	75.0
Same	College	65.6	64.3	64.2	64.6	68.4
Program						
Returned	Program	2.7	2.6	0.0	0.0	2.1
Different	College	3.6	4.1	5.2	5.1	4
Program						
Graduated	Program	5.4	0.0	0.0	2.2	0.0
Fall	College	1.9	1.7	2.1	1.8	1.9
Did not return	Program	16.2	28.9	41.2	22.2	22.9
Spring	College	28.9	29.9	28.6	28.5	25.6

Since the Fall of 2006, students in the Fire Science Program are much more likely to return to the same program in the following Fall than students of the College as a whole.

Students who returned to the Same Program or a different program in the subsequent Fall Semester (Percentage)

		Fall 2005	Fall 2006	Fall 2007	Fall 2008	Fall 2009
Returned	Program	37.8	63.2	47.1	51.1	56.9
Same	College	36.0	36.0	35.0	37.1	38.5
Program						
Returned	Program	8.1	5.3	0.0	0.0	2.0
Different	College	7.2	7.5	8.2	8.5	7.6
Program						
Graduated	Program	8.1	5.3	5.9	4.4	2.0
	College	7.7	8.1	8.1	8.3	8.0
Did not return	Program	45.9	26.3	47.1	44.4	39.2
Fall	College	49.1	48.3	48.8	46.1	45.8

#### **Academic Performance**

Fire Science students are academically successful, as evidenced by course completion, GPA, academic standing, and success at departure. The average GPA of Fire Science students over the last nine semesters is 3.22, which is well above the College's average of 2.62. This semester (Spring 2011) the grade point average for all Fire Science students (who have a GPA of > 0.00) is 3.16. The average GPA for this cohort has been over 3.0 for at least the last five academic years, with students doing slightly better in their Fire Science courses as compared to their General Education courses. Over 90% of students are in good academic standing every semester since Fall 2007. In addition, most students experience either long-term success or short-term success at departure from the College.

Course Completion and Average GPA

		Spring 2006	Fall 2006	Spring 2007	Fall 2007	Spring 2008	Fall 2008	Spring 2009	Fall 2009	Spring 2010
% of college-	Program	91.5	92.9	97.1	95.7	96.8	90.9	99.3	95.1	96.4
level credits attempted/ completed	College	88.9	88.7	87.1	88.5	87.6	89.4	88.2	87.1	86.7
Average GPA	Program	2.97	3.13	3.55	3.3	3.15	2.97	3.34	3.11	3.46
	College	2.64	2.62	2.59	2.64	2.61	2.67	2.65	2.60	2.59

Academic Standing (percent)

		Fall 2005	Spring 2006	Fall 2006	Spring 2007	Fall 2007	Spring 2008	Fall 2008	Spring 2009	Fall 2009	Spring 2010
Good	Program	94.6	97.7	92.1	100.0	92.2	95.5	95.6	91.5	91.7	91.8
Standing	College	90.8	88.1	88.8	86.2	83.8	82.2	85	83.0	85.6	83.2
Dropped	Program	0.0	2.3	0.0	0.0	0.0	0.0	0.0	0.0	0.0	0.0
insufficient	College	2.6	3.8	3.0	4.3	3.4	5.5	3.7	5.7	1.2	1.7
progress/											
poor											
scholarship											
Probation -	Program	5.4	0.0	7.9	0.0	7.9	4.6	4.4	8.5	8.3	8.1
FT/PT/	College	6.5	8.2	8.1	9.5	12.7	12.2	11.2	11.5	13.3	15.1
Prov.											

Success at departure (percent)

Status		Fall 2005	Spring 2006	Fall 2006	Spring 2007	Fall 2007	Spring 2008
Graduated	Program	20.0	7.7	0.0	0.0	0.0	13.3
	College	5.8	12.1	5.2	13.9	6.5	14.0
Long term	Program	0.0	38.5	40.0	80.0	57.1	46.7
success	College	38.3	38.4	35.5	35.3	33.6	35.6
Short term	Program	80.0	15.4	20.0	0.0	28.6	26.7
success	College	17.4	16.9	18.1	16.4	19.0	17.1
Unsuccessful	Program	0.0	38.5	40.0	20.0	14.3	13.3
	College	38.4	32.6	41.1	34.4	40.9	33.4

 Long term success is defined as departure with a GPA of 2.0 or greater and 12 or more cumulative hours earned

- Short Term success is defined as departure with GPA of 2.0 or greater with 11 or fewer cumulative hours earned.
- Unsuccessful is defined as all departing students not otherwise classified including students who never completed a college-level course

#### **Student Survey results**

#### Summary of Student Survey Results

Surveys were emailed/mailed to 49 current students, 39 graduates (since 1975), and 124 former students of the Fire Science program. Responses were received from 22 current students (45% response rate), 11 graduates (28% response rate), and 9 former students (7% response rate.) The complete survey results are shown in Appendix C.

A clear majority of the current students, former students, and program graduates who responded to the survey are/were satisfied with the program. Of the current students (22) who responded to the surveys, 95% said they are satisfied with the instruction they are receiving. In addition, 100% of former students (9) and program graduates (11) said they were satisfied with the instruction they received. Similarly, over 90% of current students and program graduates students are/were satisfied by the support they are/were receiving from program faculty. The majority of former students (66.7%) were satisfied with the support they received from program faculty when they were enrolled in the Fire Science program. Many students mentioned the faculty's willingness to help students in and out of the classroom.

In response to the question, "Do you feel that you are accomplishing/have accomplished the educational objectives you set for yourself at Community College of Philadelphia", 100% of program graduates said they fully accomplished the education objectives they set for themselves at CCP. Current students said they either fully (77.3%) or partly (22.7%) accomplished the educational objectives they set for themselves at CCP.

Current students and program graduates were asked how well the Fire Science program is preparing or has prepared them for transfer. Of the current students who responded, 19 out of 22 students (86.4%) said that preparation is either excellent or good. Of the program graduates, all 11 respondents (100%) said that the preparation was either excellent or good. Current students were also asked how well the Fire Science program prepares them for obtaining a job in their desired field. Of the respondents, 13 students (65%) said that the preparation is excellent, 5 students (25%) said the preparation is good, and 2 students (10%) felt that the preparation is fair.

When asked what the strengths were of the Fire Science program, the most frequent responses were related to the quality of instructors. Sample comments from the surveys are listed below.

 The fire science instructors care about the students and are very knowledgeable of the field.

- Instructors have good experience in the field and are well respected in the industry. Everything taught in core classes is pertinent to my job and enhances my knowledge as firefighter.
- The instructors are professionals in their fields of study and share their years of experience which makes the classes more interesting.
- Great knowledgeable instructors with excellent lesson plans
- Fire professionals teaching courses. All aspects of profession are being covered.

Other strengths of the program cited by survey respondents were (the number following a comment denotes how many respondents referred to this particular strength):

- Applicability of classes to the real world (6)
- Great classes/great curriculum (6)

In response to the question "What do you feel needs to be changed or added to the Fire Science program in order to improve the program," students made the following comments:

- Marry certification with some of your entry level firefighting courses. Codes class could equal Fire Inspector I, Detection and Suppression could equal Fire Fighter I, etc.
- More online courses (6)
- Add more daytime classes (4)
- Offer more courses (7)
- Make sure that all courses are rigorous and fair
- Get affiliated with (ASSE) American Society of Safety Engineers
- How about a semester dedicated to officer development?
- Leadership program/s

Graduates of the program responded to the question "What courses or topic could have been added to the Fire Science curriculum that would have been more useful to you in performing your current job?" with the following suggestions:

- Fire Management
- Computer classes (2)
- More science
- A course that would discuss real life experiences in the fire service and how they are resolved
- Possibly a human resources course along the lines of discipline could be provided for future department supervisors
- Project management

#### V. Resources

#### A. Facilities and Equipment

The College library provides access to a number of on-line fire service journals that students can use for research projects, including Fire Engineering, Fire Chief, Fire Management, Fire Management Notes, and Fire Safety Engineering. In addition, there are currently two print journals available: Fire News and Fire Journal.

Several of the Fire Science classes are offered at the Philadelphia Fire Department's Fire Academy. The Fire Academy's classrooms are supported with a digital projector and wireless internet connections.

As mentioned in the "Future Directions for the Program/Field" section above (p. 8), new technologies are available that could potentially enhance the curricular content of Fire Science courses, and further research is warranted to ascertain the costs and benefits of acquiring technological resources such as the Fire and Emergency Services Training Network (FETN) video service, simulation software, and pre-fire planning software. (See Findings and Recommendations, p. 24)

#### VI. Demand and Need for the program

Enrollment in the Fire Science Program has increased in size by approximately 32% since 2005, and has remained steady for the last few semesters. In Spring 2010, there were 49 students enrolled in the program. The average number of students in the program over the last ten semesters is 44.

#### Credit Headcount

	Fall 2005	Spring 2006	Fall 2006	Spring 2007	Fall 2007	Spring 2008	Fall 2008	Spring 2009	Fall 2009	Spring 2010
Program	37	44	38	37	51	44	45	47	48	49
College-	16,236	16,978	16,871	17,019	17,334	17,661	17,327	18,023	19,047	19,965
wide										

Firefighters perform many valuable services to society in fire safety and prevention, fire suppression, emergency management, emergency medical response, and fire and building code inspection. Firefighters protect the public against dangers of fires and other emergencies. They are often the first emergency personnel at the scene of a medical emergency. Fire inspectors visit and inspect business and other places of assembly to ensure that these places meet State and local fire codes. Fire investigators determine the cause of fires by collecting evidence, interviewing witnesses, and preparing reports on fires in cases in which the cause may be arson or criminal negligence.

According to the Occupational Outlook Handbook published by the United States Department of Labor's Bureau of Labor Statistics, "Employment of firefighters is expected to grow by 19 percent over the 2008–18 decade, which is faster than the average for all occupations. For fire inspectors and investigators, employment is "expected to grow as fast as the average for all occupations. As cities and other areas grow, there are more buildings to inspect and fires to investigate. Employment of fire inspectors and investigators should grow along with the population." Competition for jobs related to fire science is high because these jobs are highly attractive and sought after. The completion of community college courses or an associate's degree in fire science may improve an applicant's chances for a job. <sup>1</sup>

Firefighters currently employed by a Fire Service can improve their chances at promotion to ranks of captain and lieutenant by completing courses in Fire Science. Community College of Philadelphia offers the only 2-year Fire Science program in the city of Philadelphia.

In Pennsylvania, in the years between 2004 and 2014, employment of firefighting workers is expected to grow from 6,400 to 7,210. These numbers exclude volunteer fire fighters, and often times, volunteer positions turn into paid positions.<sup>2</sup> However, these statistics need to be considered in light of the current city and state budget reductions which affect the hiring of new firefighters.

#### VII. Operating Costs and Efficiency

The Fire Science Program has the lowest cost per credit hour of any program at the College. This is due to the fact that all faculty members teach part-time.

Credit Hours Produced and Cost per Credit Hour.

	2005-2006	2006-2007	2007-2008	2008-2009	2009-2010
Program Courses					
Credit hours produced	252	255	294	237	291
Cost per credit hour	\$76.18	\$71.42	\$67.57	\$69.78	\$55.81
College-Wide Average					
Credit hours produced	339,439	338,545	348,808	348,969	388,581
Cost per credit hour	\$129.79	\$137.13	\$144.42	\$144.65	\$138.33

Annual Total Program Costs Per FTE

	2005-2006	2006-007	2007-2008	2008-2009	2009-2010
Program	\$5,808.60	\$5,378.48	\$5,569.13	\$6,533.45	\$6,308.57
College-wide Average	\$6,666.82	\$7,019.64	\$7,486.11	\$7,343.31	\$7,190.51

Source: Office of Finance and Planning: Table 30

<sup>1</sup> http://www.bls.gov/oco/ocos328.htm

<sup>&</sup>lt;sup>2</sup> http://www.paworkstats.state.pa.us/paooh/6-firefighter.pdf

FTE's, Total Operating, Average Direct and Indirect Costs

	2005-2006	2006-2007	2007-2008	2008-2009	2009-2010
#FTE generated by the program	18.3	18.4	23.2	22.3	30.7
Direct Cost per FTE	\$2,319.56	\$1,717.94	\$2,558.66	\$2,743.11	\$2,517.57
Average College-wide program direct cost per FTE	\$3,051.99	\$3,309.45	\$3,494.96	\$3,552.83	\$3,790.34
Program Cost per FTE	\$5,808.60	\$5,378.48	\$5,569.13	\$6,533.45	\$6,308.57
Average College-wide total program cost per FTE	\$6,666.82	\$7,019.64	\$7,486.11	\$7,343.31	\$7,190.51

<sup>\*</sup> Direct Costs include all expenses associated with the instructional cost centers, including the allocation of fringe benefits.

#### VIII. Findings and Recommendations

The Fire Science program is an asset to the College and the community in many ways. It has a robust, well-planned curriculum. Courses are taught by individuals who work in, and are highly experienced in, the fire service. Student response to the program is extremely favorable, with students commenting frequently on the excellent quality of instruction in the program. Student academic performance in the program is very high, with greater-than-College-averages in GPA, percentage of courses completed, Fall-to-Fall persistence, and percentage of students in good standing. The program also provides a vitally important service to the city of Philadelphia in providing education and training to its firefighters and aspiring firefighters in all areas of fire control, safety, inspection, emergency scene management, hazardous materials, building construction, fire prevention and building codes, fire investigation, and pre-fire planning.

Although a high quality program with a steady number of students enrolled, the program has a very small number of graduates each year. The recommendations in this audit, therefore, focus on ways to build on the program's strengths and explore ways to increase the number of students in the program and the graduation rate, as well as add more technology.

It is recommended that the program continue, with the following measures taken:

- 1. Refine the enrollment management plan to work towards increasing the number of students in the program and the number who graduate from the program. This plan should include exploration of:
  - offering all ten required Fire Science courses within a two-year period
  - adding additional courses
  - adding more daytime courses

Timeframe: December 2011

2. Introduce alternative modes of instructional delivery into the program, particularly hybrid courses.

Timeframe: September 2012

3. Seek to diversify the instructors in terms of race/ethnicity and gender.

Timeframe: September 2012

- 4. Investigate benefits and costs of new technologies that could enhance instruction for adoption in the program:
  - Fire and Emergency Services Training Network (FETN) video library
  - Simulation software for FSCI 111: Emergency Scene Management
  - Cloud computing and pre-fire planning software that allows first responders to integrate digital photos, satellite imagery, pictometry and GIS technology

Timeframe: December 2011

5. Explore offering certifications that correspond with appropriate Fire Science courses.

Timeframe: May 2012

6. Define strategies to help reach potential students who may not want to be firefighters but are interested in other fields covered by the program (public safety administration/emergency management, hazardous materials, occupational health and safety, pre-fire planning, risk management, building inspection, fire investigation, and code enforcement.)

Timeframe: May 2012

7. Consider changing/expanding the name of the program to include the other fields covered by the program.

Timeframe: December 2011

- 8. Explore affiliation with the American Society of Safety Engineers
  Timeframe: December 2011
- 9. Increase curricular and extra-curricular connections and collaborations between the Fire Science program and other programs at the College where there are natural linkages such as Geographic Information Systems, Justice, Architecture, Engineering Science, Facilities Management, and Chemical Technology.

Timeframe: December 2011

- 10. Assess the effectiveness of the program and courses by developing and implementing a learning assessment plan.
  - a. Develop assessment plan Timeframe: August 2011

#### **Appendix A: Fire Science Brochure**

# Community College of Philadelphia

#### Fire Science

A Career That Saves Lives

Are you interested in starting a career in the fire service or a career in a related field? Are you a member of the Philadelphia Fire Department interested in a promotion? The Fire Science program at Community College of Philadelphia is designed specifically for people interested in a leadership position in the fire service or in a related field.

"The degree in Fire Science prepared me for a leadership position in the Philadelphia Fire Department."

—Deputy Commissioner Ernest Hargett, Philadelphia Fire Department

As a result of rapidly advancing technology and evolving standards and guidelines, a degree is often necessary for career advancement. The Philadelphia Fire Department recognizes the importance of the associate's degree in Fire Science by awarding a bonus of a half point on all promotional examinations to any firefighter or fire officer who earns this degree. The half point can move a promotional candidate ahead five or more positions on a promotional list.

The Fire Science program provides graduates with:

- improved communication and critical thinking skills
- the ability to use computer-assisted design software
- an understanding of the responsibilities of a fire officer
- an excellent foundation for transfer to a four-year college or university

#### **Career Paths**

Graduates of this program often achieve a supervisory position within the Philadelphia

Fire Department or in related fields, such as:

- · risk management
- · property management
- · fire protection equipment testing
- · fire investigation
- · pre-emergency planning

"The course in Emergency Scene Management provided me with the knowledge and confidence to impress the promotional board with my knowledge of fireground strategy and tactics."

-Capt. Kevin Ewing, Philadelphia Fire Department

#### The Fire Science Program

All of the Fire Science instructors are fire service or fire safety professionals with extensive real-world experience.



1700 Spring Garden Street, Philadelphia, PA 19130 - 215.751.8010 - www.ccp.edu

#### Fire Science at Community College of Philadelphia

The program is open to full-time as well as part-time students. Fire Science courses are offered in the evenings, at the Main Campus and at the Philadelphia Fire Academy, located at 5200 Pennypack Street, in Northeast Philadelphia. Many general education and elective courses may be taken online, which reduces your time spent on campus.

#### Salaries Fire fighters — \$18.43/hr\*

\* Median hourly earnings in May 2004, courtesy of Bureau of Labor Statistics, U.S. Department of Labor, Occupational Outlook Handbook, 2006-07 Edition

"The transition was seamless. After earning my A.A.S. in Fire Science from the College, I transferred 74 credits to Holy Family University, where I earned my Bachelor of Arts degree in Fire Science and Public Safety Administration."

-Lt. John Narkin, Philadelphia Fire Department

Graduates of this program have the opportunity to transfer up to 75 credits to Holy Family University, where they may earn a bachelor's degree in Fire Science and Public Safety Administration. This undergraduate degree earns a member of the Philadelphia Fire department a full point bonus on all promotional examinations.

#### **Program Courses**

The following courses are required for the Fire Science degree:

#### College Information

Visit the College Website at www.ccp.edu to find out about:

#### Academic Programs

www.ccp.edu/site/academic/

#### Admissions Process

www.ccp.edu/site/prospective/ admissions\_process.php

#### Transfer Agreements

www.ccp.edu/site/prospective/

transfer\_agreements/

Financial Aid

www.ccp.edu/site/prospective/financial\_aid/

Scholarships and Awards

www.ccp.edu/site/current/scholarships/

College Life

www.ccp.edu/site/current/student life/

Directions to the College

www.ccp.edu/site/locations/main.php

FSCI 104 - Fire Prevention and Building Codes

FSCI 111 - Emergency Scene Management

FSCI 142 - Introduction to Occupational

Health and Safety for Firefighters

FSCI 181- Building Construction for Firefighters

FSCI 271 - Hazardous Materials

FSCI 172 - Fire Detection and Suppression Systems

FSCI 221 - Fire Prevention and Protection

FSCI 281 - Fire Investigation

FSCI 241 - Fire Department Administration

FSCI 291 - Computer Assisted Prefire

Planning

#### Admission to the College

We accept students on an open enrollment basis, meaning that applications are accepted at all times of the year. For registration information, call 215-751-8010 or e-mail admissions@ccp.edu.

#### Affirmative Action Statement

Community College of Philadelphia is committed to the principles of equal employment and equal educational opportunity for all persons without regard to race, color, ancestry, creed, national or ethnic origin, age, sexual orientation/ preference, religion, sex, disability or status as a disabled veteran or veteran of the Vietnam Era, in the administration of its educational programs, activities, or employment in accordance with applicable Federal statutes and regulations. Any questions regarding this statement should be directed to the Director, Office of Diversity and Equity located in room M2-36; telephone number 215-751-8039.

# Appendix B: FIRE SCIENCE ADVISORY COMMITTEE 2010-2011

Lloyd Ayers, Fire Commissioner Fire Administration Building 240 Spring Garden Street Philadelphia, PA 19123 Lloyd.Ayers@Phila.gov

William Gault, President Philadelphia Firefighter's Union I.A.F.F. Local 22 415 N. 5<sup>th</sup> Street Phila. PA 19123 bgault@iaff22.org

David Beatrice, Deputy Commissioner Administrative Services Fire Administration Building 240 Spring Garden Street Philadelphia, PA 19123 David.Beatrice@Phila.gov

Norman Ray, Deputy Chief Philadelphia Fire Academy 5200 Pennypack Street Philadelphia, PA 19136 Norman.Ray@Phila.gov Louis H. Gahagan, Investigator 5212 Judson Drive Bensalem, PA 19020 lgah29@verizon.net

William Bankhead Fire Safety Specialist 3235 Brighton Street Phila., PA 19149 wbankhead@Phila.K12.PA.us

James Clark Akar Phila. Shipyard 2100 Kitty Hawk Avenue Phila. PA 19112 james.clark@phillyshipyard.com

Robert Kennedy 9322 Gillespie St Philadelphia, PA 19114 Marineops387@aol.com

Theodore Bateman 8233 Manor Road Elkins Park PA 19027 tedbateman@verizon.net

# **Appendix C:** Student Survey Results: Current Students

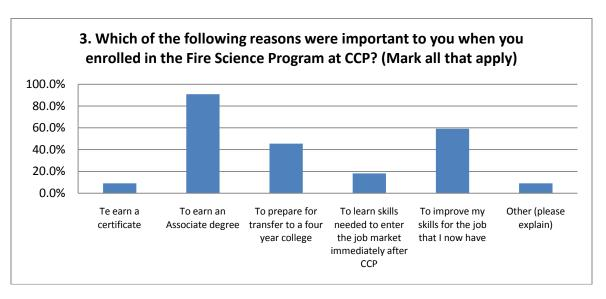
## **Survey Results – Current Students**

N = 22

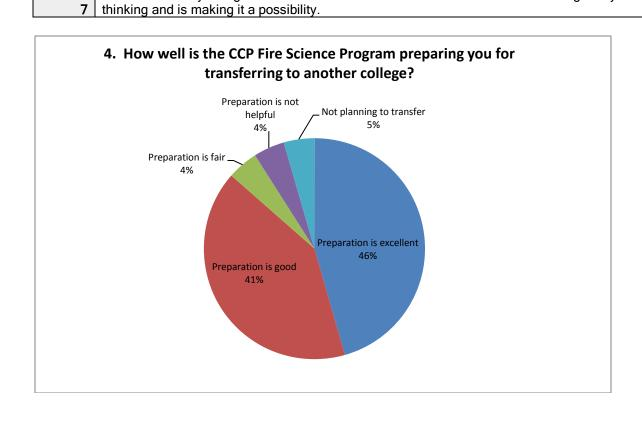
1. When	did you e	enter the Fi	re Science F	Program?							
Spring 2005	Fall 2005	Spring 2006	Summer 2006	Spring 2007	Fall 2007	2007	Fall 2008	Spring 2009	Fall 2009	Spring 2010	Fall 2010
1	3	1	1	1	1	1	1	1	2	1	2

2. Are you currently attending CCP full-time or part-time?							
Answer Options Response Percent Response Cour							
Full-time	10.0%	2					
Part-time	90.0%	18					

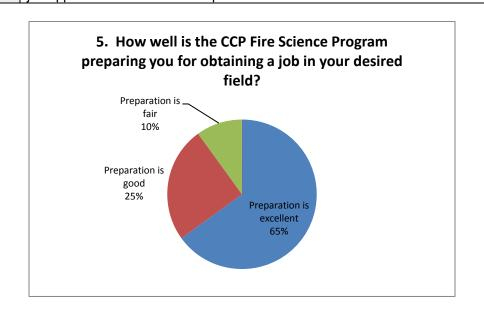
	3. Which of the following reasons were important to you when you enrolled in the Fire Science Program at CCP? (Mark all that apply)								
Answer C	Options	Response Percent	Response Count						
Te earn a	certificate	9.1%	2						
To earn a	an Associate degree	90.9%	20						
To prepa	re for transfer to a four year college	45.5%	10						
To learn s	skills needed to enter the job market immediately	18.2%	4						
To improv	ve my skills for the job that I now have	59.1%	13						
Other (ple	ease explain)	9.1%	2						
Number	Other (please explain)								
1	enable a transfer to Holy Family University								
2	Being an officer in the Philadelphia Fire Department and obtaining a degree looks great on a resume.								



4. How well is the CCP Fire Science Program preparing you for transferring to another college?								
Answer C	Options	Response Percent	Response Count					
Preparati	on is excellent	45.5%	10					
Preparati	on is good	40.9%	9					
Preparati	on is fair	4.5%	1					
Preparati	on is not helpful	4.5%	1					
Not plann	ning to transfer	4.5%	1					
	xplain. We would appreciate your comments on well as your other general education courses	7						
Number	Please explain. We would appreciate your comments on your Fire Science courses as well as your other general education courses.							
1	The core credits are a must to appreciate an of the general credits enable me to gain writing all through my studies.							
2	So far Good, no complaints							
3	I have not actively looked into the transfer pro	ocess.						
4	Fire Science courses are excellent. I have pe classes into my training and fire ground decis		ave learned from these					
5	Some of the courses don't really cover the topic fully. Some of the classes could be dropped.							
6	Everyone involved has been very helpful explaining what has to be done and what to expect at holy family							
-	I had never really thought that far. The classe	es and instructors at CCF	I had never really thought that far. The classes and instructors at CCP has changed my					



5. How w	ell is the CCP Fire Science Program prepar	ing you for obtaining a job	in your desired field?			
Answer O	ptions	Response Percent	Response Count			
Preparation	on is excellent	65.0%	13			
Preparation	on is good	25.0%	5			
Preparation	on is fair	10.0%	2			
Preparation	on is not helpful	0.0%	0			
Please explain. We would appreciate your comments on your Fire Science courses as well as your other general education courses.						
Number	Please explain. We would appreciate your comments on your Fire Science courses as well as your other general education courses.					
1	Even though I was already employed in the field I believe that this program is beneficial in preparation for entrance exams and interviews. The experience will go a long way in proving dedication to the field.					
2	Its already been a good help in the field th	at im currently in, PFD				
3	Most instructors are retired PFD and they world as Philadelphia firefighters.	can apply what they are te	aching, directly into our			
4	I'm already a fireman but it is helping me g	et ready for promotional ex	xams			
5	Having an associate degree will enhance	<u>,                                      </u>				
6	Already a member of the Philadelphia Fire Department, but I feel it is an excellent in preparing me for promotion.					
7	Helps to gain more understanding of my jo job opportunities outside the department	b and prepare me within n	ny department as well as			



6. Do you think you are accomplishing the educational objectives that you set for yourself at Community College of Philadelphia?				
Answer Options		Response Percent	Response Count	
Yes, fully		77.3%	17	
Yes, partly		22.7%	5	
No		0.0%	0	
Please comment		5		
Number	Please comment			
1	So far its been good			
2	Not enough time to time to go to school, work and have a small in ion between			
	Yes, but military commitment cutting into my timing goals. I could not get feedback on accredited transfer schools from Kuwait as I was deploying in, and despite e-mailing my location and the fact I was deployed, was instructed to "stop by the councelling office" and received no other feedback. I then (on faith of established correspondance schools for military), completed credits; and months after I submitted transcripts to CCP, and only when			
3	I called and inquired, was told were no good.			
4	It taking much longer due to schedule conflicts.			
5	not enough time in a day for full time work and school			

7. What do	7. What do you think are the strengths of the Fire Science Program?			
Number	Response Text			
1	The Program breaks down the divisional make up of a Fire Departments' Core mission. Prevention, Safety, Strategy & Tactics, Administration, etc., and slowly explains the relative relations to one another.			
2	Good Instructors, because of thier patients and flexibility with students			
3	The Instructors knowledge.			
4	It is very focused.			
5	Great Instructors			
6	Prepares and makes you more aware of surroundings and potential life hazards.			
7	instructor are in the field they are teaching which gives you real life experiences			
8	Teacher who are in the field, you are provided studies in			
9	Instructors have good experience in the field and are well respected in the industry.  Everything taught in core classes is pertinant to my job and enhances my knowledge as firefighter.			
10	If there would be like actually going down to the fire acdemeny and doing live burns			
11	World Class instructors, locations of courses, Fire Department resources			
12	Instructors are extremely knowledgeable. They have always answered my questions with real insight.			
13	Some very good classes, some other could be dropped. The program should be revised. And be more in line with other Fire Science programs in different universities. They should also be offered online and maybe more then two classes per semester.			
14	Teachers			
15	The instructors are professionals in their fields of study and share their years of experience			
15	which makes the classes more interesting.			
16 17	The knowlegable professors taken from the field.  convenient schedules			
18	Fire Specific classes			
19	the teachers are the strength of this program. They give you attention and help if you need it.			
20	The program allows me to get a better understand of the role of fire officers in the fire service.			

# 21 Great knowledgeable instructors with excellent lesson plans

8. What do you think needs to be changed or added to the Fire Science Program in order to improve the program?		
Number	Response Text	
	Offer the classes more often and have them during the day, when my skills are sharper for	
1	learning.	
2	To make sure that all FSCI classes continue to be rotated and made available regularly.	
3	MORE course's available per semester.	
4	Add more accessibility to other courses that one could take as electives. If I were interested in taking a course in Photoshop, I would have difficulty in doing so without first completing the pre-requisites.	
5	more day classes	
6	Better consistent locations to for the courses	
7	have more course in semester year	
8	Get affiliated with (ASSE) American Society of Safety Engineers	
9	So far I've found the instruction fantastick.	
10	less english class and maybe another math class because math is inportant in the fire service	
	I would like to see classes giving during the morning. As a firefighter, I already work two	
44	nights a week. Then if I take two fire science classes, that is two more nights. Four nights a	
11	week away from home is a lot to ask of my wife, when it comes to taken care of the children.	
12	Some of the courses and some of the professors	
13	It hurts that only 2 are offered each semester.	
14	3 fire science classes per semester.	
15	Unsure.	
16	allowing for more than two classes per semester	
17	The non-fire specific classes, the instructors need to understand the pfd schedule and how it interferes with class time.	
18	This program should not require a language.	
19	I think the program is fine as it is right now.	
20	Classes on weekends	

9. Are you satisfied with the instruction you are receiving?			
Answer Options	Response Percent	Response Count	
Yes	95.0%	19	
No	5.0%	1	

9a. If no, why not?		
Number	Response Text	
1	I guess some of the classes are very good	
	Yes for fire specific intsructors. The other instructors need to be supervised or re-	
2	evaluated.	

10. Are you satisfied with the support you are receiving from the program faculty?				
Answer Options	Response Percent	Response Count		
Yes	95.5%	21		
No	4.5%	1		

10a. If yes, please give an example of the type of support you are receiving.			
Number	Response Text		
1	They ALL offer their time and experience to better		
2	Made use of the Learning Lab @ NERC for term paper tutoring		
3	Most students are firefighters, I however am not. The instructors who are also mostly in the fire service are very helpful and supportive.		
4	Teachers are very helpful as well as the accessibility of the Learning Labs.		
5	The presentation at the beginning of each core class keeps me updated as to course offerings coming up so I can plan the next few semesters. I wish I had been a little smarter in the beginning, so I would't have to wait semesters to get the one class I missed.		
6	turtor and job information		
7	frequent updates to program changes or availability, practical advice on planning.		
8	Most, but not all instructors seem to understand the demands of a firefighters schedule. Sometimes we unable to get off from work and have to leave half way through class.		
9	Help with registration with all of my classes		
10	Everyone is helpful		
11	their years of experience in fire and public safety.		
12	The professors are easy to get in contact with and are very understandable with PFD members schedules and job requirements.		
13	questions are addressed quickly either by email or phone		
14	Yes to the suppost from Chief Garrity		
15	The instructors always make themselves available to added instruction when needed.		

10b. If no, what type of support are you looking for and are not receiving?			
Number	Number Response Text		
	Employment opportunities to grow and practice the skills leared from the		
1	program		
2	I have never spoken to anyone from CCP involved in the program		

11. What	11. What is your current job title and what type of work you do in your primary job?			
Number	Response Text			
	Fire Captain, Supervision at Emergency Scenes and management of personnel assigned to			
1	me.			
2	Philadelphia Fire Fighter / EMT			
3	unemployed			
4	Fire fighter			
5	Lieutenant fire dept.			
6	EMT-BService patients			
7	Fie Captain			
8	Environmental Heath and safety Coordinator  Duties include yet not limited to: Inspection of facility, writing reports, investigating, accidents, spills and fires. Environmental compliance, OSHA compliance, and Emergency response and control of situation			
9	Firefighter - Fire suppression, Fire prevention, community support,etc,.			
10	Firefighter			
11	Safety Inspector			
12	Fire Lieutenant, Phila.			
13	Fire Lieutenant in the Philadelphia Fire Department			
14	Lieutenant Fire fighter			

15	Firefighter		
	I'm a Lieutenant inf the PFD assign to the Fire Prevention Division. My primary job is to		
16	provide fire safety education and public relations.		
17	7 Firefighter. Member of the Philadelphia Fire Department. Ladder work.		
18	fire prevention		
19	FF		
20	Phila fire dept		
21	Fire Lieutenant. I am currently a fire code inspector.		
22	Health, safety and environmental concerns for a thriving shipbuilding facility		

12. Is this job directly related to the field of Fire Science?			
Answer Options Response Percent Response Count			
Yes	90.9%	20	
No	9.1%	2	

13. Was your enrollment in the Fire Science Program helpful to you in getting this job?			
Answer Options Response Percent Response Cou			
Yes	13.6%	3	
No	86.4%	19	

14. Were you employed in this job prior to enrolling in the Fire Science Program at CCP?			
Answer Options Response Percent Response Count			
Yes	77.3%	17	
No	22.7%	5	

15. If yes, have your experiences in the Fire Science Program at CCP helped you do your job better?			
Answer Options	Response Percent	Response Count	
Yes	90.5%	19	
No	9.5%	2	

16. How could your Community College of Philadelphia education be more useful to you in performing your job?			
Number	Response Text		
1	tough question, cannot form an answer at this time.		
2	Textbook Knowlege can correspond with Practical Experience		
3	It already is a conducive learning environment.		
4	Provide detailed lists of places to practice my education like apprenticeships		
5	offer more related courses to public safety		
6	More hands on class with the fire service		
7	the multi-faceted disciplines and issues are constantly changing with social, political and scientific evolutions. The course helps to keep up with the changes		
8	very helpful in leadership positions.		
9	Unsure		

10	The more knowledge I gain, the better prepared I am to stay safe and do my job.
11	it has by having classes related to the fire field
12	Get rid of the language requirement
13	More classes in industrial safety

17. How many hours per week on average do you work in this job?			
Number	Response Text		
1	48		
2	48 HRS		
3	48		
4	48		
5	40		
6	48		
7	45-50 hrs a week		
8	48		
9	46 hours		
10	40		
11	40		
12	48		
13	48		
14	48		
15	40		
16	48 hrs		
17	42-50		
18	50		
19	48		
20	40		
21	46		

18. If you are not employed now, is this employment status by your choice?		
Answer Options	Response Percent	Response Count
Yes	60.0%	3
No	40.0%	2

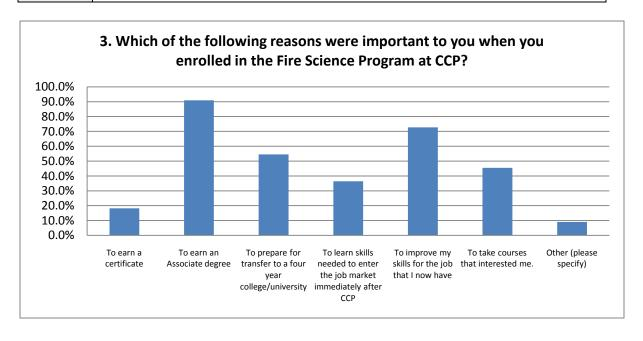
# **Student Survey Results – Program Graduates**

# N = 11

1. When	did you e	nter the Fi	re Scienc	ce Progra	am?					
Spring 1971	Spring 1974	Fall 1974	Fall 1976	1981	Fall 1983	Fall 1989	Fall 1995	Fall 1996	Spring 2001	Spring 2002
1	1	1	1	1	1	1	1	1	1	1

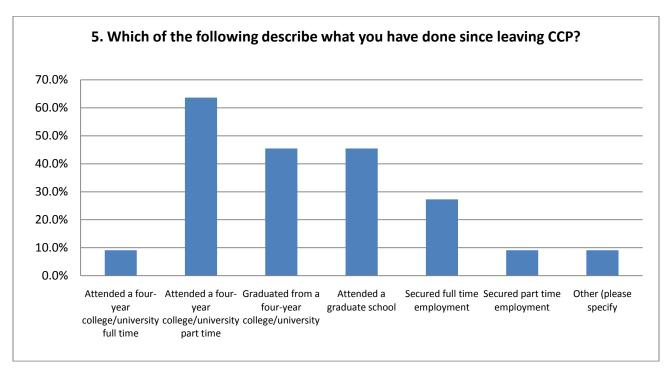
2. When	did you gı	raduate fro	om the Fi	re Scien	ce Progran	n?			
Spring 1975	1977	1978	1979	1984	1985	1993	2001	Spring 2008	2008
1	1	1	1	1	1	1	1	2	1

	3. Which of the following reasons were important to you when you enrolled in the Fire Science Program at CCP? (Mark all that apply)			
Answer Op	tions	Response Percent	Response Count	
To earn a c	ertificate	18.2%	2	
To earn an	Associate degree	90.9%	10	
To prepare for transfer to a four year college/university		54.5%	6	
To learn skills needed to enter the job market immediately after CCP		36.4%	4	
To improve my skills for the job that I now have		72.7%	8	
To take courses that interested me.		45.5%	5	
Other (please specify)		9.1%	1	
Number	Other (please specify)	·		
1	GI bill			



4. Did you accomplish the educational objectives that you set for yourself at Community College of Philadelphia?				
Answer Op	tions	Response Percent	Response Count	
Yes, fully		100.0%	11	
Yes, partly		0.0%	0	
No		0.0%	0	
Number	Response text			
1	Earned an Associate degree			

5. Which of	5. Which of the following describe what you have done since leaving CCP? (Mark all that apply)			
Answer Op	tions	Response Percent	Response Count	
Attended a	four-year college/university full time	9.1%	1	
Attended a	four-year college/university part time	63.6%	7	
Graduated from a four-year college/university		45.5%	5	
Attended a graduate school		45.5%	5	
Secured full time employment		27.3%	3	
Secured part time employment		9.1%	1	
Other (please specify		9.1%	1	
Number	Other (please specify)			
1	Secured employment in another field			



6. Name of	6. Name of most recently attended college:				
Number	Response Text				
1	Saint Joseph's University				
2	Penn State				
3	La Salle University				
4	Temple				
5	Saint Joseph's University, Philadelphia, Pa.				
6	St Joseph's University				
7	University of Maryland, University College				
8	CCP				
9	Holy Family University				

7. Present	7. Present enrollment status at the college listed in Question 6			
Answer Op	tions	Response Percent	Response Count	
Still attendi	ng full time	0.00%	0	
Still attendi	ng part time	37.50%	3	
Stopped attending before graduating		12.50%	1	
Graduated		50.00%	4	
If graduated, what is your degree and date of graduation?			5	
Number	If graduated, what is your degree and date of graduation?			
1	2006			
2	1997			
3	BS-Mech engr1985 MS-Env. Health -1997			
4	B.A. Fire Science/Public Safety			
5	1990 or 91 Public Safety			

	ansferred to another college, how well did the at the college to which you transferred?	e Fire Science Program pre	epare for the academic
Answer Op	otions	Response Percent	Response Count
Preparation	n was excellent	50.0%	4
Preparation	n was good	50.0%	4
Preparation	n was fair	0.0%	0
Preparation	reparation was not helpful 0.0%		0
Please explain. We would appreciate your comments on your Fire Science courses as well as your other general education courses.			6
Number	Please explain. We would appreciate your comments on your Fire Science courses as well as your other general education courses.		
1	Fire Science has great instructors. Gave me a sense of accomplishment.  Did not help towards promotion with Phila. Fire Dept.		
2	Need more general courses that will be accepted at transfer, I lost 50% of my credits in		
3	The courses were execellant, along with th	e supplemental tutoring	
	I consider my CCP experience life changing, I never felt short changed or underqualified. It		
4	4 was a great launching platform.		
5	Took online courses at CCP. The transfer		
6	The program prepared me for communicating ideas in writing and increased my ability in critical thinking		

9. Were you satisfied with the instruction you received in the Fire Science program?				
Answer Options Response Percent Response Count				
Yes	100.0%	11		
No	0.0%	0		

10. Were you satisfied with the support you received from the program faculty?				
Answer Options	Response Percent	Response Count		
Yes	90.9%	10		
No	9.1%	1		

10a. If yes,	please give an example of the type of support you received.
Number	Response Text
1	tutoring
2	Individual one on one was excellent
3	instructor were informative
4	Good teaching and fair expectations from professor
5	While attanding the general courses tutoring was well given and recieved
6	We were in the first graduating class and there was a high drop out rate for many reasons. Because it was a new program, because there was a strong commitment by CCP and the PFD for the program to succeed and because many of us were veterans on the GI bill, there was a lot of support to keep us from dropping out. The drop out rate was very high for various reasons the were personall to those that dropped out. We were constantly surveyed and offered support to help us continue and succeed.
7	All teachers willing to work with students
8	The professional faculty assisted me navigating academic choices within the fire science curriculum

10b. If no, what type of support were you looking for and did not receive?				
Number Response Text				
1	Academic advising			

11. What d	11. What do you feel are the strengths of the Fire Science Program?		
Number	Response Text		
1	Basic fire fighting courses.		
2	Challenging curriculum.		
3	Helpfull in the fire fighting field		
4	Attending classes with fellow employees and sharing workplace experiences.		
5	Good introduction to college for those out a while.		
	Core courses were right on target with the contempory issues of the present day fire		
6	department. Guest speakers assisted in real live fire department endevors.		
	I can't speak to today but in my day I felt it was the camaraderie of my classmates and		
7	instructors.		
8	The fire science instructors care about the students and are very knowledgeable of the field.		
9	Taught by instructors who are/were in the field.		
10	The instructors are subject matter experts		

12. What deprogram?	12. What do you feel needs to be changed or added to the Fire Science Program in order to improve the program?		
Number	Response Text		
1	Marry certification with some of your entry level firefighting courses. Codes class could equal Fire Inspector I, Detection and Supression could equal Fire Fighter I, etc.		
2	It has been 33 years since graduation. I don't know the courses now.		
3	I am not farmilar with the current coarses		
4	Make sure that all courses are rigorous and fair.		
5	More transferrable credits		
6	Leadership program/s		
7	I graduated 35 years ago so I didn't go through the same program that exists today. In fairness, I'll leave this question to be aanswered by more recent graduates.		
	Some courses could be online. The code course. It's a reference book so that class works		
8	online		
9	Add more daytime classes		

13. If you transferred to another college or university, did your transfer institution accept your Fire Science courses?			
Answer Options Response Percent Response Count			Response Count
Yes, all of t	s, all of them 66.7% 2		2
Yes, some	Yes, some of them 0.0%		0
None of the	of them 33.3% 1		1
Please list	lease list the courses that did not transfer		
Number	Please list the courses that did not transfer		
1	Algerba 2		

14. If you transferred to another college/university, did your transfer institution accept your non-Fire Science courses?			
Answer Op	Answer Options Response Percent Response Count		
Yes, all of t	es, all of them 62.5% 5		5
Yes, some of them		37.5%	3
None of them 0.0% 0		0	
Number	Please list the courses that did not transfer		
1	Math 118, and a few others.		
2	Algerbra 2	<u> </u>	

15. What	15. What is your current job title and what type of work you do in your primary job?		
Number	Response Text		
1	Fire Battalion Chief, Metro size Fire Department.		
2	Retired Phila Fire Lieut.		
3	Lieut. Phila. Fire Dept. (retired)		
4	Battalion Chief, mid-level manager.		
5	Industrial Hygienist - Maintain employee safety and health.		
	Fire Battalion Chief		
_	Fire Supervison and Fire Suppression		
6	Presently, Deputy Fire Marshal for the City of Philadelphia Pa.		
7	Fire Safety Specialist, school district fire marshal.		
8	Fire Captain, Supervisor in fire service		
9	Technician (automotive), Diagnosis and repair of automobiles		
	Fire Captain, Respond to all hazard emergencies, supervise fire fighters, keep		
	records, instruct firefighters, manage programs, manage training facility, represent		
10	fire department at various meetings with other city, state, federal agencies		

16. Is this job directly related to the field of Fire Science?			
Answer Options	Response Percent	Response Count	
Yes	77.8%	7	
No	22.2%	2	

17. Was your enrollment in the Fire Science Program helpful to you in getting this job?		
Answer Options Response Percent Response Count		
Yes	44.4%	4
No	55.6%	5

17a. If your enrollment in the Fire Science Program was "not" helpful to you in getting this job, please list the reasons below.			
Number	Number Response Text		
1	I already was on the fire dept helpfull with promotion		
2	2 Before points were added to exam for completion of FS Program.		
3	Not pertinent		

18. Were you employed in this job prior to enrolling in the Fire Science Program at CCP?			
Answer Options Response Percent Response Count			
Yes	55.6%	5	
No	44.4%	4	

18a. If no, how well did the Fire Science program prepare you for your job?		
Answer Options	Response Percent	Response Count
Preparation was excellent	50.0%	2
Preparation was good	25.0%	1
Preparation was fair	25.0%	1
Preparation was not helpful	0.0%	0

Please explain. We would appreciate your commments on your Fire Science		3	
courses as	s well as your other general education courses.	-	
Number	Number Please explain. We would appreciate your comments on your Fire Science courses as well as your other general education courses.		
1	Courses prepared us for Promotional examinations explaining the inter workings of the Department and allowed us to make informed and proffesional presentations		
2	2 It was a civil service type exam with a fire safety spin.		
3	3 The education prepared for promotion		

18b. If yes, did completion of the Fire Science Program at CCP help you do your job better?			
Answer Options Response Percent Response Count			
Yes	88.9%	8	
No	11.1%	1	

	19. What courses or topics could have been added to the Fire Science curriculum that would have been more useful to you in performing your current job?		
Number	Response Text		
1	Fire Management, Computer classes related to fire science.		
2	none that come to mind		
3	More science		
4	A course that would discuss real life experiences in the fire service and how they are resolvced		
5	Anything computer oriented, but who knew.		
6	I feel all courses fit well. Possibly a human resources course along the I ines of disciple could be provided for future department supervisors		
7	None, good curriculum		
8	Project management		

20. How n	20. How many hours per week on average do you work in this job?		
Number	Response Text		
1	48		
2	48		
3	48		
4	40		
5	42 hrs.		
6	40 hours, full time.		
7	48		
8	24		
9	42		

21. If you are not employed now, is this employment status by your choice?		
Answer Options Response Percent Response Count		
Yes	100.0%	2
No	0.0%	0

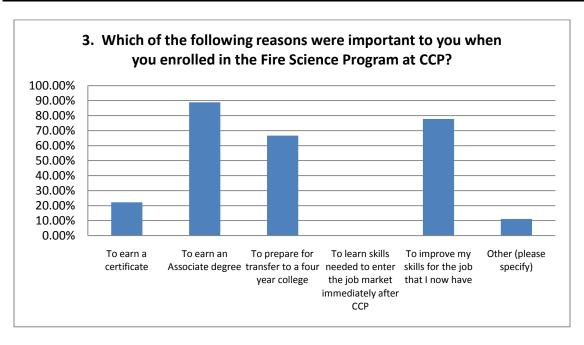
# **Student Survey Results – Former Students**

N = 9

When did you enter the Fire Science Program at CCP?							
1994	Fall 1996	1998	Spring 2004	Spring 2006	Fall 2006	Fall 2008	2008
1	1	1	1	1	1	1	1

2. When did you leave the Fire Science Program at CCP?				
Spring 2000         Spring 2008         Spring 2009				
1	1	1	2	

3. Which of the following reasons were important to you when you enrolled in the Fire Science Program at CCP? (Mark all that apply)			
Answer Options Response Percent Response			Response Count
To earn a	certificate	22.22%	2
To earn a	n Associate degree	88.89%	8
To prepare for transfer to a four year college		66.67%	6
To learn skills needed to enter the job market immediately after CCP		0.00%	0
To improve my skills for the job that I now have		77.78%	7
Other (please specify) 11.11% 1		1	
Number	Response Text		
1	Originally thought about Associate's Degree but more past credits transferred to Holy Family so Bachelors was obtainable sooner. Associates then bachelors would have taken too long		



4. What factors led you to leave Fire Science Program before completing it? (Check as many as appropriate)			
Answer O		Response Percent	Response Count
I learned	I learned skills that I wanted to know		0
Conflict w	ith work schedule	55.6%	5
Conflict w	ith family responsibilities	88.9%	8
Transferre	ed to another college	11.1%	1
Financial	reasons	22.2%	2
Problems	Problems with Financial Aid 0.0% 0		0
Personal reasons/illness		0.0%	0
Academic difficulties		11.1%	1
Courses that I needed were not offered when I needed them 11.		11.1%	1
Courses v	vere not required at transfer institution	0.0%	0
Did not like the program		0.0%	0
No longer	No longer interested in the field 0.0% 0		0
Changed	Changed my major 0.0% 0		
Other (please specify) 22.2% 2		2	
Number	Response Text		
1	I completed fire science core courses then transferred to Holy Family		
2	Lost some interest		

5. Which of the following describe what you have done since leaving CCP? (Mark all that apply)			
Answer O	ptions	Response Percent	Response Count
Secured for	ull time employment	22.2%	2
Secured p	part time employment	0.0%	0
Attended a	another two-year college part-time	0.0%	0
Attended a	another two-year college full-time	0.0%	0
Attended a	another four-year college full-time	0.0%	0
Attended a	another four-year college part-time	22.2%	2
Graduated	d from a four-year college	11.1%	1
Attended a	a graduate school	0.0%	0
Other		33.3%	3
Number	Response Text		
1	Continued working as a full time fire fighter		
2	I do not consider myself a former student. I fully intend to return and earn my Associate's degree at CCP.		
3	Still at same job – but ok with that		

6. What do	6. What do you feel are the strengths if the Fire Science Program?			
Number	Response Text			
1	There is a direct correlation between what is taught at the school and what is practiced in the field.			
2	Having currently employed fire department members teach is a strength			
3	Good teachers, flexibility, fire department instructors			
4	Materials and classes provided directly relate to my job			
5	Fire professionals teaching courses All aspects of profession are being covered.			
6	Tuition re-imbursement (affordable), convenient scheduling, instructors are peers (Fire Science courses).			
7	I like the program but don't have enough time or money to take care of everything			

7. Were you satisfied with the instruction you received?			
Answer Options	Response Percent	Response Count	
Yes	100%	8	
No	0%	0	

8. Were you satisfied with the support you received from the program faculty?			
Answer Options	Response Percent	Response Count	
Yes	66.7%	6	
No	33.3%	3	

8a. If yes, please give an example of the type of support you received.			
Number	Response Text		
1	Great instruction from Chief Fry. Also no problems with enrollment into the program		
2	I needed to be excused from a class due to a family commitment and the instructor allowed me to make up the class/test I missed.		
3	Instructors were extremely helpful in and out of the classroom.		
4	Instructors very knowledgeable and understood student concerns.		
5	Instructors were peers, but I found that the English 101 on-line course was difficult for a full time employee.		

8a. If no, what type of support were you looking for and did not receive?			
Number	Response Text		
1	Scheduling meetings with counselors was difficult		
2	Flexibility of classes need to be changed and better class pre-requisite description.		

9. What do you feel needs to be changed or added to the Fire Science Program in order to improve the program?			
Number	Response Text		
1	I think the program should be offered online to help meet the needs of the students schedule.		
2	Online classes should be added. Committing to the fire academy was the worst part of it all, or maybe have classes at CCP's 17 <sup>th</sup> and Spring Garden location too.		
3	More availability of classes at Fire Department venues.		
4	Offer better flexibility for those in the fire science and better online classes for fire science.		

5	How about a semester dedicated to officer development?		
6	Core courses given more frequently. Online courses. Core courses given during daytime hours		
7	Distance learning course or online course. Firefighter schedules are varying shift work.  When I mentioned this years ago by the person overseeing the program, he was rude, arrogant, and unprofessional.		
8	Not sure		

# Appendix D

# **International Fire Service Accreditation Congress Degree Assembly Accredited Entities and Programs**

As of April 2010

#### **ARIZONA**

Yavapai College (Reaccreditation)

Fire Science - Associate of Applied Science April 11, 2008

#### **COLORADO**

## **Aims Community College**

Fire Science Technology - Associate of Applied Science March 30, 2006

#### **FLORIDA**

# St. Petersburg College

Fire Science Technology – Associate of Science June 30, 2006

#### **ILLINOIS**

#### **Southern Illinois University**

Fire Science Management - Bachelor of Science January 23, 2006

## **KANSAS**

## **Johnson County Community College** (Reaccreditation)

Fire Service Administration - Associate of Arts May 7, 2008

#### KENTUCKY

# **Eastern Kentucky University**

Fire and Safety Engineering Technology - Bachelor of Science March 25, 2009

# Kentucky Community and Technical College System (Reaccreditation)

Fire/Rescue Science Technology – Associate of Applied Science March 5, 2009

# **MICHIGAN**

#### **Lake Superior State University** (Reaccreditation)

Fire Science – Associate's Degree October 23, 2008

Fire Science - Bachelor of Science October 23, 2008

# **Lansing Community College**

Fire Science Technology – Associate of Applied Science February 16, 2006

Fire Science/Basic EMT - Associate of Applied Science February 16, 2006

# MINNESOTA

# **Hennepin Technical College**

Fire Science Technology- Associate in Applied Science March 8, 2007

#### **NEW MEXICO**

## New Mexico State University at Dona Ana (Reaccreditation)

Fire Technology - Associate of Applied Science February 6, 2008

#### OHIO

# **Lakeland Community College**

Fire Science Technology – Associate of Applied Science March 8, 2006

Emergency Management Planning and Administration -- Associate of Applied Science March 8, 2006

# The University of Akron (Reaccreditation)

Fire Protection Technology – Associate of Applied Science December 1, 2005 Emergency Management - Bachelor of Science December 1, 2005

## **OREGON**

# Chemeketa Community College (Reaccreditation)

Fire Protection Technology - Associate of Applied Science July 22, 2004

Options – Fire Prevention or Fire Suppression

# **PENNSYLVANIA**

# Montgomery County Community College (Reaccreditation)

Fire Science – Associate of Applied Science November 11, 2009

# **TEXAS**

# **Blinn College**

Fire Science Technology - Associate in Applied Science November 5, 2009

# San Antonio College (Reaccreditation)

Fire Science - Associate in Applied Science March 5, 2008

Fire Arson Investigation - Associate in Applied Science March 5, 2008

# **Weatherford College**

Fire Science Technology- Associate in Applied Science February 28, 2007

## **UTAH**

# **Utah Valley University** (Reaccreditation)

Emergency Services - Associate in Science April 16, 2010

# **SAUDI ARABIA**

# **Arab Fire Safety and Security Academy**

*Fire Safety Science*-Associate of Applied Science (Provisional Accreditation) April 26, 2008

# **Community College of Philadelphia**

# **Administrative Function and Support Service Audit**

# **Career Services Center**

January 2011 Executive Summary

#### **Introduction to Function/Service**

#### History of the Department

Since the inception of the Community College of Philadelphia in 1965, career services have been offered to students, providing assistance with job readiness, employment search, and career and transfer planning. The office had various names including Placement, Placement Office, Office of Career Planning and Placement, and Job Placement Office.

From 1967 to 1972 career services were provided by a variety of Student Affairs Offices including the Financial Aid Office and the Counseling Department. From 1972 to 1997 career services were offered by the Office of Career Planning and Placement with an emphasis on placement. In 1997, it became a part of the Student Assistance Center under Student Affairs with a reporting line to the Director of Orientation with a primary focus on workshops in career planning, resume writing, interviewing techniques, job searching skills and other employment-related topics.

The Career Services Center, as it is known today, opened in the Center for Business and Industry in February 2003 under the Office of the Dean of Students providing comprehensive career services to students and alumni. The Career Services Center is committed to empowering students and alumni to learn to identify their skills, develop strong resumes and cover letters, conduct productive job searches and reach their potential in their chosen career fields. The Career Services Center provides support to approximately 3,000 to 4,000 students and alumni per year through individual appointments, class visits, computer software assistance, special events, Regional Center visits and job fairs.

Overview of Current Strengths and Opportunities

#### Current Strengths:

- Well-designed Center including a computer lab and a conference room for classes, presentations, etc. allowing for employers to interview and for students/alumni to work on resumes and job search activities.
- Good relationship with faculty who bring their classes to the Center for a variety of activities and seek specific and specialized programming (Culture Science and Technology week in Career Services Center, Environmental Sciences careers and many others).
- Wealth of information through various means: Career Notes newsletter (in print since September 2004), online resources through WinWay, CHOICES, *My*CCP, College Central Network, a Career Guide, and a job search guide through our membership in National Association of Colleges and Employers (NACE).
- Good relationship with approximately 100 employers through events in addition to those on the online job posting system.

- Variety of events each academic year for students, alumni, and employers: 4 job fairs, 20-30 workshops, 50+ classes and an annual alumni event for new graduates.
- Participation in other events at the College: International Festival, Law and Society Week, Orientation, Admissions programs, etc.

# Opportunities:

- Clarification of the roles and responsibilities of the Career Services Center and the Career and Transfer Center housed in the Counseling Department.
- Increased services to the greater Philadelphia community in light of the current economic crisis.
- Enhance services through the use of technology.

#### Activities

Comprehensive career services are available to all College students, including non-credit students and alumni. The Center offers individual appointments and workshops on resume and letter writing, interview preparation, job search strategies, career decision making and planning. The Center assists students and graduates in developing successful strategies to find work study, part-time, full-time and summer employment. Located in the Center for Business and Industry, the current space was designed and built specifically for the Career Services Center. The Center has two interview rooms, a 20-seat computer lab, a conference room seating 26 people, cubicles for work study students, offices for administrative staff, and a front lobby and reception area. The front lobby has print resources on job search topics (resumes, interviews, reference material and videos). Recruiters from local businesses visit the College regularly to interview potential employees. The Center staff also coordinates four annual job fairs: an Internship and Volunteer Fair as part of Student Involvement Day in September, a Seasonal Help Fair in November, a Summer Job Fair in March and a Spring Job Fair in April. Employers also continue to visit the campus to meet and greet students and conduct interviews and training sessions.

# Mission, Goals, and Objectives

#### Mission Statement

Aspiring to become a national model for career services at community colleges, the Career Services Center seeks to educate, develop and assist students, alumni and residents in successfully meeting the challenges of an ever changing work environment for which they are preparing. The Career Services Center supports the College's academic programs by designing and managing comprehensive programs and services that meet the career development and employment needs of students, alumni, employers and the greater Philadelphia community.

## Goals and Objectives

- 1. Assist students and alumni in acquiring information, knowledge, and competencies that enhance individual career development and employability.
  - Objective 1 Offer consistent theme-based workshops.
  - Objective 2 Further develop the Career Service Center's website.
  - Objective 3 Provide a list of jobs and internship opportunities in the Philadelphia area.
  - Objective 4 Develop and maintain alumni programming in conjunction with the alumni office and specialty alumni groups (Honors, Paralegal, etc.).
  - Objective 5 Develop an assessment model for evaluating services and student outcomes.
  - Objective 6 Provide increased services to students at the Regional Centers.

- 2. Develop a non-credit internship program for students.
  - Objective 1 Market the availability of non-credit internships to students.
  - Objective 2 Establish new and maintain existing relationships with organizations that provide internship opportunities such as CampusPhilly which targets internships for

Philadelphia area students as one of their goals.

- Objective 3 Establish a plan to support the development of an internship program including marketing, activities, and staffing.
- 3. Ensure Career Services is integrated into every degree-seeking student's academic experience.
  - Objective 1 Incorporate information on career services into the academic check up plan.
  - Objective 2 Develop a check list on competencies learned by taking part in career services events and programs.
  - Objective 3 Use the co-curricular form available in Banner to list students' completion of identified competencies related to career services.
- 4. Provide and improve career services support to academic units.
  - Objective 1 Provide informational sessions and promotional material about services to faculty and staff.
  - Objective 2 Target key employers related to academic programs for job fairs.
  - Objective 3 Increase by 5% the number of class presentations offered each academic year.
- 5. Develop relationships with employers that provide full and part-time, summer, temporary, internship, and career employment opportunities for students and alumni.
  - Objective 1 Develop a promotional packet about services for employers.
  - Objective 2 Develop a list of skills that employers seek.
- 6. Identify and incorporate new technologies for advances in Career Services programs.
  - Objective 1 Offer virtual job fairs.
  - Objective 2 Provide online networking opportunities.
  - Objective 3 Provide additional career services online (mock interview modules, more advanced resume templates).
- 7. Increase services provided to the greater Philadelphia community.
  - Objective 1 Explore opportunities to perform outreach to the greater Philadelphia community.
  - Objective 2 Identify community organizations and explore possible collaborations for providing career related services.

# Performance Indicators, Measures, and Effectiveness Standards

The Career Services Center Audit Committee participated in an introductory session on determining departmental effectiveness, unit mission, goals and objectives by the external consulting team provided by Institutional Advancement. Through this session, the committee was able to determine what the Center currently does, what should it be doing, and what areas could be eliminated.

Qualitative and quantitative data were collected through focus groups and a review of programmatic and annual evaluations. In addition, an external evaluator was hired to evaluate the Career Services Center focusing on the career services model, programs and services, student engagement, employer relationships and outreach, campus partner relationships and perceptions, facility, technology/career resources, budget and funding, and data collection/assessment.

# **Findings and Recommendations**

The findings of both the Career Services Audit Committee and the external evaluator found that the Career Services Center provides a variety of resources and supports for students and alumni in the job search process. The Center also maintains strong relationships with both faculty and employers.

The Center has a well designed layout with a computer lab for individual job search and classroom activities and a conference room for employer information sessions, trainings, etc. However, according to a student survey, 80% of students and 87% of faculty and staff are aware that there is a Career Services Center, but 36% of students and 27% percent of faculty and staff do not know where it is located.

The Center has used an online job and résumé service since it opened in 2003 allowing all students, alumni and employers free access to job search and to post advertisements. It is also one of the major ways that the Center advertises events. In addition, Career Notes has been published continually since Fall 2003, and the Center maintains ten bulletin boards on campus to advertise events, services, etc.

The Center has two professional staff who work diligently to provide services and support on Main Campus and at the Regional Centers. They also interact with clubs, organizations and other offices to provide programming.

There are some areas of concern that affect the impact that the Center could have on its constituents. Some of these include:

- Budget reductions have hampered the addition of new programs and services, as well as the ability to add amenities such as hospitality to attract a larger number of attendees.
- The serious nature of the current and ongoing economic crisis has resulted in fewer employers and job opportunities than in the last two years.
- The number of professional staff is not adequate to provide all the desired programs and services.
- Marketing to students has not been effective through its current modes of communication.

The recommendations listed below are supported with findings from the Career Services Center Audit Committee and the external evaluator. The following five recommendations were identified:

- 1. Provide clarity between the Career Services Center and the Career and Transfer Center.
- 2. Improve the marketing of the Career Services Center and its programs.
- 3. Improve and expand career development opportunities for students.
- 4. Improve the function of the Career Services Center.
- 5. Improve partnerships with employers.

## Anticipated Function/Service Changes and Challenges

- 1. A discussion was held with the Counseling Department, and a recommendation to distinguish the Career Services Center from the Career and Transfer Center is forthcoming.
- 2. The development of an individualized "Two-Year Career Plan" needs to be thoroughly researched prior to implementation to have maximum benefit to students and buy-in by faculty.
- 3. Creative marketing and methods of mass communication need to be implemented to attract students to programs, and provide awareness of services to faculty and staff.
- 4. Expanding office personnel and office budgets will have budgetary implications that need to be considered.

- 5. The current economic state impacts the ability to attract employers with viable employment opportunities.
- 6. Expanding technical resources needs to be in line with the Technology Master Plan.
- 7. Assessment and data collection initiatives need to be aligned with the roles and responsibilities of the current staff.

# **Time Line**

	2011-2012	2012-2013	2013-2014
Distinguish the roles and marketing of the Career Services Center and the Career and Transfer Office.	Remove the word "career" from the Career and Transfer Office, and update all campus signage and publications to indicate title change.		
Develop and promote a "Two -Year Career Plan" on campus through publication materials, emails, and presentations to students, faculty, and staff.	Research best practices and two-year plans of other schools.	Develop the plan.	Market the plan to faculty, staff, and students through emails, presentations, and campus publications.
Increase participation and usage of programs and services and increase collaboration with faculty and staff.	Create an office graphic and marketing strategy to brand Center sponsored programs and services to faculty, staff, and students.	Implement marketing strategy through email, school newspaper, Student Orientation and Registration, and other student events, and by offering presentations to targeted academic courses, departmental meetings, and other appropriate faculty and staff settings to encourage collaboration.	

Expand the Career Services Center staff by a minimum of two professionals and	Submit a budget	Submit a budget	Submit a budget
	request for one	request for one	request for one
1.5 clerical positions.	staff position	staff position	full-time and one
1.5 ciericai positions.			
	specifically	responsible for	part-time clerical
	responsible for	Internships and	position.
	Regional Center	Service learning	
	activities.	initiatives.	
Create networking receptions with alumni	Begin	Outreach to	Implement
and local professionals.	conversations	alumni and local	networking
	with the Alumni	professionals who	receptions.
	Office to	are willing to	
	determine ways to	attend receptions,	
	incorporate	and create	
	networking	schedule of events	
	receptions with	based on areas of	
	alumni.	interest such as	
	arummi.		
Crasta a Caraar Samijaas Canton Adrias	Evalors and	field of study.	
· ·	-		
Board.	-		
		members.	
	7		
	Ŭ		
	Explore options	•	
Optimal Resume and C3M to enhance	for technology use	request for new	
services provided by the Career Services	(inc. mock	technical	
Center.	interview	resources.	
	program); create a		
	budget proposal to		
	0 1 1		
Expand data collection to include		Review	Implement
-	•		•
<u> </u>			
Destination but vey.			
	services.		
0 6 11 4 2 222			
•			
operating funds.			
		Center.	Center including
			grants and the
			College's budget
			request process.
•	(inc. mock interview	Assess the effectiveness of the board and its members.  Submit a budget request for new technical resources.  Review assessments to determine effectiveness of programs and services and revise as needed.  Create a financial plan to address the needs of the	grants and the College's budget

Expand programs and services at the	Explore the	Create and
Regional Centers to better meet the needs	possibility o	f market a master
and demands of the students.	hosting job	fairs at calendar of events
	the Northeas	for each Regional
	Regional Ce	enter Center.
	for employe	rs in
	the adjacent	
	Industrial Pa	ark;
	research the	needs
	of the studer	nts at
	each Region	al
	Center to	
	determine th	eir
	needs.	

# MEETING OF AUDIT COMMITTEE Community College of Philadelphia Monday, June 13, 2011 – 12:00 Noon

Present:

Mr. Richard Downs, presiding *via* teleconference; Ms. Varsovia Fernandez, Mrs. Dorothy Sumners Rush, Mr. Harold A. Honickman, Mr. Jermiah White, Dr. Stephen M. Curtis, Jill Garfinkle Weitz, Esq. Mr. Todd E. Murphy, Ms. Elaine Kosieracki; and representing KPMG: Ms. Chris Chepel and Mr. Arthur Ayres.

# **AGENDA - PUBLIC SESSION**

# (1) <u>2010-11 Audit Process (Information Item)</u>:

Introductions were made by Ms. Chris Chepel, Engagement Partner and Mr. Arthur Ayres, Engagement Manager from KPMG, LLC. Mr. Ayres provided a brief overview of his background. He transferred from the New York area to Philadelphia and has eight years of experience in the private sector. In 2006, he joined KPMG working with a number of colleges and universities. He holds a B.A. in Accounting and a Masters in Economics from Brooklyn College. He obtained his CPA designation in 2006.

Ms. Chepel began her discussion by referring to the handout in <u>Attachment A</u> and briefly described their Client Service Team. Ms. Chepel noted that KPMG was very happy to have Mr. Ayres as part of the College's Audit team this year. Ms. Chepel highlighted the responsibilities of the auditor as well as management's responsibilities. She explained that there are required auditor communications that must be put in writing which are listed in the handout.

Mr. Downs asked how big the staff was this year. Ms Chepel stated that there would be one senior associate along with one to two staff people depending on the workload that week. However, if the manager felt additional staff was needed, they would adjust accordingly.

Mr. Ayres briefly discussed the scope of the audit which is contained in Attachment A. He described the deliverables that are part of their scope and walked through their auditing procedures. He discussed the General Financial Statement audit, the single A-133 audit, State Enrollment Agreed Upon Procedures audit and the State Department of Community Economic Mr. Downs asked what the DCED audit was. Development (DCED) audit. explained that this was facilitated through Congressman Brady as a grant that was provided to the union in order to settle the strike back in 2007. Since this grant period will close on June 30th of this year, the College must supply a separate audit as to how the money was disbursed. Ms. Chepel stated that the State requires the audit to be completed 120 days after the end of the grant period. She further explained that there will be an additional audit cost of \$5,400.00. Mr. White asked if the College was reimbursed by the union. Dr. Curtis responded that this was only a pass through grant. The union dictated to us how the money was to be disbursed. Ms. Fernandez asked if the cost of the audit was covered by the grant. Mr. Murphy responded that the cost was not built into the grant. Mr. Honickman felt that \$5,400.00 seemed high as this was merely as pass through for the union. Ms. Chepel described KPMG's procedures for auditing this grant. Management prepares a schedule of revenue and expense, which KPMG will audit and then express a separate opinion just on that grant. Ms. Chepel stated to the Committee that she would be happy to reduce the fee. Mr. White agreed that the fee should be cut.

There was further discussion concerning the audit fee. Ms. Sumners-Rush stated that the College did not have any say on how the money was to be spent and therefore could not build in the audit fee. Ms. Weitz explained that these funds were supposed to be for the operational needs of the union. The procedure for the disbursement was that the union provided the College with a list of employees and the amount to be paid. That list was given to payroll and was subsequently disbursed with the College's normal payroll cycle as "bonus money." Ms. Fernandez stated that she was concerned about the DCED grant with regards to College policy and having the grant pay for the cost of the audit. She indicated that there should be an allowance for this built into the grant. The College should be able to predict the cost ahead of time. Dr. Curtis replied that these issues were not here four years ago. The College was only informed that money would be provided. We did not know how it was coming or that there would be any associated costs for the College. He further explained that he did not want this money as part of the formal union settlement. The bonus funds were a separate set of moneys provided politically outside the terms of the collective bargaining agreement.

Ms. Weitz stated that there was a side letter separate from the union agreement to be processed through the College's payroll. Mr. White asked if the College had any other DCED audits. Mr. Murphy replied that this was the only one.

Mr. Ayres continued discussing the audit plan timeline. He described the planning meeting and the various milestones that will need to be accomplished. He discussed that his audit team will begin the interim phase on Monday June 20<sup>th</sup> and will be back for final phase of field work on August 15<sup>th</sup>, where they will conduct more substantive testing. The audit will involve looking at processes and controls as well as a review of all IT procedures. The final results of the general financial statement audit will be presented to the Audit Committee at the September 27, 2011 meeting.

Ms. Chepel explained that KPMG's IT Audit staff has already been working on reviewing the IT controls and procedures and expects them to complete their testing by June 30th. In addition, at the September meeting KPMG will discuss the determination of the major programs for this year's single (A-133) audit. The Committee will agree to what programs will be audited and what the audit cost will be. At the February 2011 Committee meeting, there was considerable discussion about the Federal changes to the definition of a major program and the increased audit costs associated. Mr. White asked if there were any changes in the accounting rules from last year. Ms. Chepel stated that there have been no changes since last year.

Ms. Fernandez asked if the audit team would be reviewing our construction projects and capital campaign and, if so, would there be any additional costs associated with this review. Ms. Chepel stated that, as far as the construction projects, the auditors would ensure that the correct items were capitalized and depreciated properly. They would ensure that any grant capital was recognized. In addition, they plan to review the donations for the capital campaign and review the mandatory use of Direct Lending. She further explained that they allowed for most of this in their fee and did not anticipate anything over and above the base audit cost.

Mr. White asked if KPMG's review consisted of a compliance audit. Ms. Chepel stated no.

Ms. Fernandez asked if the audit team would be reviewing Circular A-21 and prevailing wage with regards to the Colleges construction projects. Ms. Chepel stated they would look at that during the College's single (A-133) audit.

# **Current Year Considerations:**

Ms. Chepel reviewed the current year considerations and new accounting standards section of Attachment A. She briefly discussed:

**GASB 54 Fund Balance Reporting and Governmental Fund Type Definitions** – this directly affects the City of Philadelphia, but not the College as we are a Business Type Activity.

**GASB 62 Codification of Accounting and Financial Reporting Guidance** - there will no longer be a reference to FASB in GASB standards. Previously, the GASB standards frequently referred to FASB in many of its pronouncements. This will no longer be an issue.

**GASB 61 The Financial Reporting Entity** – this deals with the definition of a component unit and will not impact the College Foundation. This may however affect the City of Philadelphia which has many smaller entities that are a part of it.

The biggest concern is a Governmental Accounting Standards Board (GASB) exposure draft planned for June 2011. The GASB is strongly considering switching to the same standard as the Financial Accounting Standards Board (FASB) regarding Post-Employment Benefit Accounting. Currently, the College is allowed to amortize the Post-Employment benefit liability over 30 years. Now GASB wants the entire liability reported on the Colleges financial statements at once. If this draft is passed, this will have a large negative effect on the College's net assets.

Mr. Downs asked how serious the College should take the GASB exposure draft. Ms Chepel said that they are very serious. While this is still in the due diligence process, KPMG has been advising their clients to respond during the exposure draft period. They are currently working with Philadelphia Gas Works (PGW) who has been communicating with the City of Philadelphia. Both they and the City are planning on responding. Mr. Downs stated that the College should stand up and respond. Ms. Weitz asked how the College should respond. Ms Chepel said as soon as the draft is out and there is time to respond, she will let the Audit Committee know.

Mr. Ayres continued discussing the 2010-11 audit plan and referred to the "significant areas of concern" section of <u>Attachment A</u> and the use of managements estimates. Ms. Chepel noted that year round Pell is no longer a concern and should have been deleted from the handout. She also asked the Committee if there were there any issues that should be focused on during their audit.

Mr. Downs asked the Committee if they should look into and spend time reviewing Cloud Computing or the Dodd-Frank Act. Specifically, could an individual send information out

of the College using cloud computing. Ms. Fernandez said that the Board of Trustees had a brief discussion with Jody Bauer, Vice President of Information Technology, and the College was not currently planning on moving to the "cloud." The Board felt that there were a number of risks and security issues in making such a move that had not yet been worked out. She also explained the College's Information Technology Department would not be in control and was nowhere near being ready to recommend it.

Mr. Downs agreed that the Information Technology Department needs to be in control. Ms. Kosieracki explained that she would want to review any potential holes in the systems by moving to the "cloud." In addition, she stated the College is very Banner-specific and that going to the outside would be a big change for the College.

On another subject, Mr. Downs asked how the College was doing with the budget. Mr. Murphy said he would supply Mr. Downs with the budget information that was presented to the Business Affairs Committee. Dr Curtis replied that the College right now is predicting a deficit budget of around \$767,000. However, we always have a goal to try and balance the budget each year. We are still optimistic that this year we may be able to do that. As far as next year's budget, the Board approved it with a projected 2.3 million dollar deficit. Dr. Curtis reminded the Committee that the community colleges were receiving a 10% cut from the State. He explained that the problem the College faces is the fact that the community college cut is much less than other public institutions. He has spoken to some of the elected officials who have said "aren't you guys lucky" meaning that other State universities are facing up to 50% cuts. The College is still pushing to improve proposed funding. One effort is pushing additional capital dollars. Currently, CCP has not received any additional funding for capital. Dr. Curtis explained that this may help give the College a back door into getting additional state funding.

# (2) <u>Internal Audit Plan 2011-12 Year (Information Item)</u>:

Ms. Kosieracki began by stating that she wanted to follow up on two items from the last Audit Committee meeting. The missing cash in the Bursar Office and the procurement card review. She explained that Mr. Murphy and Mr. Canning had determined that the issue was with the armored car carrier. In fact, she mentioned that the College's internal controls for cash collection were strong. Mr. Murphy described going up to the bank's processing facility and reviewing the cash controls. While visiting there, he had the opportunity to examine the deposit bags that had the missing money. During the examination, he noticed a small hole on the side of one of the bags that could allow someone to slide an object down and pull out some of the bills. When the armored carrier (Brinks) was contacted and we described that the College was missing \$100 dollar bills, the company had already gotten complaints for the same issue from other clients and had fired the carrier. Brinks fully reimbursed the College for all of its losses.

Ms. Kosieracki then explained that she was still in the process of reviewing procurement card transactions regarding limits, split transactions and the use of outside catering. In addition, she mentioned that Jim Spiewak, Assistant Vice President for Budgets and Financial Services, had some issues he wanted her to review.

The discussion continued with Ms. Kosieracki providing an update to her audit plan for the 2010-2011 year. She discussed reviewing the College's compliance with credit card

processing and PCI compliance. She reviewed two small grants this year and noted no exceptions. She examined the Direct Lending procedures and noted no exceptions. She did mention a concern that there were not documented procedures in the Records and Registration area; and that if someone leaves, there could potentially be an issue.

Ms. Kosieracki then discussed the 2011-2012 Audit Plan (<u>Attachment B</u>) and walked through each item describing the amount of time that will be needed along with the potential risk factors. She explained how the audit plan is compiled. She meets with all the College's Vice Presidents to see if they have any specific areas that they would like her to audit. Specifically, she stated that Dr. Hawk suggested that since the College was hiring a new Bursar that it would be a good time to review that area. In addition, the College is moving to a new billing process and that would be an area to look at as well. Mr. Downs asked if this Audit list is not confidential, do we have to worry that non-listed departments will know that they will not be audited? Dr. Curtis replied that senior management always adds areas to the internal audit plan. Mr. Downs asked if the Committee had any objections to the plan. There were no objections. Mr. Downs then asked if the committee would like to go into executive session. No executive session was held.

# (3) <u>September Meeting Date (Action Item)</u>:

Mr. Downs said he had spoken with Mr. Murphy prior to the meeting regarding the next Audit committee meeting and wanted to see if there were any objections to the date of Tuesday, September 27, 2011 at 12:00 noon in the Isadore A. Shrager Boardroom, M2-1. There were no objections.

The meeting was adjourned.

TEM/Im Attachments LORETTA\AUDIT\0611AUDITMINUTES.DOC

# **ATTACHMENT A**

KPMG PRESENTATION TO THE AUDIT COMMITTEE REGARDING THE PLANNED 2010-11 AUDIT PROCESS JUNE 13, 2011



# Discussion with the Audit Committee

Community College of Philadelphia

June 13, 2011

# 2011 Audit Plan

Client Service Team

Objective of an Audit

Responsibilities

**Audit Plan** 

- Scope
- Timelines
- Current year considearations
- Significant audit areas
- Approach to fraud risk
- Definitions Material weakness and significant deficiency
- M Other matters for discussion

**New Pronouncements** 

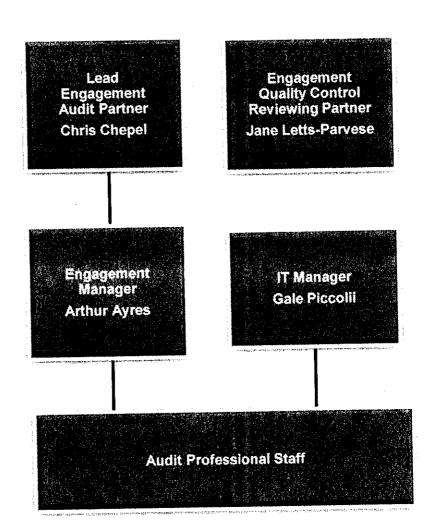
KPMG's Audit Committee Institute

Appendix – Recent KPMG Publications

This presentation to the Audit Committee is intended solely for the information and use of the Audit Committee and management and is not intended to be and should not be used by anyone other than these specified parties. This presentation is not intended for general use, circulation or publication and should not be published, circulated, reproduced or used for any purpose without our prior written permission in each specific instance.

# **Client Service Team**





# **Objective of an Audit**

- The objective of an audit of financial statements is to enable the auditor to express an opinion about whether the financial statements that have been prepared by management with the oversight of the Audit Committee are presented fairly, in all material respects, in conformity with generally accepted accounting principles.
- We plan and perform the audit to provide reasonable, not absolute, assurance that the financial statements taken as a whole are free from material misstatement, whether from error or fraud.
- We design tests of controls to obtain sufficient evidence to support the auditor's control risk assessments for purposes of the audit of the financial statements.

# Responsibilities

# Management is responsible for:

- Adopting sound accounting policies
- Fairly presenting the financial statements in conformity with generally accepted accounting principles
- Establishing and maintaining effective internal control over financial reporting
- Identifying and confirming that the College complies with laws and regulations applicable to its activities
- Making all financial records and related information available to the auditor
- Providing the auditor with a letter confirming certain representations made during the audit that includes, but are not limited to management's:
  - disclosure of all significant deficiencies, including material weaknesses, in the design or operation of internal controls that could adversely affect the College's ability to record, process, summarize, and report financial data; and
  - acknowledgement of their responsibility for the design and implementation of programs and controls to prevent and detect fraud

# Responsibilities (continued)

The Audit Committee is responsible for:

Oversight of the financial reporting process and internal control over financial reporting

Management and the Audit Committee are responsible for:

- Establishing and maintaining internal controls to prevent, deter, and detect fraud
- Setting the proper tone and creating and maintaining a culture of honesty and high ethical standards

The audit of the financial statements does not relieve management or the Audit Committee of their responsibilities.

# Responsibilities (continued)

# KPMG is responsible for:

- Forming and expressing an opinion about whether the financial statements that have been prepared by management with the oversight of the Audit Committee are presented fairly, in all material respects, in conformity with generally accepted accounting principles
- Planning and performing the audit to obtain reasonable not absolute assurance about whether the financial statements are free of material misstatement, whether caused by fraud or error. Because of the nature of audit evidence and the characteristics of fraud, we are able to obtain reasonable, but not absolute, assurance that material misstatements will be detected.

# Evaluating:

- (a) whether the College's controls sufficiently address identified risks of material misstatement due to fraud; and
- (b) controls intended to address the risk of management override of other controls
- Communicating to you in writing all significant deficiencies and material weaknesses in internal control identified in the audit and reporting to management all deficiencies noted during our audit that are of sufficient importance to merit management's attention
- Conducting our audit in accordance with professional standards
- Complying with the rules and regulations of the Code of Professional Conduct of the American Institute of Certified Public Accountants, and the ethical standards of relevant CPA societies and relevant state boards of accountancy
- Planning and performing our audit with an attitude of professional skepticism
- © Communicating all required information, including significant matters, to management and the Audit Committee

	Deliverables
Primary Audit	Opinion on the financial statements of the College and its component unit Foundation
	Report under <i>Government Auditing Standards</i> on internal control, compliance and other matters
	Reports required under U.S. OMB Circular A-133,  Audits of States, Local Governments and Not-for-Profit  Organizations (Single Audit)
<b>1</b>	Enrollment (State) agreed-upon procedures letter
	Issue management letter presenting our recommendations regarding internal controls and other operational matters
	Report to the Audit Committee on various matters in accordance with SAS 114, Communication with those Charged with Governance
Other	Tax Services (Form 990 for the Foundation)
Reports and Services	PA Department of Community and Economic Development (DCED) audit report(s) (if required)

# Audit Plan – Timelines – Financial Statement Audit

#### Interim Phase (June)

- Planning meeting with management Audit Committee Meeting to discuss the 2010 audit plan
- Conduct review of the internal financial statements, and meet with senior management to discuss year-to-date results and identify any emerging accounting and financial matters
- Update understanding of key processes, risks, and internal controls
- Perform audit procedures on internal controls and selected interim balances
- With respect to the A-133 audit, identify preliminary major programs and hold A-133 planning meeting with key members of program management
- Start A-133 procedures
- Information Technology procedures
- Provide feedback on results on interim procedures, potential management letter comments, and audit plan revisions, if any

# Financial Statement Phase (August – September)

- Perform substantive audit procedures on year-end balances
  - Meet with management to review final audit findings and draft auditors' reports
- Present final drafts of audited financial statements and management letter to the Audit Committee in September 2011
  - Issue final financial statements, Government Auditing Standards report, and management letter
- Final determination of major programs for A-133 Audit

#### Other Reporting Phase

State AUP (enrollment) report

Targeted issue date 12/15

Due 12/31

Single (A-133) Audit

Targeted issue date 1/31

Due 3/31

**DCED Reports** 

Due 120 days after grant end date

# **Current Year Considerations**

# Ongoing and recently completed construction projects

- Main campus
- Northeast Regional Center

#### Foundation capital campaign

# **Developments in Federal Student Financial Aid**

Mandatory use of Direct Lending

#### **GASB** projects

Statement No. 54, Fund Balance Reporting and Governmental Fund Type Definitions

- Effective for June 30, 2010 year-ends
- Scope does not include entities reporting as Business Type Activities such as CCP
- Statement No. 62, Codification of Accounting and Financial Reporting Guidance Contained in Pre-November 30, 1989 FASB and AICPA Pronouncements
  - Effective for periods beginning after December 31, 2011
- Statement No. 61, The Financial Reporting Entity: Omnibus—an amendment of GASB Statements No. 14 and No. 34
  - Effective for periods beginning after June 30, 2012
  - Is not expected to change the treatment of Community College Foundations

# Postemployment Benefit Accounting and Financial Reporting

- Preliminary views document issued June 2010
- Currently in deliberation
- Pension exposure draft planned June 2011, final planned June 2012
- OPEB exposure draft planned June 2012, final planned May 2013

# Audit Plan - Significant Audit Areas

Routine balances and transactions	Significant management estimates and nonroutine items
Cash and cash equivalents (including appropriate collateralization)  Tuition and fee revenue and related accounts and loans receivable  Auxiliary enterprises  Student financial aid  Gifts, grants and contracts and related receivables  State and city appropriations and related payables and receivables  Investments and related return  Capital assets and related depreciation  Accounts payable and expenses  Long-term debt and related accounts  Payroll-related accruals and expenses  Activities of component unit Foundation  Journal entries (consideration of risk of management override)	Fair value of investments in investment companies (e.g., Common Fund)  Postretirement benefit obligations  Discount and allowance for pledges receivable (Foundation capital campaign)  New construction (expenditure of bond proceeds)  Implementation of Direct Lending  Financial statement impact of "yearround" Pell

# Audit Plan – Approach to Fraud Risks

#### Identification of fraud risks:

- Perform risk assessment procedures to identify fraud risks, both at the financial statement level and at the assertion level
- Discuss among the engagement team the susceptibility of the entity to fraud
- Perform fraud inquiries of management, the Audit Committee and others
- Evaluate the College's broad programs/controls that prevent, deter, and detect fraud

## Response to identified fraud risks:

- Evaluate design and implementation of anti-fraud controls
- Test effectiveness of anti-fraud controls
- MAddress revenue recognition and risk of management override of controls
- Perform specific substantive audit procedures (incorporate elements of unpredictability)
- Evaluate audit evidence
- Communicate to management and the Audit Committee
- Fraud risk presumed under professional standards:
- Risk of management override of internal controls (Journal Entries)

# Audit Plan – Definitions of Material Weakness and Significant Deficiency

#### **Material Weakness**

A deficiency, or combination of deficiencies, in internal control over financial reporting, such that there is a <u>reasonable possibility</u> that a material misstatement of the College's annual financial statements will not be prevented or detected on a timely basis.

## **Significant Deficiency**

A deficiency, or combination of deficiencies, in internal control over financial reporting that is less severe than a material weakness, yet important enough to merit attention by those responsible for oversight of the College's financial reporting.

#### **Additional Considerations**

- Evaluation of the severity of a deficiency, individually or in combination, considers both qualitative and quantitative factors
- The severity of a deficiency does not depend on whether a misstatement has actually occurred, but rather on whether there is a reasonable possibility that the College's controls will fail to prevent or detect a material misstatement on a timely basis
- More attention is given to the evaluation of deficiencies with the most potential to be material or important enough to merit the attention by those with oversight responsibility for the College's financial reporting.

# Audit Plan - Other Matters for Discussion

# Other Matters for Discussion With the Audit Committee Include Its Views About:

- The appropriate person (Audit Committee Chair or full committee) for communication of audit matters during the audit
- Allocation of responsibilities between management and the Audit Committee
- College's objectives and strategies and related business risks
- Areas that warrant particular attention during the audit
- The nature and extent of communications expected with the Audit Committee about misappropriations perpetrated by lower-level employees
- Significant communications with regulators
- The importance of the College's internal controls, effectiveness of internal controls, and detection of fraud
- Developments in financial reporting, laws, accounting standards, corporate governance, and other related matters
- Previous communications with the auditor

# KPMG's Audit Committee Institute (ACI) Communicating with Audit Committees Since 1999

#### Resources

- Audit Committee Insights U.S. and International editions (biweekly electronic publications): <a href="https://www.kpmginsights.com">www.kpmginsights.com</a>
- ACI Website: www.auditcommitteeinstitute.com
- ACI mailbox: auditcommittee@kpmg.com
- ACI hotline: 1-877-KPMG-ACI

See attached Highlights from the 7<sup>th</sup> Annual Audit Committee Issues Conference: Preparing the 2011 Agenda.

# Appendix: Highlights from the 7<sup>th</sup> Annual Audit Committee Issues Conference



© 2011 KPMG LLP, a Delaware limited liability partnership and the U.S. member firm of the KPMG network of independent member firms affiliated with KPMG International Cooperative ("KPMG International"), a Swiss entity. All rights reserved. 35163WDC

The KPMG name, logo and "cutting through complexity" are registered trademarks or trademarks of KPMG International.

# **ATTACHMENT B**

2011-12 INTERNAL AUDIT PLAN

## **Draft for Discussion Purposes Only**

## Community College of Philadelphia Audit Plan - July 1, 2011 to June 30, 2012 with Risk Explanations

Functional Areas	Risk	Risk	# of days allocated	% of Total
	Rating	Explanation	anocateu	I Utai
Financial Audits		TT distribution of		
Procurement Cards	M	Untimely submission of		
		supporting documentation,		
	 	lack of appropriate		
		documentation, risk of	5	
		personal purchases.	<u> </u>	
Bursar's Office Cash Balancing,	M	New Bursar, new cashier	12	
Reconciliations	<del></del>	supervisor	122	
Bursar Billing Procedures	M	New billing procedures using	22	
	<u> </u>	payment groups	24	
Contingency Fund and President's	_	Last time audit 2009. Board	5	!
Expenses	L L	requested periodic review.	44	20%
		Sub Total	44	2070
Operational Audits	<u> </u>			
Site Visits, neighborhood ESL and	M	Routine spot check.	_	
GED sites			5	<u> </u>
Financial Aid work study	L_	Periodic review.	15	ļ
Purchasing	M	Spot check over bidding	ļ	
		procedures and document		1
		retention, new management	12	
		over area.	13	1.50/
		Sub Total	33	15%
Construction Projects				
Main Campus Expansion	H	Significant expense, multiple	1.5	1
		contractors involved.	15	
Bonnell, Main, West Renovation	Н	Significant expense, multiple	1.0	
(BMW)		contractors involved.	18	7.50/
		Sub Total	33	15%
Compliance				
Grants:	M	Grants with subcontracts pose		
Trade Adjustment Act		risk that other parties will not		
Path Out of Poverty		be in compliance with		
Freedom Rings		regulations.		İ
Gear Up			44	
Payment Card Industry Compliance	Н	Institutional Advancement will		
Institutional Advancement		collect credit numbers if donor		
		requests, credit card numbers		
		may be on file in Raiser's		
		Edge system.	10	250/
		Sub Total	54	25%_

## **Draft for Discussion Purposes Only**

#### Community College of Philadelphia Audit Plan - July 1, 2011 to June 30, 2012 with Risk Explanations

Follow Up Audits				
Culinary Arts and Hospitality	Н	Prior audit noted a lack of policies/procedures/faculty handbook, controls over food inventory, catering charge backs to departments.	15	
Study Abroad	М	Increased number of trips, prior audit noted a lack of comprehensive procedures.	15	
SEVIS	L	Prior audit noted a lack of supervisory oversight.	1	
Corporate Solutions	M	Prior audit noted lack of an instructor guide, reconciliation procedures over registration and distribution of invoices for 3 <sup>rd</sup> party billing.	13	
	<u> </u>	Sub Total	44	20%
Continuous Risk Assessment	n/a	Time used to research new areas of concern.	5	
Professional Development	n/a	Sub Total	7	5%
Total Days		Sub I viui	220	100%

#### Risk Assessment Criteria:

Volume of Transactions
Regulatory Impact
Duration/Quality of Management
Reputational Impact
Last Time Audited

Audit Plan is prepared so that there is audit coverage throughout the College in any given year. Also input from VP is evaluated and utilized in preparation of Audit Plan.

# MEETING OF THE BUSINESS AFFAIRS COMMITTEE OF THE BOARD OF TRUSTEES

Community College of Philadelphia Wednesday, June 22, 2011 – 9:00 A.M.

Present:

Mr. Matthew Bergheiser, presiding; Mr. Bart Blatstein, Ms. Varsovia Fernandez, Mr. Willie Johnson, Dr. Stephen M. Curtis, Mr. Gary Bixby, Dr. Thomas R. Hawk, Mr. James P. Spiewak, Jill Weitz, Esq., and representing Willis Insurance: Mr. Christopher J. Schwyter, Senior Vice President

#### **AGENDA PUBLIC SESSION**

#### (1) 2011-12 Property and Casualty Insurance Renewal Program (Action Item):

<u>Discussion</u>: The College's insurance program is reviewed annually prior to the July 1 renewal. The 2011-12 renewal process was undertaken on behalf of the College by Willis, the College's insurance broker of record. Willis is one of the largest providers of brokerage services to higher education with a nationally-recognized expertise in higher education risk management issues. Willis is in the fourth year of a five year contract with the College. Willis does not operate on a commission basis, but is retained for a flat fee to market the College's insurance programs. Dr. Hawk noted that this contract structure was employed to avoid a potential conflict of interest in marketing the College's insurance coverages.

In addition to assisting with the development of the annual insurance coverage package, Willis also provides significant assistance to the College with risk management issues including participation in the College's Safety Committee, contract review, claims management, and risk prevention and control services. The contract amount for Willis' 2011-12 insurance services is \$55,000. This is the only remuneration that Willis receives from the College.

Mr. Chris Schwyter, Senior Vice President at Willis, and Mr. Spiewak provided an overview of the process that was used to develop the recommended insurance program for 2011-12. The College maintains property and casualty insurance coverages in the following areas: General Liability. Umbrella (Excess Liability), Workers' Compensation, Property, Educators Legal Liability, Automobile, Student Medical Malpractice, Crime, International Liability, and Cyber Insurance (New).

The only type of new coverage recommended for the 2011-12 fiscal year is cyber insurance. Staff noted that this coverage is relatively new within higher education. However, in light of a growing number of data breaches, many higher education institutions are electing to obtain this coverage. This insurance will cover the cost of notification to affected individuals in the case of a data breach, as well as any required credit monitoring that may be required for individuals whose personal information was breached. More details on the cyber insurance coverage are provided in Attachment A.

The expiring 2010-11 premiums totaled \$849,240. The renewal premiums total \$881,858. The broker fee for Willis is \$55,000. A comparison of 2010-11 and recommended 2011-12 insurance providers and premium costs can be found in <u>Attachment A</u>. <u>Attachment B</u> provides a summary schedule showing coverage information for each of the policies.

Mr. Blatstein asked how the College established the coverage limits for the policies. Staff responded that the College follows patterns that are used by similarly-sized higher education institutions around the country recognizing that because of its urban location, the College has additional risks in some areas that would not be the case in a more isolated suburban or rural college or university. Mr. Schwyter noted that Willis represented Montgomery, Delaware and Allegheny County Community Colleges, and that the College's limits were very comparable to those in place at those institutions. Willis also represents approximately 25 other colleges and universities in Pennsylvania. Ms. Fernandez noted that with respect to the cyber insurance, there was an option for a one million dollar and two million dollars worth of coverage. She asked how the decision to go to the one million dollar coverage was determined. Staff explained that while the College had over 650,000 different individuals contained within the institutional record databases, the files are very segmented. Because of the data file structures, it would be very unlikely for someone breaching institutional data to obtain access to all of the individual records at one time. Working with IT staff, it was determined that the maximum exposure level was in the range of 250,000 individuals.

Mr. Bergheiser noted that there had been an earlier conversation by the Committee on the benefits of having Willis operate on a flat fee basis versus a commission basis. He asked what the comparative financial benefits were to the institution. Mr. Spiewak responded that an analysis had been done. At the low end of the current brokerage commission rates, if the College had purchased its insurance on a brokerage commission basis, the additional cost to the College would had been at least \$80,000. The negotiated flat fee arrangement with Willis was costing the College \$55,000. In return for this fee, the College receives a wide range of services from Willis staff over the course of the fiscal year. Mr. Bergheiser asked Mr. Schwyter if there were possibilities for consortium buying that could potentially reduce the insurance costs. Mr. Schwyter responded that if a coordinated effort was pursued (e.g., through the Pennsylvania Community College Commission), it was possible that group purchase of insurance could result in some savings. This would require the various colleges to agree on a standard approach to buying insurance and a willingness to change carriers in order to achieve the consortium premium cost. To date, there has not been a strong interest among the 14 community colleges in Pennsylvania in pursuing such an approach.

Action: Ms. Fernandez moved and Mr. Johnson seconded the motion that the Committee recommend to the full Board that the 2011-12 insurance program with a total cost, including broker fee, of \$936,858 be approved. The motion passed unanimously.

#### (2) <u>Food Service Contract (Action Item)</u>:

<u>Discussion</u>: As discussed at the May meeting of the Business Affairs Committee, the College is in the third year of its contract with Canteen. The current three year contract expires on August 17, 2011. The current contract has two option years which can be accepted on a one-year-at-a-time basis. At the last meeting of the Business Affairs Committee, Committee members asked staff to not enter into an additional contract year with Canteen until an opportunity had been taken to explore the use of other providers to see if there are competing proposals that could result in an improved product and better financial performance for the College. Following the May meeting, with the help of Mr. Blatstein one potential provider was identified, GuestCounts Hospitality. A full briefing and tour of the College's food service operations were provided to

GuestCounts representatives. After a review of the College's operations, GuestCounts declined to make a proposal at this time.

Staff concluded that the complexities and time issues associated with issuing an RFP, including coordinating potential vendor site visits and staff visits to potential vendor sites, as well as coordinating potential moves with construction activities and acquiring a new Health Department license, would make it difficult to have a successful opening with a new contractor prior to the August 17, 2011 date. Therefore, staff recommended extending the Canteen contract for one year, during which a full RFP process will be undertaken. Granting a one-year extension at this time will allow both the College and Canteen to begin serious marketing efforts immediately, and enable the College to continue on its implementation timeline for the stored value feature of the One-Card. It will also permit the College to pursue a more comprehensive pool of alternative providers in order to maximize the effectiveness of an RFP process. Mr. Blatstein stated that in the context of the very short turnaround time, there did not appear to be a good option other than to extend the contract with the current provider for another year.

The Committee discussed a number of issues. The current street vendors, which are on 17<sup>th</sup> Street as well as Spring Garden Street, are having an adverse impact on the volume of sales that can be achieved by the in-house provider. Dr. Hawk noted that the College has had some success in reducing the number of street vendors at the Main Campus, but that their total elimination would be very unpopular with many students and staff. Mr. Blatstein stated that another option would be to find a way for the College to benefit financially from the vendors' presence by charging them rent for locations on campus. The Committee also discussed the opportunities that might exist to create minority participation in the College's food service account. Mr. Blatstein suggested one approach in the future might be to identify a minority food service provider, and then hire a consultant to work with the food service provider to ensure that quality and service expectations held by the College were met by the provider. He stated that this approach could give an opportunity to help a local minority firm to grow.

Mr. Bergheiser asked about the status of the contract terms. Mr. Spiewak responded that under a longer-term contract extension, Canteen was prepared to make a \$210,000 contribution to the College's Capital Campaign. With the one year extension, the only potential change will be improvement in the vending commission rates over those that had been received in the first three years of the contract.

<u>Action</u>: Mr. Blatstein moved and Mr. Johnson seconded the motion that the Committee recommend to the full Board that the current Canteen contract be extended for one year. The motion passed unanimously.

#### (3) <u>Contract Award, Anthony Biddle Contractors: Site Work and Drilled Caissons,</u> \$596,100 (Action Item):

<u>Discussion</u>: The Main Campus construction project is entering the final phase of construction. This phase includes an expansion of the ground floor of the Bonnell and extensive site work in the exterior area between the Bonnell Building and 17<sup>th</sup> Street. This component of the project was originally bid December 2009 with the lowest bid received having a value of \$756,000. Subsequent to the December 2009 bid process, the timing of this phase of the project schedule was revised in order to reduce the impact of the Bonnell renovations on

ongoing College operations. In addition, the scope of project was modified to simplify some structural elements and to include an enhanced hardscape design. Because of the delay and scope changes, the original bidder withdrew and the contract was rebid. Five bidders participated with two submitting a "No Bid" response.

BIDDER	AMOUNT	
Anthony Biddle	\$596,100	
Mayfield	\$630,500	
The Bedwell Company	\$998,000	
LocLogistics	No bid	
Plus	No Bid	

Anthony Biddle Contractors proposal includes a projected award of an \$114,000 subcontract to a minority owned firm. Mr. Blatstein questioned if this subcontract amount would actually be retained by the minority firm. Mr. Bixby outlined the contract language safeguards and monitoring approaches in place to help ensure the integrity of the contractual commitments to minority firms. The Committee discussed the ongoing efforts that have been pursued by the College to create opportunities for minority and women-owned firms to have increased opportunities for participation in the College's construction projects.

Action: Mr. Johnson moved and Mr. Blatstein seconded the motion that the award of a contract be granted to Anthony Biddle Company in the amount of \$596,100 for site work and drilled caissons in support of the Bonnell Building expansion phase of the BMW project. The motion passed with Ms. Fernandez abstaining.

#### (4) Change Orders for BMW and Pavilion Building Projects (Action Item):

Staff requested approval for the following change orders:

#### A. Revisions to Architectural Components and Layout in "One Stop" Center

APEX Electrical Services, \$72,876 – for rewiring, lighting, building system controls and fire systems

<u>Ernest Bock & Sons, \$106,789 – for general trades work including flooring, office construction, door hardware and ceilings</u>

Discussion: In the final phase of the BMW project design review, several changes were made to the Bonnell Building portion of the Enrollment Services 'one stop' service areas. An 'over-designed' architectural feature involving heavy use of structural steel was eliminated which resulted in budget savings of \$107,000. At the same time, Student Affairs staff requested the relocation of the components of the Enrollment Services functional areas which resulted in changes to several aspects of the space including: service areas, office layouts and changes to the associated structures, mechanical and electrical systems. Mr. Bixby explained that, in the intervening three years since the original BMW program planning had occurred, Student Affairs had decided upon new approaches to improve student services which required these realignments in the designed spaces. These changes will add \$179,665 in new costs for a net impact of \$72,665 of new costs to the BMW project.

Action: Mr. Blatstein moved and Mr. Johnson seconded the motion that the revisions to the architectural components and layout in the "One Stop" Center be approved for a total cost of \$179,665. The breakdown of costs is as follows: APEX Electrical Services, \$72,876 – for rewiring, lighting, building system controls and fire systems; and Ernest Bock & Sons, \$106,789 – for general trades work including flooring, office construction, door hardware and ceilings. The motion passed unanimously.

#### B. <u>Contract Extension for Pavilion Building General Trades Contractor</u>

The Bedwell Company, \$138,757 – for additional staff hours and construction site support during the extended construction period for the Pavilion Building.

<u>Discussion</u>: Based upon the substantial increases in required site work efforts which occurred in the first phases of the Pavilion Building, the Pavilion construction calendar was increased by 211 days. As a result, the General Trades Contractor services were required to be extended to align with the new phasing, project rescheduling and scope increase. The new project schedule added 211 calendar days for achieving substantial completion of the Pavilion Building. This change order was anticipated at the time the project schedule was required to be reset, and will be charged against existing allowance lines in the project budget. It will not impact on the previously-reported costs for the Pavilion Building.

Action: Ms. Fernandez moved and Mr. Johnson seconded the motion that the contract for the General Trades contractor, the Bedwell Company, be extended in the amount of \$138,757 for additional staff hours and construction site support during the extended construction period for achieving substantial completion of the Pavilion Building. The motion passed unanimously.

#### (5) <u>Update on Current Campus Construction Projects (Information Item)</u>:

Mr. Bixby provided an update on the current construction projects. He discussed the following: the completion of the security access and surveillance systems at the Northeast Center; installation of the backup UPS systems needed for the operation of the redundant server facility at NERC; progress on the completion of the West Regional Center expansion expected to open in mid-fall 2011; and initial modifications being made to 440 North 15<sup>th</sup> Street to meet requirements of the College's insurance carrier. He noted that a key event for the Main Campus construction was occurring on Friday, June 24, when the final City inspections for the Pavilion Building's certificate of occupancy would occur. (Note: The College did successfully make it through the final inspection and the certificate of occupancy for the Pavilion Building was issued on June 24, 2011.)

Staff noted that the final landscaping for the Pavilion Building would not be installed until spring 2012. Consistent with the gold-level LEED design for the Pavilion Building, a green landscape approach will be used for the Main Campus. The College's commitment to this landscape effort will emphasize an environmentally-responsible design in an urban setting. Among the features of the design will be a new Campus Tree program and full integration of the landscaping with the College's Public Art Project.

#### (6) <u>Next Meeting Dates</u>

The next regularly scheduled meeting of the Committee will occur on Wednesday, September 21, 2011 at 9:00 A.M.

TRH/lm Attachments BAC\0611MINS.DOCX

# **ATTACHMENT A**

#### COMMUNITY COLLEGE OF PHILADELPHIA OVERVIEW OF 2011-12 INSURANCE PROGRAM RENEWAL

#### **INSURANCE PROGRAM RENEWAL 2011-12**

#### Introduction

The College insurance program is reviewed annually prior to the July 1 renewal. During the renewal strategy meeting held in February, 2011, it was agreed that the best strategy would be for Willis to conduct a full marketing of the College's insurance programs with the exception of property (due to the on-going construction and renovations projects) with the goal of stabilizing premiums while maintaining comprehensive coverage. This strategy was selected due to a slight hardening of the insurance market, particularly the re-insurance market, and an attempt to continue successful partnerships with our incumbent carriers. Willis marketed our portfolio to over 15 different carriers for our lines of coverage.

#### **General Liability**

The College's general liability coverage has been with United Educators for ten years. They are generally acknowledged to have the best GL form available concerning comprehensive coverage in the higher education market. In addition to UE, Willis approached Chartis, Travelers, Hanover and The Pennsylvania School Board Association (PSBA) insurance trust of which CCP is a PSBA member. United Educators offered a renewal premium of \$109,356 which is \$3,858 higher than the expiring rate (3.7%) with no change to the deductibles (\$50,000 each occurrence; \$200,000 annual aggregate). This increase was driven by a combination of a rate increase (1.5%) and increases to the College's enrollments and building square footage. The College was again granted an automatic 4% premium rate credit based upon certain risk management initiatives that were undertaken during the year. Furthermore, the College is entitled to an \$18,909 dividend from United Educators if at least one coverage line (GL or Umbrella) is renewed. United Educators is

organized as a reciprocal risk retention group — owned by its members like CCP; this is the first dividend issued to members in its 24-year history. Chartis offered a quote of \$137,880 with a self-insured retention of \$50,000. PSBA provided a quotation with a deductible of \$25,000 but at a cost of \$384,173. Hanover and Travelers declined to quote due to their inability to offer competitive pricing.

#### Umbrella

The College's umbrella liability coverage (\$25 million for any one loss) has also been with United Educators for ten years. They are generally acknowledged to have the best umbrella/excess form available concerning comprehensive coverage in the higher education market. In addition to UE, Willis approached Chartis, Travelers, Hanover and PSBA. United Educators offered a flat renewal rate of \$78,122 that is \$1,525 above the expiring premium. Most of this increase (\$1,500) was due to the fact that an endorsement was required to extend coverage over a lower primary level of Employer's Liability (see Workers Compensation below). This policy also sits on top of the \$1 million coverage for student medical malpractice insurance. As with the general liability policy, the College was granted a 4 percent premium reduction based upon certain risk management initiatives that were undertaken during the year. Chartis quoted a premium of \$108,909; PSBA quoted \$54,383 but could only provide \$20 million in liability limits and the terms were not as broad as the United Educators' policy. Both Travelers and Hanover declined to quote due to their inability to offer price competitive terms.

#### Workers' Compensation

PMA, the College's incumbent carrier, offered a renewal rate that is 38.4 percent or \$117,341 higher than the expiring premium. Its quote was influenced by three primary factors: a 12 percent increase in the College's experience modification factor, an overall 7 percent increase in PMA's class rate for higher education, and the underwriter granting less credits to the College than in prior years. The College's experience modification factor increased from .950 to 1.036. The College continues to have a low frequency and severity of work-related injuries. Although the loss amounts utilized to calculate the 2011 modification are similar to the amounts used in 2010, the 2010 year included losses for the 2005-06 policy year. Under this policy year there was a large loss that the calculation "capped." This resulted in a reduced loss valuation for that year for the calculation. The 2011 year modification calculation did not utilize the 2005-06 policy year losses in the calculation; that year was replaced with the 2009-10 policy year losses. The 2009-10 policy year had a similar incurred loss amount; however, none of the losses were significant enough to merit a "cap." Therefore more of the loss amount was used in the calculation causing the modification factor to increase.

Willis approached twelve additional carriers with four carriers submitting quotes. Lackawanna Insurance offered the most competitive quote – a guaranteed cost program at \$346,625. This represents a 14% increase over the expiring premium. Its Employers' Liability coverage is only \$500,000, so to cover the gap of \$500,000 to reach our Umbrella policy deductible limit, Willis was able to purchase an endorsement from United Educators in the amount of \$1,500 (noted in the Umbrella section above). The next most competitive option was PSBA which quoted a premium of \$399,292. Sentry offered alternative risk financing plans (a prefunded deductible

and an incurred loss retro option) but neither were cost competitive. The Human Resources Office and the College's Safety Committee continue to review all work-related claims and offer recommendations and training efforts where needed. The College's Safety Committee again received re-certification from the PA Department of Labor; this automatically makes the College eligible for a 5 percent reduction in premium.

#### Property

Chubb Group of Insurance, the incumbent carrier, offered a renewal rate of \$201,758 representing a 13% reduction. The expiring program, which included costs for builders' risk (for Pavilion Building, main campus renovations and Northeast Regional Center expansion) was \$231,605. The College's insured value rose 13% from \$314 million to \$355.5 million. This policy also provides \$7 million of business interruption insurance.

#### Educator Legal Liability

The ELL policy provides management liability protection (\$15 million limit with a \$75,000 retention) for the College's Board of Trustees and the Foundation's Board of Trustees, employment practices liability, employed lawyers liability and professional liability for faculty and staff. Chartis, the incumbent carrier, provided a quote of \$78,852 that is 9.4 percent or \$8,224 lower than expiring. Willis approached several alternative carriers including United Educators, Hiscox, and One Beacon. Hiscox quoted a premium of \$72,211. Hiscox offered similar coverage terms as Chartis, however, they do not possess the level of higher education experience of Chartis nor do they have an established higher education practice. One Beacon quoted similar coverage at a premium of \$76,410, however, like Hiscox, they do not have extensive experience working with the higher education market. United Educators was not price competitive, quoting a rate of \$140,104 with a \$100,000 retention.

#### Automobile

The incumbent carrier, PMA, offered a renewal rate of \$18,816. Philadelphia Insurance Company quoted a rate of \$16,508 and Chubb quoted a rate of \$17,415. This policy covers employees driving College owned, rented or hired vehicles as well as providing collision and comprehensive coverages for the College's Facilities' trucks, one sedan and the mailroom van.

#### **Student Medical Malpractice**

CNA offered a quote of \$8,521 that is \$866 lower than expiring. The College again received rate reductions for being a long-term client (3+ years) and for having no claims during the most recent three-year period. The number of students participating in clinical settings affects the cost of this insurance.

#### Crime

Chartis, the incumbent carrier, offered a renewal rate of \$14,695 that is essentially a flat renewal (\$103 above expiring). This policy provides the College with protection against 1<sup>st</sup> party (employee) theft and 3<sup>rd</sup> party theft and fraud for a limit of \$4 million. Hiscox also quoted on this line at a premium rate of \$16,582.

#### **International Liability**

During the fiscal year 2009-10 marketing of this policy, the decision was made to purchase a threeyear policy with ACE. This policy, which also includes kidnap and extortion coverage, will not expire until July 1, 2012. The annual cost for this insurance is \$3,133 which was prepaid in 2009 to take advantage of a 15% credit.

#### **Security and Privacy (Cyber Insurance)**

Willis had previously recommended that a Security and Privacy Policy be considered by the College and this coverage line has been discussed in prior committee meetings. This insurance would offer protection to the College if there were data security breaches and compromises of student and/or employee data. The carrier would provide forensic and legal assistance from a panel of experts to help determine the extent of the breach and the steps required to comply with applicable laws, include the following: notification to persons who must be notified under applicable law; offer 12 months of 3-bureau credit monitoring to affected individuals; identify theftrelated fraud resolution services for individuals enrolled in credit monitoring who become victims of identity theft; and extend coverage for theft, loss or unauthorized disclosure of information held by business associates as defined by HIPPA. First party benefits include protection for data recovery and business interruption, extortion threats and regulatory defense and penalties. The policy would also protect the College against a 3<sup>rd</sup> party legal action for damages arising from the alleged breach (including defense costs). The most competitive quote was received from Beazley who offered 1st party endorsed policies at quotes of \$24,288 and \$38,861 for policy limits of \$1 million and \$2 million, respectively. The \$1 million policy would cover up to 250,000 notified individuals and the \$2 million policy would cover up to 500,000 notified individuals. Ouotes were also obtained from Chartis, ACE, Hiscox and CNA.

#### **Broker Fee**

The annual fee for 2011-12 is \$55,000, the same as expiring per the terms of our contract with Willis.

#### Recommendation

College staff, after carefully considering the available options internally and with its broker representatives, recommends that the College procure insurance as detailed below.

Coverage	Carrier	Renewal <u>Premium</u>	Expiring <u>Premium</u>
General Liability (\$1M)	United Educators	\$109,356	\$105,498
Umbrella (\$25M)	United Educators	78,122 (1)	76,597
Workers' Compensation	Lackawanna	346,625	305,324
Property	Chubb	201,758	231,605 (2)
Educators Legal Liability (\$15M)	Chartis	78,852	87,076
Automobile	Phila. Insurance Co.	16,508	16,028
Student Medical Professional			
Liability (\$1M)	CNA	8,521	9,387
Crime (\$4M)	Chartis	14,695	14,592
International Liability	ACE	3,133	3,133
Security & Privacy (\$1M)	Beazley	24,288	not applicable
TOTAL INSURANCE PREMIUMS		\$881,858	\$849,240
Broker Fee	Willis	\$ 55,000	\$ 55,000

- (1) Includes \$1,500 for the drop down endorsement to extend coverage over the lower (\$500,000) coverage of Employer's Liability on the Workers' Compensation policy.
- (2) Expiring premium included builders' risk coverage for the Pavilion, Northeast Regional Center and Main Campus construction projects.

# **ATTACHMENT B**

INSURANCE PROPOSAL
JULY 1, 2011 TO JUNE 30, 2012

PREPARED BY WILLIS


# INSURANCE PROPOSAL

PREPARED FOR

# COMMUNITY COLLEGE OF PHILADELPHIA

PRESENTED BY WILLIS OF PENNSYLVANIA, INC.

PRESENTED ON DATE: June 13th, 2011



# **Financial Summary**

# **Exposure Summary**

Exposure	2010-2011 Expiring	2011-2012 Renewal	% Change
Property Values	\$360,949,512	\$355,530,686	-2%
Number of Automobiles	5	6	20%
General Liability Exposures (Student FTEs)	13,275	13,550	2%
Workers Compensation (Payroll)	\$75,000,000	\$77,200,000	3%
Educators Legal (Full Time Employees)	881	906	3%

# Average Rate Summary (Incumbent Carriers)

Exposure	2010-2011 Expiring	2011-2012 Renewal	% Change
Property (per \$100 of values)	.0641	.0615	-4%
Automobile/Motor Units	3,206	3,136	2%
Workers Compensation Payroll (per 100 of payroll)	0.407	.547	34%
General Liability (per Student FTE)	7.12	8.07	2%
Educators Legal (per FTE)	98.84	92.96	-6%

Experience Modification	.950	1.063	12%

# **Property Coverage Comparison**

Property and Boiler & Machinery	Chubb Expiring 2010 to 2011	Chubb Renewal 2011 to 2012
Limits		
Blanket Limit (Property Damage  - Real & Personal Property)	\$301,000,000	\$348,000,000
Property Damage - Freedom Ring (17 <sup>th</sup> & Spring Garden)	Included under blanket limit	Included under Fine Arts Blanket Limit_ \$1,000,000
Blanket Business Interruption	\$7,000,000	\$7,000,000
Extra Expense – The company will pay the greater of the sub- limit or 15% of the reported annual Business Interruption values	Included with business interruption	Included with business interruption
Earth Movement (Annual Aggregate, for all coverages provided)	\$100,000,000	\$100,000,000
Flood (Annual Aggregate, for all coverages provided)	\$50,000,000	\$50,000,000
Photographic Equipment	\$65,660	\$65,660
Machinery Breakdown	Included	Included
430 – 440 N. 15 <sup>th</sup> Street Building	\$4,500,000 Bldg Vacancy Clause Applies	\$4,500,000 Building \$100,000 Contents Vacancy Clause Applies
Extensions of Coverage Sub-Limits		
Fire Fighting Materials and Expenses	Included in \$1,000,000 blanket limit	Included in \$1,000,000 blanket limit
Professional Fees	\$25,000	\$25,000
Expediting Expenses	Included in BI/EE limit	Included in BI/EE limit
Trees, Shrubs, Plants and Lawn limit	\$100,000	\$100,000
Pavements and Roadways  Land and Water Clean Up Expense  (Annual Aggregate, for all coverages provided)	\$250,000 \$50,000	\$250,000 \$50,000
Installation Floater	\$50,000 any job site	\$50,000 any job site
	\$50,000 in transit	\$50,000 in transit
Newly Acquired Property	\$2,500,000 180 Days	\$2,500,000 180 Days
Unnamed Locations Coverage	Included \$1,000,000 blanket limit	Included \$1,000,000 blanket limit

Property and Boiler & Machinery	Chubb Expiring 2010 to 2011	Chubb Renewal 2011 to 2012
Unnamed Locations World-Wide	N/A	N/A
Fine Arts	\$1,000,000	\$1,000,000
Accounts Receivable	\$1,000,000	\$1,000,000
Brands and Labels	Included in	Included in
	personal property	personal property
Valuable Papers and Records	\$1,000,000	\$1,000,000
Electronic Data Processing, Data and Media	\$9,278,000	\$9,528,000
Demolition and Increased Cost of Construction	\$5,000,000 \$10,000,000	\$5,000,000 \$10,000,000
Errors and Omissions	\$1,000,000	\$1,000,000
Transit Coverage	\$1,000,000	\$1,000,000
Non-Certified Act of Terrorism Coverage	N/A	N/A
Tenants Legal Liability and	Included in \$1,000,000	Included in \$1,000,000
Expenses	blanket limit	blanket limit
Soft Cots	N/A On per project basis	N/A On per project basis
Research and Development	Included in \$1,000,000 blanket limit	Included in \$1,000,000 blanket limit
Research Animals	N/A Can be added by endorsement if needed	N/A Can be added by endorsement if needed
Personal Property of Students and Teachers not to exceed a limit of \$10,000 Per Student or Teacher (Annual Aggregate, for all coverages provided)	Included in \$1,000,000 blanket limit	Included in \$1,000,000 blanket limit
Business Interruption – Extensions of Coverage Sub-Limits		
Days of Ordinary Payroll	90 Days	90 Days
Days of Civil Authority	30 Days	30 Days
Off-Premises Service Interruption	\$2,500,000	\$2,500,000
Contingent Business Interruption	\$250,000	\$250,000
Ingress/Egress	\$500,000	\$500,000
Extended Period of Indemnity	Unlimited	Unlimited
Protection and Preservation of	Included in Loss	Included in Loss
Property	Prevention Expense of \$15,000	Prevention Expense of \$15,000

Property and Boiler & Machinery	Chubb Expiring 2010 to 2011	Chubb Renewal 2011 to 2012
Protection and Preservation of	Included in Loss	Included in Loss
Property	Prevention Expense of	Prevention Expense of
	\$15,000	\$15,000
Deductibles:		
Earth Movement (per occurrence for each location for all coverages provided)	\$100,000	\$100,000
Flood (per occurrence for each location for all coverages provided)	\$100,000	\$100,000
Named Strom	N/A	N/A
Off-Premises Service Interruption	24 Hours	24 Hours
Qualifying Period	Locations	Locations
	1/1, 1/2, 1/3, 4/1	1/1, 1/2, 1/3, 4/1
Electronic Data Processing	24 Hours	24 Hours
Equipment, Data and Media		
Photographic Equipment	\$500	\$500
Extra Expense	\$0	
All Other Losses	\$25,000	\$25,000
430-440 N. 15 <sup>th</sup> Street Building	N/A	\$50,000
"Green" Property Endorsement	added automatically	added automatically
	on 7/26/08	on 7/26/08
Premium	\$231,605	\$201,758
Boiler and Machinery Coverage Part	Included	Included
Certified Act of Terrorism	included	Included
Non-Certified Act of Terrorism	N/A	N/A
Engineering Fee	Included	Included
Payment Terms	Quarterly	Quarterly

\*Option – With respect to the 430-440 N.  $15^{\rm th}$  Street Building - \$100,000 deductible in lieu of the \$50,000 deductible would result in \$2,000 savings

# **General Liability Coverage Comparison**

An important note — UE is offering a dividend to their renewing members this year, for the first time. CCP will be eligible for \$18,909.41 if you renew at least one line of coverage with UE.

General Liability	United Ed Expiring 2010 to 2011	United Ed Renewal 2011 to 2012	
Limits of Liability			
General Aggregate	\$3,000,000	\$3.000.000	
Each Occurrence	\$1,000,000	\$3,000,000	
Fire Damage Legal Liability	\$1,000,000	\$1,000,000	
Medical Expenses Per Person	\$5,000	\$1,000,000 \$5,000	
Deductible			
Each Occurrence	\$50,000	\$50,000	
Annual Aggregate	\$200,000	\$200,000	
Coverages	:		
Defense Costs are in addition to the Limits of Liability	Yes	Yes	
Premises/Operations	Yes	Yes	
Products/Completed Operations	Yes	Yes	
Independent Contractors	Yes	Yes	
Blanket Contractual Liability	Yes	Yes	
Personal & Advertising Injury	Yes	Yes	
Personal Injury - Non-employment sexual	Yes	Yes	
harassment coverage			
Premises Medical Payments	Yes	Yes	
Liquor Liability	Yes	Yes	
Premises Non-Owned Automobile Liability	Yes	Yes	
Mobile Equipment	Yes	Yes	
Broad Form Property Damage	Yes	Yes	
Watercraft (no submersible) up to 50 feet and rowing shells regardless of length	Yes	Yes	
Additional Coverages/Extensions			
Amendment of Pollution Exclusion – smoke from hostile fire, pollution from HVAC, application of pesticide & herbicides	Yes	Yes	
Sudden and Accidental Above Ground Pollution (including bodily injury in laboratories)	Yes	Yes	
Additional Insured – (blanket wording – anyone whom you are required by written contract to	Yes	Yes	

General Liability	United Ed Expiring 2010 to 2011	United Ed Renewal 2011 to 2012
include as additional insured)		
Allied Health Services provided at student	Yes	Yes
infirmaries are included if the services are		
provided by an employee of the educational		
institution who is a registered nurse, licensed		
practical nurse, licensed or certified athletic		
trainer, nurse practitioner or other allied health personnel		
Joint Venture Coverage	Yes	Yes
Punitive Damages included where insurable by law	Yes	Yes
"Temporary" Employees are included as	Yes	Yes
Insureds		
Uncompensated volunteers are included as	Yes	Yes
Insureds at the discretion of the Institution		
Mental Anguish is included as Bodily Injury	Yes	Yes
Corporal Punishment, sexual assault /	Yes	Yes
molestation coverage (perpetrator excluded)		
Athletic Events (including liability for participants)	Yes	Yes
Worldwide Territory, including incidental foreign Hired / non-owned automobile coverage	Yes	Yes
Foreign Terrorism / Foreign Hostilities	Yes	Yes
Exception		
Broadened Knowledge of Occurrence	Yes	Yes
90days Notice of Cancellation	Yes	Yes
Premium	\$105,498	\$109,356
Paid-In Surplus	\$0	\$0
<b>Total Policy Cost</b>	\$105,948	\$109,356
Payment Terms	Up Front	Up Front

# **Automobile Coverage Comparison**

Business Automobile	PMA Expiring 2010 to 2011	PMA Renewal 2011 to 2012	Philadelphia Ins. Co. Renewal 2011-2012	Chubb. Renewal 2011-2012
Limits of Liability				
Combined Single Limit (BI & PD per Accident) – Symbol 1	\$1,000,000	\$1,000,000	\$1,000,000	\$1,000,000

Business Automobile	PMA Expiring 2010 to 2011	PMA Renewal 2011 to 2012	Philadelphia Ins. Co. Renewal 2011-2012	Chubb. Renewal 2011-2012
Personal Injury Protection – Symbol 5	Statutory	Statutory	Statutory	Statutory
Added Personal Injury Protection – Symbol 5	Maximum	Maximum	Maximum	Maximum
Medical Expenses (per person) – Symbol 2	\$5,000	\$5,000	\$5,000	\$5,000
Uninsured Motorist – Symbol 6	\$1,000,000	\$1,000,000	\$1,000,000	\$1,000,000
Underinsured Motorist - Symbol 6	\$1,000,000	\$1,000,000	\$1,000,000	\$1,000,000
Garage Keepers Legal Liability	\$1,000,000 \$50,000 Vehicle Maximum	\$1,000,000 \$50,000 Vehicle Maximum	\$50,000	\$50,000
Physical Damage				
Comprehensive Deductible – Symbols 2, 8	\$500	\$500	\$500	\$1,000
Collision Deductible - Symbol 2, 8	\$500	\$500	\$1,000	\$1,000
Hired/Borrowed Car Physical Damage	\$50,000	\$50,000	ACV or repair or replacement of the vehicle, whichever is less	ACV or repair or replacement of the vehicle, whichever is less
Garage Keepers Legal Liability Comprehensive Deductible	\$250 each accident \$1,000 aggregate	\$250 each accident \$1,000 aggregate	\$500 each accident \$2,500 aggregate	\$500 each accident \$2,500 aggregate
Garage Keepers Legal Liability Collision Deductible	\$500	\$500	\$500	\$500
Additional Coverages/Extensions				
Rental Reimbursement Coverage (up to \$75 a day for up to 45 days, max \$1,500)	Yes	Yes	\$100 per day/30 days	\$30 per day/30 days
Additional and Combination First Party Benefits – \$277,500	Yes	Yes	Yes	Yes
Hired Autos Specified as covered autos you owned – CA9916	Yes	Yes	Yes	Yes
Broadened Pollution Liability Coverage	Yes	Yes	No	Yes
Drive Other Car Coverage –	Yes	Yes	Yes	Yes

Business Automobile	PMA Expiring 2010 to 2011	PMA Renewal 2011 to 2012	Philadelphia Ins. Co. Renewal 2011-2012	Chubb. Renewal 2011-2012
Broadened Coverage for Named Individuals (for all employees furnished a company vehicle and residents of their household) — Per List				
Employees as Insureds (include employee rentals in their name on company business)	Yes	Yes	Yes	Yes
Fellow Employee Exclusion Deleted for managers and above	Yes	Yes	Yes	Yes
Towing and Labor (\$50 per disablement) – Symbol 3	Yes	Yes	\$100 per disablement	Yes
Blanket Additional Insured Lessor	Yes	Yes	Yes	Yes
Unintentional Errors & Omissions	Yes	Yes	Yes	Yes
Broad Named Insured Wording	Yes	Yes	Yes	Yes
Broadened Notice of Occurrence	Yes	Yes	Yes	Yes
Broadened Knowledge of Occur.	Yes	Yes	Yes	Yes
60 Days Notice of Cancellation	Yes	Yes	Yes	Yes
Transfer Rights of Recovery Endorsement	Yes	Yes	Yes	Yes
Number of Power Units	5	6	6	6
Premium	\$16,028	\$18,816	\$16,508	\$17,415
Commission	0%	0%	0%	0%
Payment Terms	25% Down and	25% Down and	25% Down and	25% Down and
	9 Equal	9 Equal	9 Equal	9 Equal
	Installment	Installment	Installment	Installment

## **Workers Compensation Coverage Comparison**

Workers' Compensation	PMA Expiring 2010 to 2011	PMA Renewal 2011 to 2012	Lackawanna Renewal 2011 to 2012
Limits of Liability			
Workers' Compensation	Statutory	Statutory	Statutory
Employer's Liability Each Accident	\$1,000,000	\$1,000,000	\$500,000
Employer's Liability Disease Aggregate	\$1,000,000	\$1,000,000	\$500,000
Employer's Liability Disease Each Employee	\$1,000,000	\$1,000,000	\$500,000
Coverages/Extensions			
Other State Insurance (applies in all states except Monopolistic States)	Yes	Yes	Only PA
Voluntary Compensation	Yes	Yes	Yes
Stop Gap Coverage	Yes	Yes	No
60 Days Notice of Cancellation / 10 for Nonpayment	Yes	Yes	Yes
PA Modification Factor	0.950	1.063	1.063
Payroll	\$75,000,000	\$77,500,000	\$77,500,000
Premium Information	Subject to Audit	Subject to Audit	Subject to Audit
Plan Type	Retention Plan	Guaranteed Cost	Guaranteed Cost
Retention Factor	.500	N/A	N/A
Minimum Factor	Retention x Tax Multiplier	N/A	N/A
Maximum	Discounted Premium	N/A	N/A
Loss Conversion Factor	1.100	N/A	N/A
Tax Multiplier	1.0350	N/A	N/A
Loss Ratio to Produce: Minimum	.0	N/A	N/A
Loss Ratio to Produce: Maximum	42.3	N/A	N/A
Total Pay-in Estimated Premium	\$305,324	\$422,665	\$346,625
Payment Terms	25% deposit and 9 equal installments	25% deposit and 9 equal installments	10 equal installments

# **Excess Liability Coverage Comparison**

Excess Liability	United Ed Expiring 2010 to 2011	United Ed Renewal 2011 to 2012
Limits of Insurance		
Each Occurrence	\$25,000,000	\$25,000,000
Annual Aggregate Limit for:  (i) Product Liability  (ii) Completed Operations Liability  (iii) Employee Occupational Disease Liability	\$25,000,000	\$25,000,000
Sexual Molestation	\$25,000,000	\$25,000,000
Underlying Limit Retention	\$1,000,000	\$1,000,000
Inception Date	July 1, 2000	July 1, 2000
Maintenance Deductible	\$10,000 per drop down coverage	\$10,000 per drop down coverage
<ul> <li>Underlying Insurance Aggregate Exhaustion:</li> <li>Employers Liability</li> <li>Professional Liability (student blanket)</li> <li>General Liability</li> <li>Foreign Liability</li> </ul>	Yes	Yes
Coverage/Extensions		
"Pay on Behalf of"  Defense Costs are inside the Limits of Liability	Yes	Yes
Worldwide Territory	Yes	Yes
Pollution – follow Form to Primary Policies	Yes	Yes
Athletic Event Liability – Including Injury to Participants	Yes	Yes
Professional Liability of Employees in the student health services	Yes	Yes
Security Forces Liability	Yes	Yes
Sudden and Accidental above ground pollution (including bodily injury in laboratories)	Yes	Yes
Liquor Liability – Host & Licensed Sales	Yes	Yes
Watercraft (non-submersible) under 26 feet and rowing shells	Yes	Yes
Corporal Punishment, sexual assault / molestation (perpetrator excluded)	Yes	Yes
Punitive Damages included where insurable	Yes	Yes
90 Days Notice Cancellation	Yes	Yes_
Premium	\$76,597	\$76,622
Paid-In Surplus	\$0	\$0

	United Ed Expiring	United Ed Renewal
Excess Liability	2010 to 2011	2011 to 2012
Total Policy Cost	\$76,597	\$76,622
Payment Terms	Up Front	Up Front

<sup>\*</sup> Will need to add an additional excess premium to sit over the Lackawanna \$500,000 Employers Liability- \$1,000 or \$1,500 depending on the endorsement option

# **Educators Legal Liability Coverage Comparison**

Educators Legal Liability	Chartis 2010 to 2011	Chartis 2011 to 2012	Hiscox 2011 to 2012
Limits of Liability			
D&O and Not-for-Profit Organization	\$15,000,000	\$15,000,000	\$15,000,000
Crisis Management Fund for D&O	\$50,000	\$50,000	\$50,000
Employment Practices	\$15,000,000	\$15,000,000	\$15,000,000
Employed Lawyers	\$5,000,000	\$5,000,000	\$5,000,000
Policy Aggregate (Shared limit of Liability between D&O, EPL & Employed Lawyers)	\$15,000,000	\$15,000,000	\$15,000,000
Side A Excess Limit	N/A	\$500,000	Not Included
Self Insured Retention (per claim) (including defense cost)	•		***************************************
Non-Indemnifiable directors, trustees & officers	\$0	\$0	\$0
Crisis Management Event	\$0	\$0	\$0
Non-employment Discrimination claims (EPL coverage section)	\$75,000	\$75,000	\$75,000
Employed Lawyers coverage section	\$10,000	\$10,000	\$10,000
All other claims	\$75,000	\$75,000	\$75,000
Continuity Date : D&O and EPL	07/01/1998	07/01/1998	TBD
Continuity Date : Employed Lawyers	07/01/2007	07/01/2007	TBD
Defense Counsel Provisions	Chartis Counsel	Chartis Counsel	Approved Counsel
Duty to Defend	Optional Duty to Defend	Optional Duty to Defend	No Duty to Defend
Covernace/Extensions			
Coverages/Extensions  Defense Costs are included within	Yes	Yes	Yes
the limit of liability Directors & Officers Liability, Educational Errors & Omissions and Employment Practices Liability	Yes	Yes	Yes
Punitive Damages where	Yes - Included in	Yes – Included in Policy	Yes – Included

Educators Legal Liability	Chartis 2010 to 2011	Chartis 2011 to 2012	Hiscox 2011 to 2012
insurable	Policy Limit	Limit	in Policy Limit
by law			
60 days Post Policy Reporting	Yes	Yes	Yes
Allowance			
30 days Notice of Cancellation	Yes	Yes	Yes
Notable Exclusions			
Illegal or unjust profit	Yes	Yes	Yes
ERISA Liability	Yes	Yes	Ye <u>s</u>
Insured vs. Insured	Yes	Yes – carve out for ☐ Former Executives (3years) ☐ Whistleblower	Yes
Professional Services (other than education or teaching and employed attorneys)	Yes	Yes	Yes
Bodily Injury, death, Mental Injury or Emotional Distress (Exception to Mental Injury of Emotional Distress arising from Wrongful Employment practices)	Yes	Yes	Yes
Property Damage or Destruction	Yes	Yes	Yes
Assault or Battery	Yes	Yes	Yes
Contractual Exclusion – carve out:  Iliability that would have existed in the absence of a contract tenure and peer review Defense Cost Educational Services	Yes	Yes	Yes
Collective Bargaining	Yes	Yes	Yes
Outside Directorship (excepting those not-for-profit organizations)	Yes	Yes	Yes
Fair Labor Standards Acts or similar law (except for the Equal Pay Act, or any retaliation for exercising any rights or duties under any such laws)	Yes	Yes	Yes
Final Adjudication for all conduct	Yes	Yes	Yes

Educators Legal Liability	Chartis 2010 to 2011	Chartis 2011 to 2012	Hiscox 2011 to 2012
Exclusions			
Severability for all conduct Exclusions	Yes	Yes	Yes
Miscellaneous Endorsements			
Severability of the Application	Yes – full	Yes – full severability of	
	severability of	insureds / Top 3 CCP	
	insureds / Top 3	positions imputed to the	
	CCP positions	Institution	
	imputed to the		
	Institution		
Non-Rescindable	Yes	Yes	
Order of Payments	Yes	Yes	Yes
Settlement Opportunity End.	70% carrier /	80% carrier / 20%	80% carrier /
D&O	30% insured	insured	20% insured
and EPL			
Payment Plan	Up Front	Up Front	Up Front
Premium	\$103,048	\$93,316	\$72,211
Commission	15.5%	15.5%	0%
Net Premium	\$87,076	\$78,852	\$72,211

**Crime Coverage Comparison** 

Crime Coverage	Chartis Expiring 2010 to 2011	Chartis Renewal 2011 to 2012	Hiscox Renewal 2011 to 2012
Limits of Liability (per			
occurrence)		+4 000 000	44.000.000
Employee Theft	\$4,000,000	\$4,000,000	\$4,000,000
Forgery or Alteration	\$4,000,000	\$4,000,000	\$4,000,000
Inside The Premises – Theft of Money and Securities	\$4,000,000	\$4,000,000	\$4,000,000
Inside The Premises – Robbery or Safe Burglary of Other Property	\$4,000,000	\$4,000,000	\$4,000,000
Outside The Premises	\$4,000,000	\$4,000,000	\$4,000,000
Computer Fraud	\$4,000,000	\$4,000,000	\$4,000,000
Money Orders and Counterfeit	\$4,000,000	\$4,000,000	
Paper Currency	±4.000.000	#4.000.000	\$4,000,000
Funds Transfer Fraud	\$4,000,000	\$4,000,000	\$4,000,000
Credit, Debit or Charge Card Forgery	\$4,000,000	\$4,000,000	\$4,000,000
Client's Property		\$1,000,000	\$1,000,000
Deductibles (per occurrence)	·		
Each Loss	\$40,000	\$40,000	\$25,000
Coverages/Extensions			
Employee Benefit Plan included as Insured/ERISA Compliance (Omnibus wording)	Yes	Yes	Yes -\$500,000
Automatic Coverage for Newly Acquired Entities(up to 30 days)	Yes	Yes	
Definition of Employee: any natural person while in your services whom you compensate, whom you have direct control while performing services for you.	Yes	Yes	
Ex-Employee Coverage for 45 days	Yes	Yes	Yes – 30 days
Loss will be covered up to one year after policy termination	Yes	Yes	Yes
60 days Notice of Cancellation	Yes	Yes	Yes
Premium	\$17,268	\$17,390	\$16,682
Commission	15.5%	15.5%	0%
Net Premium	\$14,591	\$14,695	\$16,682
Payment Terms	Up Front	Up Front	Up Front

Optional Quote:

- Hiscox \$5,000,000 Limit / \$25,000 deductible \$20,436
   One Beacon \$4,000,000/ \$25,000 deductible 20,773

# Student Blanket Prof. Liability Coverage Comparison

Student Blanket Professional Liability	CNA Expiring 2010 to 2011	CN A Renewal 2011 to 2012
Limits of Liability		
Each Loss	\$1,000,000	\$1,000,000
Each Policy Period	\$5,000,000	\$5,000,000
Deductible	Nil	Nil
Coverages/Extensions		
Coverage for Actual or Alleged Medical Incidents	Yes	Yes
Faculty included as an Additional Insured while instructing / supervising students	Yes	Yes
Entity / Educational Organization as an Additional Insured	Yes	Yes
Defense Cost	Outside the limits of Liability	Outside the limits of Liability
Personal Injury Protection	Covered claims arising from charges of privacy violation, slander, libel, assault and battery and other alleged personal injuries.	Covered claims arising from charges of privacy violation, slander, libel, assault and battery and other alleged personal injuries.
School Grievance / Disciplinary Hearing	Up to \$1,000 per proceeding Up to \$10,000 aggregate	Up to \$1,000 per proceeding Up to \$10,000 aggregate
Damage to Property of Others	Up to \$250 per incident Up to \$10,000 aggregate	Up to \$250 per incident Up to \$10,000 aggregate
Assault Coverage	Covered Medical Expense or reimburses for damages to your property up to \$25,000 aggregate, up to \$1,000 per incident	Covered Medical Expense or reimburses for damages to your property up to \$25,000 aggregate, up to \$1,000 per incident
Medical Payments	Up to \$100,000 aggregate Up to \$2,000 per person	Up to \$100,000 aggregate Up to \$2,000 per person
First Aid Expenses	Up to \$25,000 aggregate	Up to \$25,000 aggregate

Student Blanket Professional Liability	CNA Expiring 2010 to 2011	CN A Renewal 2011 to 2012
	Up to \$500 per incident	Up to \$500 per incident
Defendant Expense Benefit	Up to \$10,000 aggregate for lost wages and covered expenses	Up to \$10,000 aggregate for lost wages and covered expenses
Deposition Representation	Up to \$5,000 aggregate Up to \$1,000 per deposition for attorney's fees	Up to \$5,000 aggregate Up to \$1,000 per deposition for attorney's fees
Premium	\$9,387	\$8,521
Payment Terms	Prepaid	Prepaid

# **Security & Privacy Liability**

Security & Privacy	Beazley Option 1 2011 to 2012	Beazley Option 2 2011 to 2012
Policy Form	Breach Response Form	Breach Response Form
Policy Type	Claims Made & Reported	Claims Made & Reported
Policy Limits - Policy Aggregate	\$1,000,000	\$2,000,000
Privacy and Security Liability	\$1,000,000	\$1,000,000
1 <sup>st</sup> Party Business Interruption	<b>1B</b> Only - \$1,000,000	<b>2B</b> Only - \$2,000,000
1 <sup>st</sup> Party Data Recovery	1B Only – Included In BI above	2B Only – Included In BI above
1 <sup>st</sup> Party Business Interruption Aggregate Sublimits:		
<ul> <li>Hourly Sublimit</li> <li>Forensic Expense         <ul> <li>Limit</li> <li>Dependent Business</li> <li>Interruption</li> </ul> </li> </ul>	\$100,000 \$100,000 \$100,000	\$100,000 \$100,000 \$100,000
Cyber Extortion	\$1,000,000	\$2,000,000
Sublimit – notification/ Breach Response Serves	250,000 notified individuals	500,000 notified individuals
Sublimit – Identity	10,000 Fraud Resolution	10,000 Fraud Resolution

Security & Privacy	Beazley Option 1 2011 to 2012	Beazley Option 2 2011 to 2012
Restoration / credit monitoring	cases in the aggregate	cases in the aggregate
Sublimit- Notification Expenses	\$250,000 legal & forensic expenses - Aggregate for all incidents: \$100,000 for foreign notification expenses	\$250,000 legal & forensic expenses \$100,000 for foreign notification expenses
Sublimit – Regulatory Defense & Penalties	\$1,000,000	\$1,000,000
Sublimit- Crisis Fund	\$50,000	\$50,000
Sublimit – Website Media	N/A	N/A
Retentions	<ul> <li>\$25,000 Each Claim         (Security &amp; Privacy         Liability )</li> <li>\$10,000 (Privacy Breach         Response Services)</li> <li>Credit Monitoring –         Breaches involving an         obligation to notify         fewer than 100         individuals</li> <li>\$2,500 – Crisis         Management &amp; Public         Relations</li> <li>Extortion Threat:         1A: \$25,000         1B: \$25,000</li> <li>Security Breach (1st         Party Data Protection)         1B: \$25,000</li> <li>Security Breach         (Business Interruption)         1B – Income Loss:         \$25,000</li> <li>Business Interruption         Waiting Period:</li></ul>	<ul> <li>\$50,000 Each Claim         (Security &amp; Privacy         Liability )</li> <li>\$10,000 (Privacy Breach         Response Services)</li> <li>Credit Monitoring —         Breaches involving an         obligation to notify         fewer than 100         individuals</li> <li>\$2,500 — Crisis         Management &amp; Public         Relations</li> <li>Extortion Threat:         1A: \$50,000         1B: \$50,000</li> <li>Security Breach (1st         Party Data Protection)         1B: \$50,000</li> <li>Security Breach         (Business Interruption)         1B — Income Loss:         \$50,000</li> <li>Business Interruption         Waiting Period:</li></ul>
Potroactive Date	O 10/v 1 2011	1uly 1 2011
Premium	July 1, 2011  1A. \$20,645  1B \$24,288 (including 1 <sup>st</sup> Party Coverages)	July 1, 2011  2A \$33,032  2B \$38,861 (including 1 <sup>st</sup> Party Coverages)
Commission	22.5%	22.5%

Security & Privacy	Beazley Option 1 2011 to 2012	Beazley Option 2 2011 to 2012
Admitted	Admitted	Admitted
Exclusions  Detropolities Date	Policy Incention	Policy Inception
Retroactive Date Fraud	Policy Inception  Will defend but if guilty upon final adjudication — Insured must reimburse Beazley for the Claims Expense	Will defend but if guilty upon final adjudication — Insured must reimburse Beazley for the Claims Expense
Unprotected Portable Computers and Media	Can be removed with confirmation that data is stored on portable computers and media is maintained in an encrypted format	Can be removed with confirmation that data is stored on portable computers and media is maintained in an encrypted format
Breach of Contract	Carve back for:  Theft or loss of personally indentifiable non- public information or 3rd party corporate data  Under Media — misappropriation of ideas under an implied contract  liability that would exists absence of a contract	Carve back for:  Theft or loss of personally indentifiable non- public information or 3 <sup>rd</sup> party corporate data  Under Media — misappropriation of ideas under an implied contract  liability that would exists absence of a contract
Breach of Warranty or Guarantee	Yes - Exclusion S4	Yes - Exclusion S4
Prior Notice Exclusion Insured vs. Insured	Yes – Exclusion H2 Exclusion with 15% ownership threshold for entities. Exclusion O provides a Privacy carve back for employees	Yes – Exclusion H2 Exclusion with 15% ownership threshold for entities. Exclusion O provides a Privacy carve back for employees
Patent Infringement	Yes	Yes
Bodily Injury / Property Damage Exclusion	Absolute Exclusion – Bodily Injury is only excluding mental anguish /emotional distress arising from a physical injury	Absolute Exclusion – Bodily Injury is only excluding mental anguish /emotional distress arising from a physical injury
Covered Perils	<del></del>	T
Media Liability Cyber Extortion	Insuring Agreement D Insuring Agreement F	Insuring Agreement D Insuring Agreement F

Security & Privacy	Beazley Option 1 2011 to 2012	Beazley Option 2 2011 to 2012
	(Cyber Extortion Payment)	(Cyber Extortion Payment)
1 <sup>st</sup> Part Coverage (E- business Interruption and extra expense for recovery of service)	Provided under Option B	Provided under Option B
Invasion of Privacy A)Network Only B) Network and Non-NetWork C)Paper Documents	Both network and non- network coverage	Both network and non- network coverage
Lost records held by a 3 <sup>rd</sup> party on behalf of the insured	Yes	Yes
Loss of Personal as well as 3 <sup>rd</sup> Party Corporate Data	Yes	Yes
Records lost by an employee of the insured	Yes	Yes
Employee records as well as 3 <sup>rd</sup> Party PII	Yes	Yes
Forensic Expenses to determine privacy loss	Yes – subject to sublimits \$100,000	Yes – subject to sublimits \$100,000
Voluntary credit monitoring		
Regulatory Actions	Yes – Insuring Clause C	Yes – Insuring Clause C
Regulatory Fines and Penalties	Yes – Insuring Clause C	Yes – Insuring Clause C
Trademark Infringements	Yes – Under Media	Yes – Under Media
Copyright Infringements	Yes - Under Medi	Yes – Under Medi
Virus / Hacker – Security Liability	Yes – Insuring Clause A 2	Yes – Insuring Clause A 2
Punitive Damages	Yes – where insurable / most favorable venue	Yes – where insurable / most favorable venue
Libel & Slander	Yes – Under Media	Yes – Under Media
Covered Parties		
Directors & Officers	Yes	Yes
Employees	Yes	Yes
Subsidiaries	Yes	Yes
Corporate Entity	Yes	Yes
Independent Contractors	Yes – via Willis Endorsement	Yes – via Willis Endorsement
Definitions		
Definitions Definition of a Claim	Written demand for money or services	Written demand for money or services
Definition of Loss / Expense & Damages	Standard definition including regulatory fines	Standard definition including regulatory fines

Security & Privacy	Beazley Option 1 2011 to 2012	Beazley Option 2 2011 to 2012
	and penalties where insurable	and penalties where insurable
Other Coverage Provisions		
Severability of the application	No	No
Severability of the exclusions	Only the Fraud Exclusion	Only the Fraud Exclusion
Audit Provisions	No	No
Choice of Counsel	No	No
Duty to Defend	Yes	Yes
Freedom to settle claim	If under 50% of the	If under 50% of the
under the retention	retention	retention
Notice of Claim Timing	ASAP with policy or 30 days post policy if discovered in final 30 days of policy period	ASAP with policy or 30 days post policy if discovered in final 30 days of policy period
Notice of Circumstance = Notice of Claim	Yes	Yes
Other Insurance Provision	Excess over any valid and collectible insurance	Excess over any valid and collectible insurance
Defense included within the limit	Yes	Yes
Noncancelable Policy	No	No
Consent to Settle / Hammer Clause	50 /50 Hammer Clause	50 /50 Hammer Clause
Extended Discovery	1 year – 100% 2 years – TBD 3 years - TBD	1 year – 100% 2 years – TBD 3 years - TBD
Bilateral Discovery	Yes	Yes
Coverage Territory	Worldwide	Worldwide

## **Loss Summary**

**Property** 

Carrier	Policy Period	Valuation Date	# Claim s	Paid	Reserved	Total Incurred
				\$	\$	\$
Chubb	7/01/10-11	6/2/2011	1	~	2,000	2,000
				\$	\$	\$
Chubb	7/01/09-10	6/2/2011	0	•	_	
				\$	\$	\$
Chubb	7/01/08-09	6/2/2011	0	-	-	
				\$	\$	\$
Affiliated FM	7/01/07-08	6/1/2010	0	u u	_	-
				\$	\$	\$
Affiliated FM	7/01/06-07	6/1/2010	0		_	-

**General Liability** 

Carrier	Policy Period	Valuation Date	# Claim s	Paid	Reserved	Total Incurred
				\$	\$	\$
United Ed	7/01/10-11	6/2/2011	15	-	-	<u>-</u>
				\$ .	\$	\$
United Ed	7/01/09-10	6/2/2011	20	-	-	_
				\$	\$	\$
United Ed	7/01/08-09	6/2/2011	13	-	_	-
		"		\$	\$	\$
United Ed	7/01/07-08	6/2/2011	8	-	-	
				\$	\$	\$
United Ed	7/01/06-07	6/2/2011	2	20,531	31,000	51,531

**Automobile Liability** 

Carrier	Policy Period	Valuation Date	# Claim s	Paid	Reserved	Total Incurred
				\$	\$	\$
PMA	7/01/10-11	4/30/2011	0	ı		-
				\$	\$	\$
PMA	7/01/09-10	4/30/2011	2	2,141	<u>-</u>	2,141
				\$	\$	\$
PMA	7/01/08-09	4/30/2011	3	3,043	-	3,043
				\$	\$	\$
PMA	7/01/07-08	4/30/2011	1	1,399	-	1,399
-		- '		\$	\$	\$
PMA	7/01/06-07	4/30/2011	1	198	-	198

**Workers** 

Compensation

						r
Carrier	Policy Period	Valuation Date	# Claim s	Paid	Reserved	Total Incurred
				\$	\$	\$
PMA	7/01/10-11	5/1/2011	25	45,626	29,010	74,635
•				\$	\$	\$
PMA	7/01/09-10	5/1/2011	32	150,360	24,833	175,246
· · · · · · · · · · · · · · · · · · ·				\$	\$	\$
PMA	7/01/08-09	5/1/2011	34	167,170		167,170
				\$	\$	\$
PMA	7/01/07-08	5/1/2011	29	389,053	19,524	408,580
				\$	\$	\$
PMA	7/01/06-07	5/1/2011	22	181,064	_	181,064

**Educators Legal** 

Liability

	Policy	Valuation	# Claim			Total
Carrier	Period	Date	S	Paid	Reserved	Incurred
				\$	\$	\$
Chartis	7/01/10-11	4/30/2011	4		-	-
				\$	\$	\$
Chartis	7/01/09-10	4/30/2011	2	-		-
				\$	\$	\$
Chartis	7/01/08-09	4/30/2011	4	-	-	-
				\$	\$	\$
Chartis	7/01/07-08	4/30/2011	5	-	-	-
United				\$	\$	\$
Educators	7/01/06-07	6/2/2011	11	-	-	

## **A.M. Best Rating Company Rating Information**

A.M. Best is the most widely recognized authority on the evaluation and rating of insurance companies based in part upon their financial strength and policyholders' surplus. The Best's rating for the companies we are including in this proposal are:

COMPANY NAME	RATING	FINANCIAL SIZE
ACE	A+	XV
Allied World Assurance Company	Α	XV
CNA	Α	XV
Chartis (Lexington)	Α	XV
Chubb	A++	XV
Crum & Forster	Α	XIII
Hanover	Α	XIV
Hartford	Α	XV
Hiscox	Α	XI
Lackawanna	Α	VIII
Liberty Mutual	A+	XIV
РМА	Α	IX
One Beacon	Α	XII
Safety National Casualty Corporation	Α	X
Sentry	A+	XV
Seabright Insurance Company	Α-	IX
Sparta	Α-	IX
Travelers	A+	XV
United Educators	Α	VIII
Zurich	A+	XV

As professional agents/brokers it has long been our established policy to make every effort to deal only with companies having a Best's Rating of A++, A+, A or A-, which are the four highest ratings available, and a minimum of \$50 million in Policyholders' Surplus. It must be noted that neither Willis of Pennsylvania, Inc. nor any affiliated company guarantees the financial solvency of any insurance carrier. The following list outlines the A.M. Best Company rating scale and associated descriptions.

## **Financial Strength Ratings**

An A.M. Best's Financial Strength Rating is an opinion of an insurer's ability to meet its obligations to policyholders.

#### **A.M BEST RATINGS**

A++, A+	Superior	C++, C+	Marginal
A, A-	Excellent	C, C-	Weak
B++, B+	Very Good	D	Poor
В, В-	Good	E	Under Regulatory Supervision
		F	In Liquidation

#### **Financial Size Categories**

A.M. Best assigns each letter rated insurance company a Financial Size Category. This is designed to provide a convenient indicator of the size of a company in terms of its statutory surplus and related accounts.

## FINANCIAL SIZE CATEGORIES (IN MILLIONS OF US DOLLARS)

Class I	Up to 1	Class IX	250 to 500
Class II	1 to 2	Class X	500 to 750
Class III	2 to 5	Class XI	750 to 1,000
Class IV	5 to 10	Class XII	1,000 to 1,250
Class V	10 to 25	Class XIII	1,250 to 1,500
Class VI	25 to 50	Class XIV	1,500 to 2,000
Class VII	50 to 100	Class XV	Greater than 2,000
Class VIII	100 to 250		